

FINANCE COMMITTEE MEETING October 23, 2019 – 8:30 a.m. AGENDA

This meeting of the Metropolitan Area Planning Agency Finance Committee will be conducted in compliance with the Nebraska Statutes of the Open Meetings Act. The Open Meetings Act is available for reference upon request.

A. FINANCE COMMITTEE INFORMATION

- 1. MAPA Foundation Project Updates
 - a. Blair RWHF
 - b. Valley-Waterloo Rehabilitation Project
- 2. Monthly Financial Statements (August)
 - a. Bank Reconciliations (ANB & WCB) and Statements on Investments
 - b. <u>Receipts and Expenditures</u>
 - c. <u>Schedules of Accounts Receivable & Accounts Payable</u>
 - d. Statement of Financial Position
 - e. <u>Statement of Revenues and Expenditures</u>
- 3. <u>New Projects / Activities</u>
- B. FOR FINANCE COMMITTEE APPROVAL
 - 1. Contract Payments
 - a. Economic Development Research Group PMT # 12 \$18,436.41
 - b. <u>City of Omaha Public Works PMT #1 \$18,906.98</u>
 - c. <u>Sarpy County GIS & Planning PMT # 1 \$20,922.31</u>
 - d. Steven Jensen Consulting PMT # 3 \$130.00
 - e. Wellness Council of the Midlands PMT #6 \$1,036.11
 - 2. Contract Payments with Exceptions
 - a. <u>The New BLK PMT # 4 \$6,500.00</u>
 - b. <u>Vireo PMT # 5 not to exceed \$9,500.00</u>
 - 3. Officials Fund Year End Replenishment

a. Replenishment of Officials Fund to \$15,000.00

C. RECOMMENDATIONS TO THE BOARD

1. <u>New Contracts/Task Orders</u>

- a. Toole Design Group, LLC City of Council Bluffs 1st Avenue Transit Alternatives Analysis- \$199,987.38
- b. NIROC Aerial Photography project
 - i. Douglas County
 - ii. City of Omaha
 - iii. Sarpy County
- 2. <u>Travel: NARC Washington DC February 9 -12, 2020</u>
 - a. <u>4 MAPA Board Members \$9,271.40</u>
 - b. <u>3 MAPA Staff Members- \$6,953.55</u>
- D. DISCUSSION
 - 1. 2020 Calendar Dates
 - 2. <u>TIP Fee Update</u>

E. <u>ADJOURNMENT</u>

Executive Session: We reserve the right to enter into an executive session in order to protect the public interest with respect to discussion regarding litigation and personnel.

Meeting Quorum: The presence of two members of the Finance Committee shall constitute a quorum. (Operating By-Laws of the Omaha-Council Bluffs Metropolitan Area Planning Agency Finance Committee, Section IX)

Blair RWHF 7/1/18 through:

9/30/2019

Revenues

Source	Date	Projected	Received
MAPA Foundation	9/10/2018	\$ 100,000.00	\$ 100,000.00
City of Blair	9/12/2018	\$ 250,000.00	\$ 250,000.00
Gateway Development Corporation	9/20/2018	\$ 10,000.00	\$ 10,000.00
Washington County Bank	9/25/2018	\$ 8,000.00	\$ 8,000.00
Nebraska Department of Economic Development	10/16/2018	\$ 351,450.00	\$ 351,450.00
Nebraska Investment Finance Authority	11/9/2018	\$ 250,000.00	\$ 250,000.00
Accrued Interest as of:	9/30/2019	\$ 10,560.00	\$ 6,706.98
Fees as of:	9/30/2019	\$ 5,000.00	\$-
	Totals	\$ 985,010.00	\$ 976,156.98

Expenditures

Vendor	Date	Projected	Obligated	Unobligated	Expended
Legal/Administrative	-				
+Drew Law Firm P.C.	3/11/2019	\$ 1,150.00			\$ 1,150.00
+Administration		\$ 12,704.17		\$ 12,709.17	
Bank Fees		\$ 7,500.00	\$ 7,500.00		\$-
Loans		\$ 960,000.00	\$ 598,547.12		
+Draw # 1	2/28/2019				\$ 7,440.86
+Draw # 2	5/7/2018				\$ 117,184.09
+Draw # 3	7/8/2019				\$ 236,827.93

NIFA Inflationary Reservation

 \$
 3,645.83
 \$
 3,645.83

 Totals
 \$
 985,000.00
 \$
 609,692.95
 \$
 12,709.17
 \$
 362,602.88

 \$
 5.00
 Bank Balance
 \$
 613,549.10
 ICS Balance

Valley-Waterloo Rehabilitation Project

													9/30/2019
L	INVOICE		F	AYMENT		BUDGET							
Categorey	Invoices #	Date	Number	Amount	Date	Admin	istration	Lead	Inspection	Housing Management	HTF Housing habilitation (87%)	al Housing abilitation (13%)	Total
Budget				1		\$ 2	25,000.00	\$	15,000.00	\$ 25,000.00	\$ 250,000.00	\$ 37,500.00	\$ 352,500.00
												•	
Draw Number													
	Valley												
#1	MAPA Admin-01	1/25/2019	MAPA-VAL-01	\$500.00	1/25/2019					\$500.00			\$500.00
#1	MAPA Lead-01	2/5/2019	MAPA-VAL-01	\$1,000.00	2/5/2019				\$1,000.00				\$1,000.00
#2	MAPA Admin-04	6/6/2019	MAPA-VAL-01	\$586.40	6/6/2019					\$586.40			\$586.40
#2	J013638	6/6/2019	MAPA-VAL-01	. ,	6/6/2019						\$6,377.00	\$953.00	\$7,330.00
#3	MAPA Lead-03	7/11/2019	MAPA-VAL-02	. ,	7/11/2019				\$1,000.00				\$1,000.00
#3	MAPA Admin-05	7/11/2019	MAPA-VAL-02	•	7/11/2019					\$500.00			\$500.00
#3	MAPA Lead-03	7/11/2019	MAPA-VAL-03	. ,	7/11/2019				\$1,000.00				\$1,000.00
#3	MAPA Admin-05	7/11/2019	MAPA-VAL-03	\$ 500.00	7/11/2019					\$500.00			\$500.00
	Waterloo												
#1	MAPA Admin-02	4/4/2019	MAPA-WAT-01	\$175.00	4/4/2019					\$175.00			\$175.00
#2	MAPA Admin-03	5/30/2019	MAPA-WAT-01	\$325.00	5/30/2019					\$325.00			\$325.00
#2	MAPA Admin-03	5/30/2019	MAPA-WAT-02	\$175.00	5/30/2019					\$175.00			\$175.00
#2	MAPA Admin-03	5/30/2019	MAPA-WAT-03	\$175.00	5/30/2019					\$175.00			\$175.00
#2	MAPA Lead-02	5/30/2019	MAPA-WAT-01	\$1,000.00	5/30/2019				\$1,000.00				\$1,000.00
#3	MAPA Admin-05	7/11/2019	MAPA-WAT-02	\$325.00	7/11/2019					\$325.00			\$325.00
#3	MAPA Lead-03	7/11/2019	MAPA-WAT-03	\$1,000.00	7/11/2019				\$1,000.00				\$1,000.00
#3	MAPA Admin-05	7/11/2019	MAPA-WAT-03	\$325.00	7/11/2019					\$325.00			\$325.00
#3	MAPA Lead-03	7/11/2019	MAPA-WAT-04	\$1,000.00	7/11/2019				\$1,000.00				\$1,000.00
#3	MAPA Admin-05	7/11/2019	MAPA-WAT-04	\$500.00	7/11/2019					\$500.00			\$500.00
	N/A (dated 8/30/2019	8/30/2019	MAPA-WAT-03	\$133.26	9/23/2019						\$116.26	\$17.00	\$133.26
	Administration												
#1	#1603	1/31/2019	-	\$6,673.00	1/31/2019		\$6,673.00						\$6,673.00
#1	#2630	2/28/2019	-	\$1,273.24	2/28/2019		\$1,273.24						\$1,273.24
#2	#1687	6/19/2019	-	\$1,032.18	6/19/2019		\$1,032.18						\$1,032.18
#3	#1709	7/12/2019	-	\$1,896.29	7/12/2019		\$1,896.29						\$1,896.29

Total Draws	\$10	0,874.71	\$6,000.00) \$	4,086.40	\$6,493.26	\$970.00	\$28,424.37
Balance	\$ 14	,125.29 \$	9,000.00	\$ 20),913.60 \$	243,506.74	\$ 36,530.00	\$ 324,075.63

Metropolitan Area Planning Agency - Foundation Bank Reconciliation Statement August 2019

WASHINGTON COUNTY BANK - SAVINGS	
Cash in bank August 31, 2019	<u>\$613,080,33</u>
General Ledger Balance, July 31, 2018	\$612,585.89
Transfer to WCB Checking	\$0.00
WCB Savings Interest Earned	\$494.44
General Ledger Balances, August 31, 2019	<u>\$613,080.33</u>

WASHINGTON COUNTY BANK - CHECKING

Balance per bank August 31, 2019	\$5.00
Deposit Payment	\$0.00 \$0.00
Cash in bank August 31, 2019	<u>\$5.00</u>

Metropolitan Area Planning Agency Bank Reconciliation Statement August 2019

AMERICAN NATIONAL BANK

Balance per ban	k, August 31, 2019			\$616,839.80
Less:	Checks Outstanding (8/31/19)		\$5,515.48	
			40,010.10	<u>(\$5,515.48)</u>
Cash in bank Aug	JUST 31, 2019			<u>\$611.324.32</u>
	Balance, July 31, 2019			\$509,750.53
Cash Receipts				\$344,629.10
Less:	Checks (8/2019)		\$57,574.89	
	Postalia		\$100.00	
	Bank Charges		\$36.89	
	Nebraska Sales tax		\$0.00	
	Capital Business Systems		\$1,096.81	
	Transfer to NPAIT-Capitol Reserve		\$1,200.00	
	Payroll Expenses		\$181,427.53	
	ACH Payroli (8/2019)	\$112,035.71		
	ACH Federal Payroll Taxes	\$23,462.33		
	Nationwide Payroll Contribution	\$22,860.93		
	Blue Cross Blue Shield of NE Health Ins.	\$18,471.36		
	Nebraska State withholding Tax	\$3,816.52		
	Quarterly SUTA	\$70.32		
	Pay Flex (8/2019)	\$710.36		
	ACH VISA card (8/2019)		\$1,619.19	
	Auto - Gas/Maintenance	\$24.06		
	Council of Officials Quarterly Meeting	\$16.08		
	Due from Employee	\$3.63		
	Forums	\$123.56		
	Membership - Reference Materials	\$252.00		
	Miscellaneous Expenses	\$119.80		
	Public Relations - Website Software/Fees	\$134.00		
	Supplies	\$606.42		
	Checks	\$356.10		
	Other	\$250.32		
	Travel & Conferences	\$339.64		
				\$243,055.31
General Ledger	Balances, August 31, 2019			\$611.324.32
	-			
Less assigned de	posits			\$ (100,730.07)
Available Cash B	Balance			\$510.594.25

STATEMENT ON INVESTMENT **Treasury Bills** August 2019

American Wealth Partners

Mor	ney Market	\$	291.57	\$	291.57	0.170%
CD	5/1/2020	\$	49,986.50	\$	50,000.00	1,750%
CD	9/28/2020	\$	107,253.98	\$	106,000.00	2.850%
CD	12/28/2021	\$	103,170.00	\$	100,000_00	3.200%
CD	9/27/2022	\$	65,863.85	\$	65,000.00	2.300%
CD	9/28/2022	\$	47,595.00		\$50,000.00	0_000%
Accr	ued interest	\$	2,284.80			
Total A	ccount Value	\$	376,445.70	-		
		-		-		

Original In	vestme	nts
Closing Costs	\$	355,000.00
General Undesignated	\$	100,000.00
	\$	455,000.00
Aggregate Earnings	\$	36,634.58
Total	\$	491,634.58

NPAIT INVESTMENTS

CD

9/28/2022 \$ 115,188.88 \$

491,634.58

\$115,175.00 2.200%

мара	General	Capitol	Sarpy Co. Revolving	Special Projects	TOTAL
	MAPA	MAPA	Loan Fund	MAPA	МАРА
Acct #	001	002	005	008	
Beginning Balance	793,368.86	83,617.41	47,801.14	22,534.64	947,322.05
Sponsor Fees	266.46			~	266.46
Interest	1,217.18	132.30	74.80	35.26	1,459.54
Transfer (to)/from General checking	(115,175.00)	1,200.00			1,200.00
Transfer to/from another NPAIT account					
Ending Balance	679,677.50	84,949,71	47,875.94	22,569.90	835,073.05
Less Reserve for other projects					
Available for the Agency	679,677.50				

MAPA Foundation	Foundation	NDO	TOTAL
MARA Foundation	мама		MAPA Foundation
Acct #	003	006	
Beginning Balance	33,968.25	58,414.55	92,382.80
Sponsor Fees			
Interest	53.15	92.89	146.04
Transfer from Foundation checking		1,687-00	1,687.00
Transfers			
Ending Balance	34,021.40	60,194.44	94,215.84

Metropolitan Area Planning Agency Cash Receipts Report August 2019

		Receipt	Deposit	
Туре	Payer	Number	Number	Amount
Check	Pottawattamie County, Iowa	1524	773	\$2,500.00
Check	Felsburg, Holt & Ullevig	1525	773	\$2,000.00
Check	Douglas County	1526	773	\$52,899.00
Check	Metro Transit	1527	773	\$3,788.22
Check	Council Bluffs Housing Trust	1528	774	\$4,366.50
Check	Omaha Public Power District	1531	775	\$500.00
Received EFT	IOWA DEPARTMENT OF TRANSPORTATION	1533	776	\$21,945.00
Received EFT	IOWA DEPARTMENT OF TRANSPORTATION	1532	776	\$22,522.00
Received EFT	NDOT	1534	777	\$2,412.17
Received EFT	NDOT- CMAQ	1535	777	\$17 <i>,</i> 878.66
Check	Papio-Missouri River Natural Resources District	1536	778	\$25,000.00
Check	IOWA COG	1538	778	\$4,205.52
Check	JEO Consullting Group, Inc.	1539	778	\$500.00
Check	Peter Kiewit Foundation	1540	778	\$57,000.00
Check	Cass County	1541	778	\$5,870.00
Check	Metro Transit	1542	779	\$2,565.87
Check	Nebraska Ethanol Industry Coalition	1543	779	\$3,500.00
Check	American National Bank	1544	779	\$115,176.16
			12	\$344,629.10

Account Description	Amount
Aerial Photo Revenue	\$25,000.00
Transfer from American Wealth Investments (NPAIT CD)	\$115,176.16
Contracts	\$13,220.59
Council of Officials Annual Meeting	\$3,000.00
Federal Revenue	\$64,757.83
Local Revenue	\$58,769.00
Match Contributions	\$3,500.00
Miscellaneous	\$57,000.00
State Revenue	\$4,205.52
	\$344,629.10

Metropolitan Area Planning Agency Cash Disbursements

August 2019

Check #	Date	Payee	Amount
17189	8/8/2019	BenefitPlansInc.	\$718.75
17190	8/8/2019	City of Omaha Cashier	\$364.76
17191	8/8/2019	The Daily Record	\$42.40
17192	8/8/2019	DAS State Accounting - Central Finance	\$46.55
17193	8/8/2019	Davis Insurance Agency, Inc.	\$4,502.00
17194	8/8/2019	Douglas County GIS	\$15,731.00
17195	8/8/2019	Fidelity Security Life Insurance Co. (eye med)	\$102.95
17196	8/8/2019	Francotyp-Postalia, Inc.	\$84.00
17197	8/8/2019	Kissel, Kohout, E&S Associates LLC	\$833.33
17198	8/8/2019	Melinda Brewer	\$3,500.00
17199	8/8/2019	Metro	\$7,349.00
17200	8/8/2019	Payless Office Products, Inc.	\$244.04
17201	8/8/2019	United Way	\$80.00
17202	8/8/2019	Vireo	\$13,287.94
17203	8/21/2019	AFLAC	\$462.96
17204	8/21/2019	CenturyLink	\$53.44
17205	8/21/2019	The Daily Record	\$46.00
17206	8/21/2019	Douglas County Treasurer	\$755.07
17207	8/21/2019	Firespring	\$66.94
17208	8/21/2019	Francotyp-Postalia, Inc.	\$24.00
17209	8/21/2019	Nebraska Department of Economic Development	\$130.00
17210	8/21/2019	One Source The Background Check Co	\$52.00
17211	8/21/2019	Payless Office Products, Inc.	\$14.78
17212		Pottawattamie County GIS	\$4,965.93
17213	8/21/2019	Ryan Ossell	\$37.05
17214	8/21/2019	Treasurer, Iowa State University	\$4,000.00
17215	8/21/2019	United Way	\$80.00
			\$57,574.89

Metropolitan Area Planning Agency Cash Disbursements

August 2019

Check Disbursement Detail	
---------------------------	--

Advertising	\$88.40
Auto - Gas/Maintenance	453.12
Copier Paper & Supplies	339.00
Data Processing	1,375.00
Employee Benefits/Withholding	725.91
Equipment Maintenance	108.00
GIS Software	4,000.00
Miscellaneous Expenses	52.00
Office Rent	5,974.00
Prepaid Insurance	4,502.00
Printing	66.94
Professional Services	1,552.08
Supplies	258.82
Telephone	99.99
Travel & Conferences	130.00
MAPA Activities	\$19,725.26
Contracts	16,787.94
Pass Through Contracts - STP	21,061.69
Contracts	\$37,849.63

Total Disbursements

\$57,574.89

Metropolitan Area Planning Agency Payroll Register August 2019

Pay Types/Benefils	Hours	Amoun
AL Pay	0.00	\$1,065,14
-Cycle	0.00	\$99.96
R H.I.	0.00	\$8,849.70
R H.I. CH	0.00	\$2,765.52
R H.I. FA	0.00	\$8,318.64
R H.I. SP	0.00	\$3,230.16
xcess Sick	0.00	\$3,772.16
GC Earnings	0.00	\$10.77
lourly	492.00	\$9,386,29
lourly - Reg	1,440.00	\$32,776.80
ife & Dis	0.00	\$689.49
ialary	0.00	\$116,358.5
/ehicle	71.00	\$106.50
	Gross Pay	\$163,576.13
	Gross Benefits	\$23,853.5
	Gross Pay/Benefits	\$187,429.6
Deductions/Employee Taxes	Adj. Gross	Amou
157-\$	N/A	\$5,132.70
457-%	N/A	\$1,973.8
157-Roth \$	N/A	\$150.0
157-Roth%	N/A	\$937,2
AFLAC	N/A	\$285.8
AT AFLAC	N/A	\$177.1
3-Cycle Ded.	N/A	\$99.9
Dental Ins	N/A	\$1,179.8
Flex Plan 19	N/A	\$2,267.5
Gift Cards	N/A	\$10.0
Health Ins	N/A	\$2,411.5
Pension Loan	N/A	\$499.9
Pension Plan	N/A	\$5,965.1
United Way	N/A	\$240.0
Vehicle Use	N/A	\$106.5
VISION	N/A	\$152.4
200	N/A	\$90.0
Federal	140.314.49	\$11,987.0
	157.070.00	\$2,280.5
	157,278.92	φ <i>L</i> / <i>L</i> 0010
Medicare	157,278.92	
Medicare Soc Security State - NE		\$9,751.3 \$5,841.8

Deductions/Employee Taxes:	\$51,
	+ / -

Employer Expenses	Adj. Gross	Amount
ER Pension	N/A	\$8,202.08
Medicare	157,278.92	\$2,280.58
Soc Security	157,278.92	\$9,751.35
SUTA	4,406.50	\$15.42
	Additional Employer Expenses:	\$20,249.43

GRAND TOTAL NET PAY: \$112,035.71

GRAND TOTAL EXPENSE: \$207,679.07

Metropolitan Area Planning Agency Aged Accounts Receivable Report August 31, 2019

Aging Balance For	Client ID	Last Paid	current	31-60	61-90	over 90	Balance
Blair Housing Authority		10/2/2015					
Blair Housing Authority		10/2/2015	\$0.00	\$0.00	\$1,624.00	\$0.00	\$1,624.00
Totals for Blair Housing Authority:			\$0.00	\$0.00	\$1,624.00	\$0.00	\$1,624.00
City of Council Bluffs		9/27/2019					
City of Council Bluffs		9/27/2019	\$40,000.00	\$0.00	\$0.00	\$32,254,00	\$72,254.00
Totals for City of Council Bluffs:			\$40,000.00	\$0.00	\$0.00	\$32,254.00	\$72,254.00
City of Hancock		12/28/2018					
City of Hancock		12/28/2018	\$0.00	\$0.00	\$6,116.98	\$0.02	\$6,117_00
Totals for City of Hancock:			\$0.00	\$0.00	\$6,116.98	\$0.02	\$6,117.00
City of Omaha		6/14/2019					
City of Omaha		6/14/2019	\$0.00	\$0.00	\$27,080.64	\$0.00	\$27,080.64
Totals for City of Omaha:			\$0.00	\$0.00	\$27,080,64	\$0.00	\$27,080.64
City of Valley NE		9/13/2019					
City of Valley NE		9/13/2019	\$0.00	\$0,00	\$953,00	\$0.00	\$953_00
Totals for City of Valley NE:			\$0.00	\$0.00	\$953.00	\$0.00	\$953.00
Douglas County		10/4/2019					
Douglas County		10/4/2019	\$0.00	\$0.00	\$1,469.95	\$0.00	\$1,469.95
Totals for Douglas County:			\$0_00	\$0.00	\$1,469.95	\$0.00	\$1,469.95
FEDERAL TRANSIT ADMINISTRATION		9/6/2019					
FEDERAL TRANSIT ADMINISTRATION		9/6/2019	\$0.00	\$12,763.00	\$273,695.58	\$0,00	\$286,458.58
Totals for FEDERAL TRANSIT ADMINISTRAT	ic		\$0.00	\$12,763,00	\$273,695.58	\$0.00	\$286,458.58
IOWA COG		8/23/2019					
IOWA COG		8/23/2019	\$16,176.00	\$0.00	\$3,294.48	\$0.00	\$19,470.48
Totals for IOWA COG:			\$16,176.00	\$0.00	\$3,294.48	\$0.00	\$19,470.48
MAPA Foundation		5/10/2019					
MAPA Foundation		5/10/2019	\$0.00	\$0.00	\$0.00	\$5.00	\$5.00
Totals for MAPA Foundation:			\$0.00	\$0.00	\$0.00	\$5.00	\$5.00

Metropolitan Area Planning Agency Aged Accounts Receivable Report

Aging Balance For	Client ID	Last Paid	current	31-60	61-90	over 90	Balance
Metropolitan Community College		10/4/2019				2	
Metropolitan Community College		10/4/2019	\$0.00	\$0.00	\$310.00	\$0.00	\$310.00
Totals for Metropolitan Community Colle	e:		\$0.00	\$0.00	\$310.00	\$0.00	\$310.00
Mid American Regional Council (MARC)							
Mid American Regional Council (MARC)			\$215.76	\$0.00	\$0.00	\$0.00	\$215.76
Totals for Mid American Regional Counc	il (MA		\$215.76	\$0.00	\$0.00	\$0.00	\$215.76
Mills County		7/19/2019					
Mills County		7/19/2019	\$0.00	\$0.00	\$9,348.53	\$0.01	\$9,348,54
Totals for Mills County:			\$0.00	\$0,00	\$9,348.53	\$0.01	\$9,348.54
NDOT- CMAQ		9/4/2019					
NDOT- CMAQ		9/4/2019	\$0.00	\$0.00	\$38,387.56	\$0.00	\$38.387.56
Totals for NDOT- CMAQ:			\$0.00	\$0.00	\$38,387,56	\$0.00	\$38,387.56
NDOT		10/8/2019					
NDOT		10/8/2019	\$0.00	\$0.00	\$297,269.52	\$0.00	\$297,269,52
Totals for NDOT:			\$0.00	\$0,00	\$297,269.52	\$0.00	\$297,269.52
Nebraska Department of Economic Deve	elopement	9/6/2019					
Nebraska Department of Economic Develop	oemer	9/6/2019	\$0.00	\$0.00	\$2,729.93	\$0.00	\$2,729,93
Totals for Nebraska Department of Econ	omic		\$0.00	\$0.00	\$2,729.93	\$0.00	\$2,729.93
Nebraska Enviromental Trust		9/16/2019					
Nebraska Enviromental Trust		9/16/2019	\$0.00	\$0.00	\$12,529.70	\$0.00	\$12,529.70
Totals for Nebraska Enviromental Trust:			\$0.00	\$0.00	\$12,529.70	\$0.00	\$12,529.70
NPAIT		9/13/2019					
NPAIT		9/13/2019	\$409.80	\$0.00	\$0.00	\$0.00	\$409.80
Totals for NPAIT:			\$409.80	\$0.00	\$0.00	\$0.00	\$4()9.8()
Pottawattamie County, Iowa		10/4/2019					
Pottawattamie County, Iowa		10/4/2019	\$0.00	\$0.00	\$7,740.38	\$0.00	\$7,740.38
Totals for Pottawattamie County, Iowa:			\$0.00	\$0.00	\$7,740.38	\$0.00	\$7,740.38

Metropolitan Area Planning Agency Aged Accounts Receivable Report

Client ID	Last Paid	current	31-60	61-90	over 90	Balance
	9/13/2019					
	9/13/2019	\$0.00	\$0.00	\$126.00	\$0.00	\$126.00
		\$0.00	\$0.00	\$126.00	\$0.00	\$126.00
•)	One of Tatala	¢50 004 50	\$40 760 M	\$692 676 25	\$32 250 03	\$784,499.84
	Client ID	9/13/2019	9/13/2019 9/13/2019 \$0.00 \$0.00	9/13/2019 9/13/2019 \$0.00 \$0.00 \$0.00	State State <th< td=""><td>State State <th< td=""></th<></td></th<>	State State <th< td=""></th<>

Metropolitan Area Planning Agency Aged Accounts Payable Report

Vendor Name	Trans. No.	Description	current	31-60	61-90	over 90	Credits	Net Due
		- Totals for Emspace + Lovgren:	\$70,508.17	\$60,383.50	\$0.00	\$0,00	\$0.00	\$130,891.67
Firespring						6 0.00	#0.00	£(5.00
Firespring	348322	_	\$65.88	\$0.00	\$0.00	\$0.00	\$0.00	\$65.88
		Totals for Firespring:	\$65.88	\$0.00	\$0.00	\$0.00	\$0.00	\$65.88
Florence Home for the Aged								
Florence Home for the Aged	6.30.19	_	\$0.00	\$0.00	\$12,259.40	\$0.00	\$0.00	\$12,259.40
		Totals for Florence Home for the Aged:	\$0.00	\$0.00	\$12,259.40	\$0.00	\$0.00	\$12,259.40
Griff's Delivery Service								
Griff's Delivery Service	16182		\$15.00	\$0.00	\$0.00	\$0,00	\$0.00	\$15.00
			\$15.00	\$0.00	\$0.00	\$0.00	\$0.00	\$15.00
HDR Engineering Inc.								
HDR Engineering Inc.	1200195127		\$0.00	\$0.00	\$13,610.73	\$0.00	\$0.00	\$13,610,73
HDR Engineering Inc.	1200207198		\$0.00	\$0.00	\$382.87	\$0.00	\$0,00	\$382,87
		Totals for HDR Engineering Inc.:	\$0.00	\$0.00	\$13,993.60	\$0.00	\$0.00	\$13,993.60
Iowa Association of Regional Councils								
Iowa Association of Regional Councils	661		\$3,900.00	\$0.00	\$0.00	\$0,00	\$0.00	\$3,900.00
		Totals for lowa Association of Regional Councils:	\$3,900.00	\$0.00	\$0.00	\$0.00	\$0.00	\$3,900.00
Megan Walker					.	\$0.00	00 00	£02.40
Megan Walker	8.21.19	_	\$93.40	\$0.00	\$0.00	\$0.00	\$0.00	\$93.40
		Totals for Megan Walker:	\$93.40	\$0.00	\$0.00	\$0.00	\$0.00	\$93.40
Metro			60.00	£0.00	ድር ስር	\$2,412.17	\$0.00	\$2,412.17
Metro	35274		\$0.00	\$0,00 \$0,00	\$0.00 \$17,992.21	\$2,412.17	\$0.00 \$0.00	\$17,992.21
Metro	35565	-	\$0.00					\$20,404.38
		Totals for Metro:	\$0.00	\$0.00	\$17,992.21	\$2,412,17	\$0.00	\$20,404.38
Nebraska Department of Transportation					0 0 00	FO 00	£0.00	\$926.65
Nebraska Department of Transportation	641875	_	\$926.65	\$0.00	\$0.00	\$0.00	\$0.00	
		Totals for Nebraska Department of Transportation:	\$926.65	\$0.00	\$0.00	\$0.00	\$0.00	\$926.65
The New BLK					#0 40 7 50	EO OO	¢0.00	\$2,437.50
The New BLK	1066	_	\$0.00	\$0,00	\$2,437.50	\$0.00	\$0.00	
		Totals for The New BLK:	\$0.00	\$0.00	\$2.437.50	\$0.00	\$0.00	\$2,437.50
One Source The Background Check Co				00.00	0 0.00	ድል ልድ	£0.00	\$31.00
One Source The Background Check Co	3016-2019083		\$31.00	\$0.00	\$0.00	\$0.00	\$0.00	\$31.00

Metropolitan Area Planning Agency Aged Accounts Payable Report August 31, 2019

Vendor Name	Trans. No.	Description	current	31-60	61-90	over 90	Credits	Net Due
Blackbaud								
Blackbaud	91738280		\$12,176.00	\$0,00	\$0.00	\$0.00	\$0.00	\$12,176.00
		- Totals for Blackbaud:	\$12,176.00	\$0,00	\$0.00	\$0.00	\$0.00	\$12,176.00
City of Council Bluffs								
City of Council Bluffs	6.30.19		\$0,00	\$0.00	\$12,863.00	\$0_00	\$0.00	\$12,863.00
City of Council Bluffs	7.31.19		\$0.00	\$12,763.00	\$0.00	\$0.00	\$0.00	\$12,763.00
City of Council Bluffs	5,31.19		\$0.00	\$0.00	\$0.00	\$26,235.00	\$0.00	\$26,235.00
		Totals for City of Council Bluffs:	\$0.00	\$12,763.00	\$12,863.00	\$26,235.00	\$0.00	\$51,861.00
City of Omaha Cashier								
City of Omaha Cashier	156965	13th St. #2	\$0.00	\$0.00	\$1,306.46	\$0.00	\$0.00	\$1,306.46
City of Omaha Cashier	169593		\$0.00	\$0.00	\$17,567.54	\$0.00	\$0.00	\$17,567.54
		- Totals for City of Omaha Cashier:	\$0.00	\$0.00	\$18,874,00	\$0.00	\$0.00	\$18,874.00
Civic Center Parking			¢2.50	00.00	£0.00	\$0.00	\$0.00	\$3.50
Civic Center Parking	8.6.19	h=	\$3.50	\$0.00	\$0.00			
		Totals for Civic Center Parking:	\$3.50	\$0.00	\$0.00	\$0,00	\$0.00	\$3.50
The Daily Nonpareil			\$0.00	\$0.00	\$0.00	\$0.00	(\$76.60)	(\$76.60)
The Daily Nonpareil	6.30.19	Duplicate Payment)	\$0.00	\$0.00	(\$76.60)	(\$76.60)
		Totals for The Daily Nonpareil:	\$0.00	\$0.00	30.00	00,00	(\$70.00)	(\$70.00)
The Daily Record			¢22.10	\$0.00	\$0.00	\$0.00	\$0.00	\$22.10
The Daily Record	122572		\$22.10 \$21.50	\$0.00 \$0.00	\$0.00	\$0.00	\$0.00	\$21.50
The Daily Record	122699		\$21.50 \$14.90	\$0.00 \$0.00	\$0.00	\$0.00	\$0.00	\$14.90
The Daily Record	122494	7-				\$0.00	\$0.00	\$58.50
		Totals for The Daily Record:	\$58.50	\$0.00	\$0.00	30.00	\$0.00	\$30.50
DAS State Accounting - Central Finance			¢77 ((\$0.00	\$0.00	\$0.00	\$0.00	\$73.66
DAS State Accounting - Central Finance	1181356	-	\$73.66					\$73.66
		Totals for DAS State Accounting - Central Finance:	\$73.66	\$0.00	\$0.00	\$0.00	\$0.00	\$75.00
Economic Development Research Group	o, Inc		¢0.00	\$0.00	\$2,755.79	\$0.00	\$0.00	\$2,755.79
Economic Development Research Group, Inc	769-11		\$0.00	\$0.00	\$2,735.79	\$0.00 \$0.00	\$0.00	\$3,562.24
Economic Development Research Group, Inc	769-11	-	\$0.00					
	Tota	als for Economic Development Research Group, Inc:	\$0.00	\$3,562.24	\$2,755.79	\$0.00	\$0.00	\$6,318.03
Emspace + Lovgren			\$0.00	\$60,383.50	\$0.00	\$0.00	\$0.00	\$60,383.50
Emspace + Lovgren	852		\$0.00 \$70,508.17	\$0,383.30	\$0.00	\$0.00	\$0.00	\$70,508:17
Emspace + Lovgren	B879		p/0,500.17	90.00	40.00	40-00	40100	

Metropolitan Area Planning Agency Aged Accounts Payable Report

August 31, 2019

Vendor Name	Trans. No.	Description	current	31-60	61-90	over 90	Credits	Net Due
		Totals for One Source The Background Check Co:	\$31.00	\$0.00	\$0.00	\$0.00	\$0.00	\$31.00
Owen Stuckey	8.22.19	Drone Replacement	\$274.99	\$0.00	\$0.00	\$0.00	\$0.00	\$274.99
Owen Stuckey	8.22.19	Totals for Owen Stuckey:	\$274.99	\$0.00	\$0.00	\$0.00	\$0.00	\$274.99
Payless Office Products, Inc.					* 0.40	\$ 0.00	60 00	¢74.94
Payless Office Products, Inc.	3101056-0		\$64.84	\$0.00	\$0.00	\$0.00	\$0.00	\$64.84
Payless Office Products, Inc.	3098869-0	a.	\$43.71	\$0.00	\$0.00	\$0.00	\$0.00	\$43.71
		Totals for Payless Office Products, Inc.:	\$108.55	\$0.00	\$0.00	\$0.00	\$0.00	\$108.55
Sarpy County Planning	2010 4		\$0.00	\$0.00	\$2,255.46	\$0.00	\$0.00	\$2,255.46
Sarpy County Planning	2019-4	Totals for Sarpy County Planning:	\$0.00	\$0.00	\$2,255.46	\$0.00	\$0.00	\$2,255.46
Standard Printing Company								
Standard Printing Company	101209		\$349.00	\$0.00	\$0.00	\$0.00	\$0.00	\$349,00
			\$349.00	\$0.00	\$0.00	\$0,00	\$0.00	\$349.00
United Way			\$80.00	\$0.00	\$0.00	\$0.00	\$0.00	\$80.00
United Way	8.24.19					\$0.00	\$0.00	\$80.00
		Totals for United Way:	\$80.00	\$0.00	\$0_00	\$0.00	$\varphi(t), t)(t)$	000.00
Verizon Verizon	9836340325		\$87.67	\$0,00	\$0.00	\$0.00	\$0.00	\$87.67
Venzon	,0500.00-1	_ Totals for Verizon:	\$87.67	\$0.00	\$0.00	\$0.00	\$0.00	\$87.67
WellCom				2 0.00	61 220 40	\$0.00	\$0.00	\$1,330.40
WellCom	4221	#4	\$0.00	\$0.00	\$1,330.40		\$0.00	\$1,212.01
WellCom	4239	_	\$1,212.01	\$0.00	\$0.00	\$0.00		
		Totals for WellCom:	\$1,212.01	\$0.00	\$1,330.40	\$0.00	\$0.00	\$2,542.41
		GRAND TOTALS:	\$89,963.98	\$76,708.74	\$84,761.36	\$28,647.17	(\$76.60)	\$280,004.65

A total of 37 transaction(s) listed

Metropolitan Area Planning Agency Statement of Financial Position

August 31, 2019

Actual

=

Assets

Petty Cash	\$195,23
Cash - American National Bank	\$611,324.32
Treasury Bills	\$376,445.70
NPAIT Investments General	\$679,677.50
NPAIT Investments Special Projects	\$22,569.90
NPAIT Investments Capitol Reserve	\$84,949.7I
NPAIT CD Investiments	\$115,188.88
Accounts Receivable	\$784,499.84
Due To/Due From Funds	\$18,016.38
Due from Employee	\$3.62
Employee Elected Deduction	\$90.00
Prepaid Expenses	\$22,350.12
Prepaid Insurance	\$14,598,97
Due To/Due From Funds	(\$8,838.18)
NPAIT Investments Sarpy Co. Revolving Loan	\$47,875.94
Furniture, Fixtures & Equipment	\$169,006.60
Vehicles	\$51,215.35
Less: Accumulated Depreciation	\$131,837.31
Cash - ANB Foundation	\$35,688.38
Cash - Washington County Bank - MAPA Foundation	\$5.00
Cash-Washington County- Savings - MAPA Foundaiton	\$613,080.33
NPAIT Investments Foundation	\$34,021.40
NPAIT Investments FD NDO	\$60,194.44
Due To/Due From Funds	(\$9,183.20)
Note Receivable - Sterling Ambitions, LLC	\$8,330.00
Note Receivable KB Quality Meats	\$8,312.00
Note Receivable NDED Housing	\$130,123.03
Note Receivable NIFA Housing	\$93,977.74
Note Receivable MAPA Housing	\$36,145.29
Note Receivable Blair Housing	\$93,977.74
Note Receivable Local Housing	\$7,229.08
Accounts Receivable	\$161,518.87
	\$4,130,752.67
	Cash - American National BankTreasury BillsNPAIT Investments GeneralNPAIT Investments Special ProjectsNPAIT Investments Capitol ReserveNPAIT CD InvestimentsAccounts ReceivableDue To/Due From FundsDue from EmployeeEmployee Elected DeductionPrepaid InsuranceDue To/Due From FundsNPAIT Investments Sarpy Co. Revolving LoanFurniture, Fixtures & EquipmentVehiclesLess: Accumulated DepreciationCash - ANB FoundationCash - Washington County Bank - MAPA FoundationNPAIT Investments FD NDODue To/Due From FundsNPAIT Investments FD NDODue To/Due From FundsNPAIT Investments FD NDODue To/Due From FundsNote Receivable KB Quality MeatsNote Receivable KB Quality MeatsNote Receivable NDED HousingNote Receivable MAPA HousingNote Receivable Blair HousingNote Receivable Blair HousingNote Receivable Local Housing

Liabilities and Fund Balance

Liabilities

10-2000	Accounts Payable	\$279,913.48
10-2015	Credit Card Payable	\$3,205.80
10-2105	Nebraska Withholding	\$5,841.81
10-2115	AFLAC W/H Payable	(\$154.32)
10-2125	Dental Insurance W/H Payable	(\$129.00)

Metropolitan Area Planning Agency Statement of Financial Position

August 31, 2019

		Actual
10-2126	Life & Disability Insurance Payable	\$38.88
10-2130	Flex W/H Payable	\$1,237.21
10-2132	Vision Insurance Payable	(\$15.84)
10-2135	Health Insurance Payable	\$3,682.68
10-2160	SUTA Tax	\$42.32
10-2170	Nebraska Sales Tax Payable	\$8.40
10-2210	Accrued Compensated Absences	\$176,426.22
10-2220	Accrued Audit Fees	\$11,000.00
20-2000	Accounts Payable	\$87.47
20-2430	Deferred Revolving Loan	\$187.86
20-2435	Deferred Revolving Loan Housing	\$949,944.42
40-2000	Accounts Payable	\$306,806.12
Total Liabilities		\$1,738,123.51

Fund Balance

10-3000	Fund Balance Undesignated	\$1,476,296.87
10-3010	Fund Balance Assigned	\$324,683.25
10-3020	Fund Balance Committed	\$447,832.41
11-3000	Fund Balance Undesignated	(\$8,838.18)
12-3100	Fund Balance Restricted	\$47,875.94
13-3005	Invested in Capital Assets	\$88,384.64
20-3000	Fund Balance Undesignated	\$60,439.11
20-3100	Fund Balance Restricted	\$101,242.37
40-3010	Fund Balance Assigned	(\$145,287.25)
Total Fund Ba	lance	\$2,392,629.16

Total Liabilities and Fund Balance

\$4,130,752.67

Metropolitan Area Planning Agency Statement of Revenues and Expenditures

		8/1/19/-8/3	1/2019	7/1/19 - 8/3	31/2019				
		Actual	Budget	Actual YTD	Budget YTD	% to YTD Budget	Prior Year to Date	Increase/ (Dec YTD to PYTD	FY 2020 Budget
enues									
Federal and State Rev	venue								
10-4100	Federal Revenue	\$0.00	\$0.00	\$30,263.00	\$0.00	0.00 %	\$0.00	0.00 %	\$3,175,027.00
10-4200	State Revenue	\$16,176.00	\$0.00	\$16,176,00	\$0.00	0.00 %	\$0.00	0.00 %	\$294,427.0
Total Federal and Sta	te Revenue	\$16,176.00	\$0.00	\$46,439.00	\$0.00	0.00 %	\$0.00	0.00 %	\$3,469,454.0
Local Government Re	evenue								
10-4300	Local Revenue	\$5,870.00	\$0.00	\$192,948.00	\$200,248.00	96.35 %	\$195,310.00	(1.21)%	\$400,496.00
10-4305	TIP Fee	\$0.00	\$0.00	\$0.00	\$0.00	0.00 %	\$271,776.80	(100.00)%	\$184,330.00
Total Local Governm	ent Revenue	\$5,870.00	\$0.00	\$192,948.00	\$200,248.00	96.35 %	\$467,086.80	(58.69)%	\$584,826.0
Charges for Services									
10-4400	Contracts	\$2,565.87	\$0.00	\$6,354.09	\$0.00	0.00 %	\$7,903.83	(19.61)%	\$186,750.0
10-4405	Aerial Photo Revenue	\$0.00	\$0.00	\$0.00	\$0.00	0.00 %	\$0.00	0.00 %	\$1,015,573.0
Total Charges for Ser	vices –	\$2,565.87	\$0.00	\$6,354.09	\$0.00	0.00 %	\$7,903.83	(19.61)%	\$1,202,323.0
Forums Revenue									
10-4500	Forums/Annual Dinner	\$0.00	\$0_00	\$0.00	\$0.00	0.00 %	\$30.00	(100.00)%	\$0.0
10-4501	Council of Officials Quarterly M	\$0.00	\$0.00	\$0.00	\$0.00	0.00 %	\$50.00	(100.00)%	\$1,400.0
10-4502	Council of Officials Annual Mee	\$1,000.00	\$0.00	\$1,000.00	\$0.00	0.00 %	\$3,000.00	(66.67)%	\$6,000.0
10-4505	Heartland 2050 Summit	\$0.00	\$0.00	\$0.00	\$0,00	0.00 %	\$0.00	0.00 %	\$6,000.00
10-4506	Heartland 2050 Speaker Series	\$0.00	\$0.00	\$0.00	\$0.00	0.00 %	\$0.00	0.00 %	\$4,000.00
Total Forums Revenu	e	\$1,000.00	\$0.00	\$1,000.00	\$0.00	0.00 %	\$3,080.00	(67.53)%	\$17,400.0
In-kind Revenue									
10-4510	In-Kind Revenue	\$0.00	\$0.00	\$12,763.00	\$0,00	0.00 %	\$0.00	0.00 %	\$371,410.00
Total In-kind Revenu	e	\$0.00	\$0.00	\$12,763.00	\$0.00	0.00 %	\$0.00	0.00 %	\$371,410.00
Investment Income					70.0 0	0.00.07	63 0.50 3 9	180 77 84	\$15,000.0
10-4520	Investment Earnings	\$4,273.93	\$0.00	\$7,486.83	\$0.00	0.00 %	\$2,950.28	153.77 %	
15-4520	Investment Earnings	\$0.00	\$0,00	\$0.00	\$0.00	0.00 %	\$41.75	(100.00)%	\$0.00

Metropolitan Area Planning Agency Statement of Revenues and Expenditures

	8/1/19/-8/31/2019		7/1/19 - 8/	31/2019				
	Actual	Budget	Actual YTD	Budget YTD	% to YTD Budget	Prior Year to Date	Increase/ (Dec YTD to PYTD	FY 2020 Budget
Total Investment Income	\$4,273.93	\$0.00	\$7,486.83	\$0.00	0.00 %	\$2,992.03	150.23 %	\$15,000.00
Miscellaneous Revenue	642 500 00	\$0.00	\$43,500.00	\$0.00	0.00 %	\$0.00	0.00 %	\$123,000.00
10-4310 Match Contributions	\$43,500.00 \$0.00	\$0.00 \$0.00	\$45,500.00	\$0.00	0.00 %	\$1,800.00	(100.00)%	\$40,000.00
10-4507 Site Visit Registration	\$686.26	\$0.00	\$58,175.80	\$0.00	0.00 %	\$1,515.47	3,738.80 %	\$87,000,00
10-4540 Miscellaneous			\$38,175.80	\$0.00	0.00 %	\$55,000.00	(100.00)%	\$0.00
15-4540 Miscellaneous	\$0.00	\$0.00		\$0.00	0.00 %	\$58,315.47	74.35 %	\$250,000.00
Total Miscellaneous Revenue	\$44,186.26	\$0.00	\$101,675.80		0.00 %	330,313. 1 7		3230,000.00
Total	\$74,072.06	\$0.00	\$368,666.72	\$200,248.00	184.11 %	\$539,378.13	(31.65)%	\$5,910,413,00
Total Revenues	\$74,072.06	\$0.00	\$368,666.72	\$200,248.00	184.11 %	\$539,378.13	(31.65)%	\$5,910,413.00
Expenses								
MAPA Activities								
MAPA Personnel Expenses								
Salaries	\$142,054.87	\$129,883.33	\$334,591.77	\$259,766.66	128.80 %	\$167,734.77	99.48 %	\$1,558,600.00
Payroll Taxes	\$12,047.35	\$10,065.83	\$19,897.26	\$20,131.66	98.84 %	\$18,069.68	10.11 %	\$120,790.00
Employee Benefits	\$32,233.52	\$30,522.49	\$53,391.89	\$61,044.98	87.46 %	\$52,484,97	1.73 %	\$366,270.00
Total MAPA Personnel Expenses	\$186,335.74	\$170,471.65	\$407,880.92	\$340,943.30	119.63 %	\$238,289.42	71.17 %	\$2,045,660.00
MAPA Non-personnel								
10-5200 Advertising	\$254.47	\$0.00	\$400.05	\$0.00	0.00 %	\$884.68	(54.78)%	\$10,000.00
10-5210 Membership - Reference Mater	\$4,923,36	\$0.00	\$9,971.92	\$0.00	0.00 %	\$6,411.56	55 53 %	\$21,000.00
Data Processing	\$7,140.72	\$0.00	\$10,329.33	\$0.00	0.00 %	\$4,678.11	120.80 %	\$40,000.00
Forums Expense	\$5,99	\$0.00	\$1,247.71	\$0.00	0.00 %	\$499.95	149.57 %	\$67,740.00
10-5650 Miscellaneous Expenses	\$48.30	\$0.00	\$216.12	\$0.00	0.00 %	\$183.91	17.51 %	\$4,000.00
10-5730 Bank Charges	\$36.89	\$83.33	\$81.95	\$166.66	49.17 %	\$134.95	(39.27)%	\$1,000.00
10-5800 Office Rent	\$5,974.00	\$5,974.00	\$11,948.00	\$11,948.00	100.00 %	\$11,600.00	3.00 %	\$71,688.00
Office Expense	\$3,518.83	\$3,549.98	\$8,499.39	\$7,099,96	119,71 %	\$8,513.03	(0.16)%	\$71,900.00
Professional Fees	\$976.08	\$545.46	\$1,952.16	\$1,090.91	178.95 %	\$2,591.91	(24.68)%	\$30,000.00

Metropolitan Area Planning Agency Statement of Revenues and Expenditures

		8/1/19/-8/31/2019		7/1/19 - 8/3					
		Actual	Budget	Actual YTD	Budget YTD	% to YTD Budget	Prior Year to Date	Increase/ (Dec YTD to PYTD	FY 2020 Budget
Travel and C	onferences	\$6,118.31	\$0.00	\$7,779,96	\$0.00	0.00 %	\$7,747.85	0.41 %	\$129,967.00
Transfers		\$0,00	\$0.00	\$0.00	\$0.00	0.00 %	\$0.00	0.00 %	\$20,400.00
10-5950	Capital Outlays	\$0.00	\$0.00	\$0.00	\$0.00	0.00 %	\$14,573,44	(100.00)%	\$50,000.00
Total MAPA No	on-personnel	\$28,996.95	\$10,152.77	\$52,426.59	\$20,305.53	258.19 %	\$57,819.39	(9.33)%	\$517,695,00
Total MAPA Activ	vities	\$215,332.69	\$180,624.42	\$460,307.51	\$361,248.83	127.42 %	\$296,108.81	55.45 %	\$2,563,355.00
Contracts and Pass-	-through								
10-5400	Contracts	\$74,934.82	\$75,145.83	\$138,880.56	\$150,291,66	92.41 %	\$211,483.95	(34,33)%	\$901,750.00
10-5410	Aerial Photo Expense	\$0.00	\$0,00	\$0.00	\$0.00	0.00 %	\$0.00	0.00 %	\$1,015,573.00
10-5420	Pass Through Contracts - Planni	\$0.00	\$31,000.00	\$0.00	\$62,000.00	0,00 %	\$0.00	0.00 %	\$372,000.00
10-5430	Pass Through Contracts - STP	\$1,212.01	\$53,168.50	\$13,975.01	\$106,337.00	13.14 %	\$0.00	0.00 %	\$638,022.00
15-5400	Contracts	\$0.00	\$0.00	\$0.00	\$0.00	0,00 %	\$3,888.73	(100.00)%	\$0.00
10-5440	In-Kind Expense	\$0.00	\$36,367.50	\$12,763.00	\$72,735.00	17.55 %	\$0.00	0.00 %	\$436,410.00
Subtotal Contracts a	and Pass-Through	\$76,146.83	\$195,681.83	\$165,618.57	\$391,363,66	42.32 %	\$215,372.68	(23.10)%	\$3,363,755.00
Total Expenses	-	\$291,479.52	\$376,306.25	\$625,926.08	\$752,612.49	83.17 %	\$511,481.49	22.38 %	\$5,927,110.00
NET SURPLUS/(DEI	FICIT)	(\$217,407.46)	(\$376,306.25)	(\$257,259.36)	(\$552,364.49)	46.57 %	\$27,896.64	(1,022.19)%	(\$16,697.00)

Metropolitan Area Planning Agency Statement of Revenues and Expenditures August 31, 2019

		Revolvir	ng Loan	Housing /	Activities	MAI	MA	
		Aug 1-31	July 1 - Aug 31	Aug 1-31	July 1 - Aug 31	Aug 1-31	July 1 - Aug 31	Total YTD
Revenues		2 						
20-4520	Investment Earnings	\$0.00	\$0.00	\$0.00	\$0.00	\$56.19	\$56.19	\$56.19
20-4700	Motorist Assist Income	\$0.00	\$0.00	\$0.00	\$0.00	\$450.00	\$450.00	\$450.00
20-4800	Contributions	\$0.00	\$0.00	\$0.00	\$0.00	\$75.00	\$75.00	\$75.00
Total Revenues		\$0.00	\$0.00	\$0.00	\$0.00	\$581.19	\$581.19	\$581.19
Expenses								
20-6075	Miscellaneous Foundation	\$0.00	\$0.00	\$0.00	\$0.00	\$664.00	\$664.00	\$664.00
20-6088	Telephone - Foundation	\$0.00	\$0.00	\$0.00	\$0.00	\$86.28	\$86.28	\$86.28
Total Expenses		\$0.00	\$0.00	\$0.00	\$0.00	\$750.28	\$750.28	\$750.28
		60.00	\$0.00	\$0.00	\$0.00	(\$169.09)	(\$169.09)	(\$169.09)
NET SURPLUS/(D	EFICIT)	\$0.00				(3107.07)		()

TRANSPORTATION						
					Total Project	
Project	Description	• • • • • • • • • • • • • • • • • • •	RFP Release Date	Contract Approval		MAPA Lead
Little Steps Big Impact: Marketing & Outreach Services	Marketing, public relations, and advertising support for our regional ozone awareness campaign.	CMAQ/NET	August 15, 2019	December 2019	\$200,000	Sue Cutsforth
I-80 Interchange - Planning & Environmental Linkages (PEL)	Study to evaluate potential for an additional I-80 interchange in Sarpy County. MAPA administering prroject in coordination with Sarpy County, Papillion & Gretna	MAPA PL	September 16, 2019	January 2020	\$300,000	Mike Helgerso
Little Steps Big Impact: Active Commuting Outreach	Consultant services to implement Active Commuting Tool-Kit for employers. Work will focus on employee surveys, focus groups and travel demand management policy development	CMAQ/NET	October 15, 2019	January 2020	\$105,000	Mike Helgerso
Eppley Connector and Industrial Park Economic Development Study	Evaluation of a potential Missouri River bridge to support economic development in North Omaha. Local match from Nebraska Legislature direct appropriation	MAPA PL/EDA/State of Nebraska	October 15, 2019	January 2020	\$500,000	Mike Helgerso
Regional Bike-Ped Plan Update	Updates to MAPA's 2015 Regional Bicycle Pedestrian Plan to incorporate completed projects and provide additional recommendations for regionally significant bikeways	MAPA PL	December 15, 2019	February 2020	\$75,000	Mike Helgerso
COMMUNITY DEVELOPMENT						
Project	Description	Funding Source(s)	RFP Release Date	Contract Approval	Total Project Cost (Estimate)	MAPA Lead
Regional Disaster Capacity	Funding to retain two disaster recovery coordinators	EDA	n/a	November 2019	\$300,000	Don Gross
Acquisition of Flood Damage Properties	Pacific Junctions	HMGP	n/a	December 2019	\$15,000,000	Don Gross
Danna Suites Project	Loan to Angels Share for the renovation of Danna Suites	NAHTF	n/a	December 2019	\$450,000	Don Gross
Glenwood Utiliites Water Treatment	Reconstruction or Flood Protection of Plant	EDA/CDBG-DR	n/a	2020	TBD	Don Gross
Mills County Replacement Housing	Avoca, CB, Glenwood, Malver, Oakland, PJ	CDBG-DR	n/a	2020	TBD	Don Gross
Pacific Junction	Fire Hall Replacement	EDA	n/a	2020	TBD	Don Gross
Plattsmouth Water Treatment	Connect to MUD or Relocate	EDA/CDBG-DR	n/a	2020	TBD	Don Gross
Plattsmouth Sanitary Sewer Treatment		EDA/CDBG-DR	n/a	2020	TBD	Don Gross
Plattsmouth Property Buyouts	Acquisition of 3 properties	HMGP	n/a	December 2019	\$1,300,000	Don Gross
Plattsmouth Housing Replacement		CDBG-DR	n/a	2020	TBD	Don Gross
Carter Lake Sanitary Sewer	Sewer Lining Project	CDBG	n/a	February 2020	\$1,000,000	Ryan Ossell
Blair Capital RWHF	Second Phase Construction Loans	RLF	n/a	December 2019	\$384,000	Don Gross
	Funding Source	Abbreviation				
	Regional Transportation Planning Funds (Federal)	MAPA PL				
	Regional Surface Transportation Block Grant (Federal)	MAPA STBG				
	Congestion Management & Air Quality Funding (Federal)	CMAQ				
	Economic Development Administration (Federal)	EDA				
	Nebraska Environmental Trust (State)	NET				
	Hazard Mitigation Grant Program	HMGP				

TRANSPORTATION						
					Total Project	
Project	Description	• • • • • • • • • • • • • • • • • • • •	RFP Release Date	Contract Approval		MAPA Lead
Little Steps Big Impact: Marketing & Outreach Services	Marketing, public relations, and advertising support for our regional ozone awareness campaign.	CMAQ/NET	August 15, 2019	December 2019	\$200,000	Sue Cutsforth
I-80 Interchange - Planning & Environmental Linkages (PEL)	Study to evaluate potential for an additional I-80 interchange in Sarpy County. MAPA administering prroject in coordination with Sarpy County, Papillion & Gretna	MAPA PL	September 16, 2019	January 2020	\$300,000	Mike Helgerso
Little Steps Big Impact: Active Commuting Outreach	Consultant services to implement Active Commuting Tool-Kit for employers. Work will focus on employee surveys, focus groups and travel demand management policy development	CMAQ/NET	October 15, 2019	January 2020	\$105,000	Mike Helgerso
Eppley Connector and Industrial Park Economic Development Study	Evaluation of a potential Missouri River bridge to support economic development in North Omaha. Local match from Nebraska Legislature direct appropriation	MAPA PL/EDA/State of Nebraska	October 15, 2019	January 2020	\$500,000	Mike Helgerso
Regional Bike-Ped Plan Update	Updates to MAPA's 2015 Regional Bicycle Pedestrian Plan to incorporate completed projects and provide additional recommendations for regionally significant bikeways	MAPA PL	December 15, 2019	February 2020	\$75,000	Mike Helgerso
COMMUNITY DEVELOPMENT						
Project	Description	Funding Source(s)	RFP Release Date	Contract Approval	Total Project Cost (Estimate)	MAPA Lead
Regional Disaster Capacity	Funding to retain two disaster recovery coordinators	EDA	n/a	November 2019	\$300,000	Don Gross
Acquisition of Flood Damage Properties	Pacific Junctions	HMGP	n/a	December 2019	\$15,000,000	Don Gross
Danna Suites Project	Loan to Angels Share for the renovation of Danna Suites	NAHTF	n/a	December 2019	\$450,000	Don Gross
Glenwood Utiliites Water Treatment	Reconstruction or Flood Protection of Plant	EDA/CDBG-DR	n/a	2020	TBD	Don Gross
Mills County Replacement Housing	Avoca, CB, Glenwood, Malver, Oakland, PJ	CDBG-DR	n/a	2020	TBD	Don Gross
Pacific Junction	Fire Hall Replacement	EDA	n/a	2020	TBD	Don Gross
Plattsmouth Water Treatment	Connect to MUD or Relocate	EDA/CDBG-DR	n/a	2020	TBD	Don Gross
Plattsmouth Sanitary Sewer Treatment		EDA/CDBG-DR	n/a	2020	TBD	Don Gross
Plattsmouth Property Buyouts	Acquisition of 3 properties	HMGP	n/a	December 2019	\$1,300,000	Don Gross
Plattsmouth Housing Replacement		CDBG-DR	n/a	2020	TBD	Don Gross
Carter Lake Sanitary Sewer	Sewer Lining Project	CDBG	n/a	February 2020	\$1,000,000	Ryan Ossell
Blair Capital RWHF	Second Phase Construction Loans	RLF	n/a	December 2019	\$384,000	Don Gross
	Funding Source	Abbreviation				
	Regional Transportation Planning Funds (Federal)	MAPA PL				
	Regional Surface Transportation Block Grant (Federal)	MAPA STBG				
	Congestion Management & Air Quality Funding (Federal)	CMAQ				
	Economic Development Administration (Federal)	EDA				
	Nebraska Environmental Trust (State)	NET				
	Hazard Mitigation Grant Program	HMGP				



MAPA Subcontractor Payment Authorization

Contract Number:	VJ1801
Contract Party:	Economic Development Research Group, Inc.
Contract Description:	Transit Return on Investment Study
Contract Approved by Board of Direct	ors: October 26, 2017
Contact Amount:	\$175,609.74
Match Amount:	\$0.00
Contract Period:	

Payment # 12

Billed to Date: \$ 159,081.82

Less Previous Payments: \$ 140,645.41

Amount Due: \$ 18,436,41

Payment Recommended By:

Responsible Charge / MAPA Staff Member

Department Manager

MAPA Executive Director

Approved by MAPA Finance Committee:

Date

MAPA Treasurer/Finance Committee Member

Economic Development Research Group, Inc.

155 Federal Street, Suite 600 Boston, MA 02110

Invoice

BILL TO:

Omaha-Council Bluffs Metropolitan Area Planning Agency	INVOICE NO:	769-12
Attn: Travis Halm, Associate Planner 2222 Cuming Street	DATE TERMS:	10/4/2019 Net 30
Omaha, NE 68102-4328	DUE DATE	11/3/2019

Transit Return on Investment Study (769)

	LABOR		HRS	RATE	AMOUNT
Transit Return on Investment Study Project #PL-55, Control #00978, Agreement No. VJ1801 For the period of August 1- September 30, 2019 Professional Services Direct labor: Principal Project Manager Economic Analyst Overhead (185.21%) Fee (15%) JEO Inv. #111370; April 6 - Aug 9, 2019 JEO Inv. #111370; April 6 - Aug 9, 2019 JEO Inv. #108938; March 18, 2018- April 5, 2019 Total Reimbursable Expenses	Glen Weisbrod Naomi Stein Adam Winston Fee Fee Expenses		8 21.5 17 2499.39 7128.52		699.52 1,005.13 794.75 4,629.12 1,069.28 3,674.98 6,563.63 10,238.61
		Tota	l Due	\$1	8,436.41

US FEDERAL ID: 04-3506899 -- Corporation; Not Subject to Withholding



DEPARTMENT OF TRANSPORTATION

Cost Breakdown Form

for LPA Reimbursement

Agency Name: METROP	OLITAN AREA PLANNING	AGENCY						
Control No.: 00978	Project No.: PL-55							
Project Location: Omaha,	NE							
Agreement No.: VJ1801								
Invoice No.: 769-12		Invoice D	ate:	10/04/2019	1 129			
Current Billing Period:	8/01/19 thr	u 9/30/19						
			Exceed Amount \$175,609.74		9.74			
				Amount				
		This Period		Previously Billed	To Date			
Labor		\$8,19	7.80	\$96,593.66	\$104,791.46			
Costs (Non-Labor)			\$0	\$12,766.18	\$12,766.18			
Outside Services (Sub	consultants):							
Name	Max Amount							
JEO Inc.	\$50,137.27	\$10,23	8.61	\$31,285.57	\$41,524.18			
Metro Analytics	\$7,500.00	-	\$0	\$0.00	\$0.00			
	Total Amount D	ue \$18,430	6.41	\$140,645.41	\$159,081.82			

Economic Development Research Group, Inc. Time by Job Detail August through September 2019

Date	Name	Duration		
	IAPA:Transit Return on Investment Stud	dy (769)		
Labor:Adam Winston				
09/10/2019	Winston, Adam	2:00		
09/12/2019	Winston, Adam	3:00		
09/17/2019	Winston, Adam	2:00		
09/18/2019	Winston, Adam	2:00		
09/19/2019	Winston, Adam	2:00		
09/23/2019	Winston, Adam	3:00		
09/24/2019	Winston, Adam	3:00		
Total Labor:Adam Wins	ton	17:00		
Labor:Glen Weisbrod				
08/01/2019	Weisbrod, Glen	1:00		
08/22/2019	Weisbrod, Glen	1:00		
09/05/2019	Weisbrod, Glen	2:00		
09/24/2019	Weisbrod, Glen	2:00		
09/25/2019	Weisbrod, Glen	2:00		
Total Labor:Glen Weisb	rod	8:00		
Labor:Naomi Stein				
08/06/2019	Stein, Naomi	0:30		
08/21/2019	Stein, Naomi	0:15		
08/22/2019	Stein, Naomi	2:15		
09/03/2019	Stein, Naomi	1:00		
09/05/2019	Stein, Naomi	1:30		
09/09/2019	Stein, Naomi	3:45		
09/10/2019	Stein, Naomi	4:45		
09/23/2019	Stein, Naomi	0:45		
09/24/2019	Stein, Naomi	5:00		
09/25/2019	Stein, Naomi	1:45		
Total Labor:Naomi Steir	י י	21:30		
Total Omaha - Council Blu	ffs MAPA:Transit Return on Invest	46:30		
TOTAL		46:30		



Progress Report – Omaha Transit ROI Study

Month: August 1-September 30, 2019

Work Completed This Period:

- Development of modified data inputs necessary for ROI analysis
- ROI analysis
- Preparation for and presentation at September 25 meeting

Work Underway for Progress Next Month:

• Coordinate with MAPA regarding final meeting anticipated in late October or in November and format for final deliverables

Potential Schedule/Budget/Scope Issues:

Following the September 25 meeting, we expect to coordinate with MAPA on developing streamlined final deliverables as well as the scheduling and format of a final stakeholder meeting.

Ртојест	K111990.00	MAPA Hansil P	<บนเท บท เกษอรแกะ	ni Suuy	ILIVOR	e 1009	00
Wolf, S	Steven	9/18/2018	1.00	61.30	61.30		
Wolf, S	Steven	10/2/2018	1.00	61.30	61.30		
Wolf, S	Steven	10/9/2018	1.50	61.30	91.95		
Wolf, S		10/10/2018	2.00	61.30	122.60		
Wolf, S		10/24/2018	1.00	61.30	61.30		
Wolf, S		11/20/2018	2.00	61.30	122.60		
Wolf, S		11/27/2018	.50	61.30 🥖	30.65		
Wolf, S		12/4/2018	1.00	61.30	61.30		
Wolf, S	Steven	12/11/2018	1.00	61.30	61.30		
	Totals		19.75		1,210.68		
	Total Labo	r				1,210.68	
Additional	Fees						
Overh	ead	1	185.34 % of 1,210.6	68	2,243.87		
Fixed	Fees	1	15.00 % of 3,454.5	5	518.18		
	Total Addi	tional Fees			2,762.05	2,762.05	
				Total th	nis Phase	\$3,972.73	
 Phase		Stakeholder Enga					
Billing Lin			Current	Prior	To-Date		
-	Billings		0.00	26,574.36	26,574.36		
	mit		0.00	20,074.00	41,719.17		
	emaining				15,144.81		
				Total th	nis Phase	0.00	
			Total Ame	ount Due Upor	n Receipt	\$6,563.63	/
Outstandi	ng Invoices						
	Number	Date	Balance				
	107496	1/9/2019	3,686.69				
	108106	2/18/2019	6,798.82				
	108541	3/14/2019	142.88				
	Total		10,628.39				

Email invoice to: Glen Weisbrod; gweisbrod@edrgroup.com, Naomi Stein; nstein@edrgroup.com

Engineering | Architecture | Surveying | Planning



Glen Weisbrod

155 Federal Street, Suite 600

Economic Development Research Group, Inc.

Invoice

April 9, 2019	
Project No:	R171390.00
Invoice No:	108938

Boston, MA 02110 **Project Manager** Steven Wolf NDOT Project Number Control Number Agreement Number Project R171390.00 MAPA Transit Return on Investment Study Professional Services for the Period: March 18, 2018 to April 5, 2019 Phase 104KO Kickoff Hours this Invoice Hours Rate Amount 3/16/2018 3.00 38.13 Dittmer, Lynn 114.39 Dittmer, Lynn 4/18/2018 3.00 38.13 114.39 Dittmer, Lynn 4/19/2018 6.00 38.13 228.78 4/10/2018 1.50 57.87 Ray, Jeffrey 86.81 61.30 Wolf, Steven 4/19/2018 4.00 245.20 17.50 Totals 789.57 **Total Labor** 789.57 Additional Fees 185.34 % of 789.57 Overhead 1,463.39 **Fixed Fees** 15.00 % of 2,252.96 337.94 **Total Additional Fees** 1,801.33 1,801.33 **Total this Phase** \$2,590.90 Phase 204PR Management Hours this Invoice Hours Rate Amount Wolf, Steven 7/10/2018 .50 61.30 30.65 Wolf, Steven 61.30 7/26/2018 .25 15.33 Wolf, Steven 7/31/2018 1.00 61.30 61.30 Wolf, Steven 8/7/2018 1.00 61.30 61.30 Wolf, Steven 8/15/2018 2.00 61.30 122.60 Wolf, Steven 8/17/2018 1.00 61.30 61.30 Wolf, Steven 8/28/2018 2.00 61.30 122.60 Wolf, Steven 9/11/2018 1.00 61.30 61.30

142 West 11th Street PO Box 207 Wahoo, NE 68066

Engineering | Architecture | Surveying | Planning



Invoice

JEO CONSULTING GROUP					August 15, 2019 Project No: Invoice No:	R171390.00 111370	
Glen Weisbrod Economic Developn 155 Federal Street, Boston, MA 02110		roup, Inc.					
Project Manager NDOT Project Numl Control Number Agreement Number		Volf					,
Project	R171390.00		ansit Return on Inve	estment Study			
Professional Servi	ces for the Peri	od: April 6, 2019 t	o August 9, 2019				-
Phase	204PR	Management			5%		
Hours this Invoice Wolf, Steven	T	7/18/2019	Hours 1.00	Rate 63.14	Amount 63.14		
	Totals Total Labor		1.00		63.14	63.14	
						05.14	
Additional Fees							
Overhead			185.34 % of 63.14		117.02		
Fixed Fees	Total Addition		15.00 % of 180.16		27.02 144.04	144.04	
		onal rees					
				Total this	s Phase	\$207.18	
— — — — — — —	304EN	Stakeholder Enga	— — — — — — — agement				
Billing Limits			Current	Prior	To-Date		a
Total Billings Limit Remaining			0.00	26,574.36	26,574.36 41,719.17 15,144.81		
				Total thi	s Phase	0.00	
Phase	504IP	Data Analysis					
Hours this Invoice							
			Hours	Rate	Amount		
Gebhart, Andre	ea	7/10/2019	1.00	34.06 🗸	34.06		
Ray, Jeffrey		7/23/2019	4.00	59.14V	236.56		
Ray, Jeffrey		7/25/2019	4.00	59.14	236.56		
Ray, Jeffrey		7/29/2019	4.00	59.14 $^{\vee}$	236.56		

JEO CONSULTING GROUP INC JEO ARCHITECTURE INC

p. 402.443.4661 **f.** 402.443.3508 142 West 11th Street PO Box 207 Wahoo, NE 68066

jeo.com

Projeci Ki	(1590.00	WAPA Hansu	Return on investment	Siluuy	IIIVOI	0e 111370
Ray, Jeffrey	Totals Total Labor	8/5/2019	4.00 17.00	59.14	236.56 980.30	980.30
Additional Fees						/
Overhead Fixed Fees	Total Additio	nal Fees	185.34 % of 980.30 15.00 % of 2,797.19	/	1,816.89 419.58 2,236.47	2,236.47
Billing Limits			Current	Prior	To-Date	
Total Billings Limit Remainir	ng		3,216.77	323.48	3,540.25 3,741.86 201.61	
				Total this I	Phase	\$3,216.77
Phase Hours this Invoid		Report				
			Hours	Rate	Amount	
Ingracia, Ros		7/10/2019		17.00 17.00	34.00	/
Ingracia, Ros Ingracia, Ros		7/11/2019 7/22/2019		17.00	8.50 34.00	
	Totals Total Labor		4.50		76.50	76.50
Additional Fees						
Overhead Fixed Fees			185.34 % of 76.50 15.00 % of 218.29		141.79 32.74	
	Total Additio	nal Fees			174.53	174.53
Billing Limits Total Billings Limit Remainin			Current 251.03	Prior 0.00	To-Date 251.03 6,699.36 6,448.33	
				Total this	Phase	\$251.03
			Total Amo	unt Due Upon R	eceipt	\$3,674.98
Outstanding Inv	oices					
-	Number 108938 Total	Dat 4/9/2019				

Email invoice to: Glen Weisbrod; gweisbrod@edrgroup.com, Naomi Stein; nstein@edrgroup.com

JEO CONSULTING GROUP INC JEO ARCHITECTURE INC

MAPA Subcontractor Payment Authorization

Contract Number:	2050310004
Contract Party:	City of Omaha Public Works Department
Contract Description:	310 Omaha Public Works - FY 20
Contract Approved by Board of Directors	: May 30, 2019
Contact Amount:	\$60,000.00
Match Amount:	\$25,714.00
Contract Period:	July 1, 2019 - June 30, 2020
Payment # 1	
Billed to Do	ate: \$ 18,906.98

_

Less Previous Payments: <u>\$</u>_____

Amount Due: <u>\$ 18,906,98</u>

Payment Recommended By:

Responsible Charge / MAPA Staff Member

Department Manager

MAPA Executive Director

Approved by MAPA Finance Committee:

Date

MAPA Treasurer/Finance Committee Member

Cost Breakdown Form

for Actual Cost Plus Fixed Fee Agreements with Local Funds

Company Name:	City of Omaha								
Address:	1819 Farnam, Suite 603, Omaha, Ne 68183								
Project No.:	PLM -1(57)								
Project Location:	Omaha, Nebraska								
Control No.:	01001M								
Agreement No.:	UL 1903								
Invoice No. and Date:	20-1								
Progress Report Date:	30-Sep-19				(An				
% Work Completed:	31.51%	**							
Current Billing Period:	1 July - 30 Septem	ber 2019	Alter and Market						
Actual Cost plu	s Fixed Fee		Limiting Max. Amount	Fixed Fee for Profit	Totals				
Amou	nt 🗧	100%	\$85,714.00	\$0.00	\$85,714.00				
	Local Share	@30%	\$25,714.00	\$0.00	\$25,714.00				
Fed	eral/State Share	@70%	\$60,000.00	\$0.00	\$60,000.00				
				Amount					
Direct Labor			This Period	Previously Billed \$0.00	To Date				
	of Direct Labor		\$8,488.86 \$3,074.67	\$0.00	\$8,488.86				
Direct Labor			×\$13,337.04	\$0.00	\$13,337.04				
Overhead @ 7.65%	of Direct Labor		\$1,020.28	al and a second s	\$1,020.28				
Direct Non-Labor Costs			\$1,089.12	\$0.00	\$1,089.12				
Indirect Costs			\$0.00	0	\$0.00				
Outside Services (Subco	nsultants)								
					\$0.00				
					\$0.00				
					\$0.00				
		1			\$0.00				
Subtotal - Outside Serv	/ices	}	1						
100 % TOTAL COST INC	CURRED		√\$27,009.97	\$0.00	\$27,009.97				
@30% Local S	hare		√\$8,102.99	\$0.00	\$8,102.99				
	Amount Due		\$18,906.98		\$18,906.98				
I certify that the billed am	ounts are actual and i	n agreement w	vith the contract term	^{is.} Balance:	\$41,093.02				
Signature:		Title:			Date:				

DR Form 162c, April 2014

Public Works Department

Ömaha/Douglas Civic Center 1819 Farnam Street, Suite 601 Omaha, Nebraska 68183-0601 (402) 444-5220 Fax (402) 444-5248

Robert G. Stubbe, P.E. Public Works Director

City of Omaha Jean Stothert, Mayor

Progress Report – City of Omaha Traffic Counting Program Project Number PL-1(57) Current Billing Period: 1 July – 30 September, 2019 Performed turning movement counts for:

	10 th & Abbott-Cuming 10 th & Capitol	87 th & West Center 90 th & Burt	Florence & Lake Florence & Cuming	
	13 th & Martha		[®] Happy Hollow & Farnam	
	16 th & Capitol	105 th & West Center	Happy Hollow & Underwood	
	20 th & Cuming	108 th & Cottonwood	I-680 & Blair High NB Ramps	
	20 th & Lake	114 th & Burke	I-680 & Blair High SB Ramps	
	24 th & Farnam	114 th & Davenport	I-680 & 31 st EB Ramps	
2	30 th Ave & McKinley	114 th & W. Dodge Frontage N.	I-680 & 31 st WB Ramps	
	33 rd & Ames	121 st Court & I	I-680 & West Center SB Ramps	
	33 rd & Farnam	135 th -Birch & West Maple	Ida & Sorensen Parkway	
	33 rd & Harney	144 th & Pacific	JFK & F SB Ramps	
	50 th & Center	144 th & Sprague-Hillsborough	Leavenworth & Saddle Creek	
	50 th & G	154 th -155 th & Pacific	Saddle Creek & Farnam	
	60 th & Ames	156 th & Spaulding		
	60 th & Blondo	156 th & West Maple		20
	60 th & Dodge/University Dr	168 th & Fort		
	60 th & F	175 th & West Center		
	60 th & Grover	178 th -Welsh Plaza & Q		
	60 th & Harrison	180 th & West Center		
	69 th & Shirley	192 nd & Pacific		
	72 & L EB Ramps	204 th & Blondo Parkway		
	72 nd & Rose Blumkin	204 th & Corby		
	78 th & West Center	Blair High Road & Potter		
	84 th & Pacific	Eikhorn Dr-Ramblewood & We	est Maple	

Anticipated Work for Next Billing Period: Information Needed from MAPA/NDOR: Percent of Work Completed to Date: Outstanding Issues: Monthly Traffic Counts None 31.51% None

Michael Gaughen, Traffic Engineering City of Omaha (402) 444-4978

10-11-19 Date

INVOICE - FOR CITY OF OMAHA TRAFFIC COUNTING PROGRAM

For the period of 1 July - 30 September 2019 INVOICE NUMBER: <u>20-1</u> DATE: 1 October 2019

DIRECT LABOR EXPENS	E2
---------------------	----

NAME	CLASSIFICATION	HOURS	DIRECT RATE	TOTAL COSTS
Mike Gaughen	Engineering Tech 1	96	\$36.30	\$3,484.80
Michael Waisanen	Secretary II	36	\$21.02	\$756.72
Todd Pfitzer	City Engineer	42	\$69.47	\$2,917.74
Jeff Riesselman	City Traffic Engineer	24	\$55.40	\$1,329.60
Full-time Wages				\$8,488.86
Approved O/H Rate 36.22%				\$3,074.67
Full-time Labor Total				\$11,563.53
Garry Williams	Engineering Aide I	182	\$18.12	\$3 <i>,</i> 297.84
Ron January	Engineering Aide I	296	\$18.12	\$5 <i>,</i> 363.52
Duane Williams	Engineering Aide I	272	\$17.19	\$4,675.68
Part-time Wages				\$13,337.04
Approved O/H Rate 7.65%				\$1,020.28
Part-time Labor Total				\$14,357.32
TOTAL LABOR				\$25,920.85
DIRECT NON-LABOR EXPENSES	QUANTITY	RATE		TOTAL COSTS
Mileage	1,632	\$0.535		\$873.12
Reproduction	1800	\$0.12		\$216.00
TOTAL NON-LABOR COSTS				\$1,089.12
TOTAL DIRECT LABOR AND NON	-LABOR EXPENSES			\$27,009.97
	MAPA'S Contribution			\$18,906.98
	Match			\$8,102,99 \

MAPA Subcontractor Payment Authorization

Contract Number:	2060310002
Contract Party:	Sarpy County
Contract Description:	Sarpy County Planning & GIS Activities - FY 20
Contract Approved by Board of Directo	ors: May 30, 2019
Contact Amount:	\$57,000.00
Match Amount:	\$24,429.00
Contract Period:	July 1, 2019 - June 30, 2020

Payment # 1

Billed to Date: \$ 20,922.31

Less Previous Payments: <u>\$</u>____

Amount Due: <u>\$ 20,922.31</u>

Payment Recommended By:

Responsible Charge / MAPA Staff Member

Department Manager

MAPA Executive Director

Approved by MAPA Finance Committee:

Date

MAPA Treasurer/Finance Committee Member

Sarpy County NEBRASKA

1210 Golden Gate Drive Papillion, NE 68046 Phone: 402-593-4133 Fax: 402-593-4304 www.sarpy.com

INVOICE

Company:	MAPA	INVOICE # 2020-1
Address:	amorales@mapaco.org	
Address:	222 Cuming Street	INVOICE DATE 10/8/2019
City, State, Zip	Omaha, NE 68102	
	Attn: Amanda Morales	
		DUE DATE: upon receipt

	DESCRIPTION	Qty	. 12	Rate	DIP	Amount
Planning	Reimburse personnel expenses for 7/1/19-9/30/19 70%	1	\$	7,938.63	\$	7,938.63
Planning	Reimburse benefit expenses for 7/1/19-9/30/19 70%	1	\$	2,430.98	\$	2,430.98
GIS	Reimburse personnel expenses for 7/1/19-9/30/19 70%	1	\$	8,513.44	\$	8,513.44
GIS	Reimburse benefit expenses for 7/1/19-9/30/19 70%		\$	2,039.26	\$	2,039.26
						7#
	William E. Conley, Chief Financial Officer		-			
	Date: 10/8/19					
			Sul	btotal	\$	20,922.31

Please make checks payable to: **Sarpy County Treasurer** and remit to:



Mikala Gansemer Sarpy County Fiscal Administration 1210 Golden Gate Drive Papillion, NE 68046

Payments/Credits \$ TOTAL DUE \$ 20,922.31

NEBRASKA

Croot Life Great Journey. DEPARTMENT OF TRANSPORTATION

Cost Breakdown Form

for Maximum Not-to-Exceed (MNTE) Agreements

Company Name:	Sarpy County - Contra	act # 2060310002	Agreemento	
Control No.:	01001M	Project No.: F	DI M_1 (57)	
Project Location:				
Agreement No.:	Sarpy County, NE	Evelop Data	une 20, 2020	
	UL1903	Expire Date: J		
Invoice No.:	2020-1	Invoice Date: C	October 8, 2019	
% Work Completed:	25%			
Current Billing Period:	7/1/2019 thru	9/30/2019		
Agreemen Agreement amou	t No: UL1903 unt thru supplement # 000	Maximum Not-to- Exceed Amount	\$57,00	0.00
			Amount	
		This Period	Previously Billed	To Date
Direct Labor		\$29,889.01	\$0.00	\$29,889.01
Overhead @	of direct labor	\$0.00		
Profit @	of labor+overhead	\$0.00		
FCCM @	of direct labor	\$0.00		
Other Labor (Fixed Billin	ng Rates)			
Direct Costs (Non-Labor	r)			
Outside Services (Subco	Max Amount			
Adjustments:				
Overhead		The from OF the		
Fixed Fee for profit				
FCCM				
Description: Matching	Funds	(\$8,966.70)		(\$8,966.70
	Total Amount DUE	1 1 1 1 1 1 1 1 1 1 1 1 1 1 1 1 1 1 1 1	\$0.00	
submitted costs are actual and a		Total Agreem	ent Amount Remaining:	
Signature (typed or signed name	required): <u>Title:</u>			Date:
William E. Conley	Chie	f Financial Officer		10/8/2019
Consultant's email cont	I tact for invoice-related questio	ns:		

NDOT Form 162b, v18.1023

SARPY COUNTY, NEBRASKA 2018 FY PLANNING TRANSPORTATION GRANT AGREEMENT #2060310002 7/1/19-6/30/20

EMPLOYEE	<u># GRANT</u> HOURS	 FECTIVE HOURLY RATE	ł	<u>TOTAL</u> HOURLY COST	GRANT	MATCH
					70%	30%
FOUNTAIN	151.25	\$ 54.6800	\$	8,270.35	\$ 5,789.25	\$ 2,481.10
LYNAM	70.75	\$ 43.4000	\$	3,070.55	\$ 2,149.38	\$ 921.17
TOTAL DIRE	CT LABOR		\$	11,340.90	\$ 7,938.63	\$ 3,402.27

EMPLOYEE	<u># GRANT</u> HOURS	<u>FRINGE</u> PER HOUR	ļ	<u>TOTAL</u> FRINGE COST		<u>GRANT</u> 70%		<u>матсн</u> 30%
FOUNTAIN LYNAM TOTAL OVEI	151.25 70.75 RHEAD	\$ 19.7800 \$ 6.8000	\$	2,991.73 481.10 3,472.83	\$ \$ \$	2,094.21 336.77 2,430.98	\$ \$ \$	897.52 144.33 1,041.85
GRAND TOT	AL		\$	14,813,73	\$	10,369.61	\$	4,444.12
% OF FRING	E BENEFIT	S		23.443%				

PLANNING GRANT	Awa	ard Ma	atch
		25,285.00 \$	
1st Qtr	\$ 1	0,369.61 5	4,444.12
2nd Qtr	\$	- `\$	÷.
3rd Qtr	\$	- \$	-
4th Qtr	\$	- \$	
Remaining Balance	\$ 1	4,915.39 \$	6,392.88

MAPA SAFETEA-LU Grant First Quarter FY2020 Work Hours – Sarpy County Planning Department 7/1/2019 – 9/30/2019

Sarpy County Planning Department Bruce Fountain, AICP - Planning Director Donna Lynam, Assistant Director

• DEVELOPMENT REVIEW

Review of various development applications – included review of traffic, transportation and access issues:

- 4 Preliminary Plats under review
- o 3 Final Plats approved; 7 under review
- 4 Rezoning Applications under review
- 7 Commercial building and site plan reviews for permitting
- 12 Development Pre-Application Meetings

Attend weekly Development Team meetings to review all projects – special emphasis on arterial street improvement projects

• FUTURE TRANSPORTATION STANDARDS & SYSTEMS PLANNING

- (ZONING & SUBDIVSION REGULATIONS)
 - Continued meetings w/consultant on zoning and subdivision regulation updates including transportation policies and regulations; Preliminary draft of some sections of the zoning regulations have been provided for our review; work continues on subdivision regulations update
 - Continued review and editing of existing regulations in relationship to new Comprehensive Plan transportation policies; amended regulations as necessary
 - Continued coordination with other metro area communities and planning agencies in reviewing development projects and transportation needs, including potential new I-80 interchange

REGIONAL COORDINATION & COOPERATION

- Coordination meeting with MAPA staff July 1, 2019
- Attended Site Development Technical Advisory Group meeting coordinated by Greater Omaha Economic Development Partnership – July 11, 2019
- Attended Unified Transportation Tech. Advisory Committee Meeting July 24, 2019
- Attended Sarpy County Economic Development Corp. Quarterly Meeting July 31, 2019
- o Attended Heartland 2050 Regional Planning Advisory Council Meeting August 2, 2019
- Attended MAPA TTAC meeting August 23, 2019
- Attended MAPA Board Meeting and gave presentation on Sarpy Co. growth and infrastructure projects August 29, 2019

٠	HOURS
	HOURS

	Development	Regional Coordination	Future Trans. Standards	Grant	
	Review	Efforts	& Systems Planning	Administration	TOTAL
Bruce Fountain	90 hrs.	13 brs.	42 hrs.	6.25 hrs.	151.25 hrs.
Donna Lynam	37.5 hrs.	0 hrs.	33.25 hrs.	0 hrs.	70.75 hrs.

1st QUARTER - FY 2020

BRUCE

JUL	ľ
-----	---

July 1-5 July 8-12 July 15-19 July 22-26 July 29-31

TOTAL AUGUST

Aug. 1-2 Aug. 5-9 Aug. 12-16 Aug. 19-23 Aug. 26-30 **TOTAL**

SEPTEMBER

Sept. 2-6 Sept. 9-13 Sept. 16-20 Sept. 23-27 Sept. 30 TOTAL

TOTAL FOR QUARTER

	-	BILOOI								
	MAPA Grant Total Hrs	Category								
	TOTAL HRS	DR	RC	TS	GA					
	7.75	3	1.5	3	0.25					
	12.25	7	2	3	0.25					
	11.75	8	0.5	3	0.25					
	11.25	6	2	3	0.25					
	8.25	4	0	4	0.25					
	51.25	28.00	6.00	16.00	1.25					
	TOTAL HIRS	DR	RC	TS	GA					
	5	2	2	1	0					
	13.75	9	0.5	4	0.25					
	11.25	8	0	3	0.25					
	14.25	10	2	2	0.25					
	12.25	7	2	3	0.25					
	\$6,50	36:00	6.50	NS UT	1.00					
	TOTAL HRS	DR.	RE	TS	GA					
	8.25	5	0	3	0.25					
	10.25	7	0	3	0.25					
	11.75	8	0.5	3	0.25					
	7.25	4	0	3	0.25					
	6	2	0	1	3					
	43.50	26.00	0.50	(13.00)	-4.00					
ſſ	T			-	-					
	151.25	90.00	13.00	42.00	6.25					

	DC	NNA			
	MAPA Grant Total Hrs	Category			
JULY	TOTALHRS	DR	TS		
July 1-5	5.25	2.75	2.5		
July 8-12	5.75	3	2.75		
July 15-19	5.25	2.75	2.5		
July 22-26	5.25	2.75	2.5		
July 29-31	3.25	1.5	1.75		
TOTAL	24.75	12 75	12.00		
AUGUST	TOTAL HRS	10 Bel	TRA		
Aug. 1-2	2	1.25	0.75		
Aug. 5-9	5	2.75	2.25		
Aug. 12-16	5.25	2.75	2.5		
Aug. 19-23	5.5	2.75	2.75		
Aug. 26-30	5.5	3	2.5		
TOTAL	23.25	11/2:50	10:75		
SEPTEMBER	TOTAL HRS	围窝	TS		
Sept. 2-6	5.5	3	2.5		
Sept. 9-13	5.25	2.75	2.5		
Sept. 16-20	5.5	3	2:5		
Sept. 23-27	5.25	2.75	2.5		
Sept. 30	1.25	0.75	0.5		
TOTAL	22.75	12,25	10.50		
					

TOTAL FOR QUARTER

70.75	37.50	33.25
the second distance of	the state of the s	

	TOTAL HRS	DR	RC	TS	GA
GRAND TOTAL HRS FOR QUARTER BRUCE & DONNA	222.00	127.50	13.00	75.25	6.25

KEY - MAPA Grant Related Time

DR - Development Review

RC - Regional Coordination of Trans. Planning Efforts

TS - Future Transportation Standards & Systems Planning

GA - Grant Administration/Project Coordination

Date	iN	Lunch Leave	Lunch Return	OUT	Regular Hours	Overtime	Vacation	Sick	Hollday	Comp. Time +	Comp. Time -	Admin. Time	Winter Closure	TOTAL	MAPA Grant Total Hrs
6/24/2019	CIERCIAL C		MV C 20		8.50		Service Diversity	BE SACE THE	H NEWS	KA STOR	No. Constant			8.50	1.00
6/25/2019					8.50					_				8.50	0.25
6/26/2019		1			9.50		-	-						9.50	6.00
6/27/2019					8.50									8.50	4.00
6/28/2019					3.00		2.00							5.00	2.00
Week 1 Totals			TTT OWAN	alle a start	38.00	0.00	2.00	0.00	0.00	0.00	0.00	0.00	0.00	40.00	13.25
7/1/2019				has been all	9.50	1000				1.	And Inc. Summer	and and		9.50	4.50
7/2/2019		1			9.00									9.00	2.25
7/3/2019		-			8.00	-								8.00	1.00
7/4/2019							8.00						T	8.00	0.00
7/5/2019							5.50							5.50	0.00
Week 2 Totals				New York	. 26.60	0.00	13.50	0.00	0.00	0.00	0.00	00.0	0.00	40.00	a - the strengt
												2	W/k Total	80.00	7 75

Hours Summary

Regular	64.60
Overtime	0.00
Vacation (SV)	15.50
Sick (4S)	0.00
Holiday (2H)	0.00
Comp +	0.00
Comp -	0.80
Admin. Time (1A)	0.00
Winter Closure (1C)	0:00
Total Hours	80.00

I hereby certify that this payroll report is true

and correct to the best of my knowledge.

Bruce ountain July 8, 2019 Date:

-1

Department Head Signtlyre:

2 Wk, Total: 80.00

Category DR RC TS GA 1 0 0 0 0 0 0 0.25 2 3 1 0 2 0 2 0 1 1 0 0 6.00 3.00 4.00 0.28 DR RC TS GA 2 1.5 1 0 1 0 1 0.25 0 0 1 0 0 0 0 0 0 0 0 0 1.50 3.60 0.25 9.00 21.00 9.00 4.50 7.00 0.50

KEY - MAPA Grant Related Time

DR - Development Review

RC - Regional Coordination of Trans. Planning Effor

GA - Grant Administration/Project Coordination

MAP/ Gran Total H	TOTAL	Winter Closure	Admin. Time	Comp. Time -	Comp. Time +	Holiday	Sick	Vacation	Overtime	Regular Hours	Ουτ	Lunch Return	Lunch Leave	IN	Date
2.00	9.00	2403.4	a de la constante				Contraction of	ENDONE A		9.00			AND CALORINA	A CONTRACTOR OF	7/8/2019
3.25	9.00									9.00					7/9/2019
4	8.00									8.00					7/10/2019
	9.00									9.00					7/11/2019
	7.50									7.50					7/12/2019
12.20	42,80	0.00	0.00	10.60	0.00	0.00	10,00	9.39	0,00	12.20					T TOLAIO
1.50	9.25	TREALERS		(Congolic)	Contraction of	1.2.2	and the second s	19 100 100		9.25	G-14 142	A32555	State of the second	and an and a second	7/15/2019
i }	12.00									12.00					7/16/2019
	6.00									6.00					7/17/2019
	9.00									9.00					7/18/2019
1.00	8.00									8.00					7/19/2019
10000	244.98	0.00	0.00	0.00	0.00	6 0.5	0.00	0.00	0.00	· 34 25				1.00	2.10
10.13.573	86.75	Wk. Total:	21												

Hours Summary

Regular	86.75
Overtime	0.00
Vacation (3V)	0.00
Sick (4S)	0.00
Holiday (2H)	0.00
Comp +	0.00
Comp -	0.00
Admin. Time (1A)	0.00
Winter Closure (1C)	0.00
Total Hours	86.75

I hereby certify that this payroll report is true

and correct to the best of my knowledge.

Bruce Fountain July 19, 2019 Date:

~1 Department Head Signtyre:

KEY - MAPA Grant Related Time

DR - Development Review

RC - Regional Coordination of Trans. Planning Effor

GA - Grant Administration/Project Coordination

Date	IN	Lunch Leave	Lunch Return	OUT	Regular Hours	Overtime	Vacation	Sick	Holiday	Comp. Time +	Comp. Time -	Admin. Time	Winter Closure	TOTAL	MAP Grai Total
7/22/2019	the later of the		Concernence (NOV	R. 4 100	9.00	13 1 2 - A.B.	0.000	1000	Berth allowed			and the second			2.00
7/23/2019					10.00									9.00	
7/24/2019					7.00									10.00	3.25
7/25/2019	1-				0.00		8.00							8.00	
7/26/2019					6.00									6.00	
WEAK 1 Totals		10 × 10 × 10	int to record		32.00	0,00	8.00	0.00	0,00	0.00	4.00	0.00	0.00	40.00	31.2
7/29/2019		ACCESSION OF			3.00	and the second second	5.00					La su Da		8.00	2.00
7/30/2019					9.00									9.00	4.25
7/31/2019					8.00									8.00	2.00
8/1/2019					9.00									9.00	2.00
8/2/2019					9.00			10						9.00	3.00
Week 2 Totals					38.00	0.00	5.00	0.00	0.00	0.00	0.00	0.00	0.00	43.00	3.00

Hours Summary

Regular	70.00
Overtime	0.00
Vacation (3V)	13.00
Sick (4S)	0.00
Holiday (2H)	0.00
Comp +	0.00
Comp -	0.00
Admin. Time (1A)	0.00
Winter Closure (1C)	0.00
Total Hours	83.00

I hereby certify that this payroll report is true and correct to the best of my knowledge. Bruce

ountain August 2, 2019 Date:

~

Department Head Signifure:

2 Wk. Total: 83.00

MAPA Grant Total Hrs	Category									
	DR	RC	TS	GA						
2.00	1	0	1	0						
3.25	2	0	1	0.25						
3.00	1	2	0	0						
0,00	0	0	0	0						
3.00	2	0	1	0						
31.28	8.00	2.00	3.00.	0.28						
	DR	RC	TS	GA						
2 00	1	0	1	0						
4 25	2	0	2	0.25						
2,00	1	0	1	0						
2,00	1	0	1	0						
3.00	1	2	0	0						
13.25	16.00	2.00	3:00	0.25						
24.50	12.00	4.00	8.00	0.50						

KEY - MAPA Grant Related Time

DR - Development Review

RC - Regional Coordination of Trans, Planning Effor-

GA - Grant Administration/Project Coordination

PLANNING & BUILDING PAYROLL REPORT - TIME CARE
--

Date	IN	Lunch Leave	Lunch Return	OUT	Regular Hours	Overtime	Vacation	Sick	Holiday	Comp. Time +	Comp. Time -	Admin. Time	Winter Closure	TOTAL	M/ Gr Tota
8/5/2019	1	1 1 1 1 1 1 1 1 1 1 1 1 1 1 1 1 1 1 1	A CENT		0.00	and the second		8.00					0-8-018-0		
8/6/2019					9.00			0.00				_		8.00	1
8/7/2019					8.00									9.00	5
8/8/2019					10.00									10.00	
8/9/2019					6.00									6.00	3
ra Totalu					33.09	0250	0.03	8.00	2 9 92	0 00	0.00	0.00	0.00	41.00	
8/12/2019	14505-53	STATE STATE	CE CERTAIN CONTRACT	15 - 15 - 14 - 14 - 14 - 14 - 14 - 14 -	8.00	4//11			(1) (in (in))					8.00	
8/13/2019					9.50									9.50	
8/14/2019					9.00									9.00	
8/15/2019					1.00		7.00							8.00	
8/16/2019					5.00									5.00	
- 2 Totalia			1.2.2		32.50	0.60	7.001	0.001	0.00	0,00	70,080	9,00	0.001	35.80	1000
												2	Wk. Total:	80.50	1

Hours Summary

Regular	65.50
Overtime	0.00
Vacation (3V)	7.00
Sick (4S)	8.00
Holiday (2H)	0.00
Comp +	0.00
Comp -	0.00
Admin. Time (1A)	0.00
Winter Closure (1C)	0.00
Total Hours	80.50

I hereby certify that this payroll report is true

and correct to the best of my knowledge. Bruce Fountain

ountain August 16, 2019 Date:

-U Department Head Signture

3.00 2 0 1 1775 100.0 DR RC TS 3.00 2 0 1 4.25 2 0 2 2.00 2 0 0 1.00 1 0 0 1.00 1 0 0

DR

1

3

2

1

KEY - MAPA Grant Related Time

DR - Development Review

25.00

RC - Regional Coordination of Trans, Planning Effor

17.00 0.50 7.00

GA - Grant Administration/Project Coordination

TS - Future Trans. Standards & Systems Planning

Category

TS

0

2

1

0

GA

0

0.25

0

0

0

GA

0

0.25

0

0

0

0.50

RC

0

0

0

0.5

Date	IN	Lunch Leave	Lunch Return	Ουτ	Regular Hours	Overtime	Vacation	Sick	Holiday	Comp. Time +	Comp. Time -	Admin. Time	Winter Closure	TOTAL	MAPA Grant Total Hrs	
				14 J. L.	100	First States	A STORESS	C Interest	Network!			1		5007		DR
8/19/2019					2.00			4.00						6.00	1.00	1 1
8/20/2019			1		9.00				l					9.00	6.25	5
8/21/2019					9.00									9.00	1.00	1 1
8/22/2019					8.00									8.00	1.00	1
8/23/2019					8.00		L							8.00	5.00	2
Work & Toble	n - Ca				34.00	6.04	0,00	4.00	0.00	0.00	0.00	0.00	0.00	60.00	15.25	110.0
		and the second second	III. WEIGHT					1572				10.5 1 1	The second	USE		DR
8/26/2019					9.50							ļ ļ		9.50	2.00	2
8/27/2019					8.50									8.50	4.25	3
8/28/2019					9.50									9.50	1.00	0
8/29/2019					9.50				((9.50	4.00	1
8/30/2019					6.00									6.00	1.00	1
Vook 2 Setalo					43.60	0.00	0,00	0.001	0.00	0.00	0,00	18,90	0.06	-teacle		36
												2	Wk. Total:	83.00	12.25	17.00

Hours Summary

Regular	79.00
Overtime	0.00
Vacation (3V)	0.00
Sick (4S)	4.00
Holiday (2H)	0.00
Comp +	0.00
Comp -	0.00
Admin. Time (1A)	0.00
Winter Closure (1C)	0.00
Total Hours	83.00

I hereby certify that this payroll report is true

and correct to the best of my knowledge.

Bruce ountain Date: August 30, 2019

Department Head Signture

DR RC TS GA 0 0 0 5 0 1 0 25 0 0 0 0 0 0 2 1 0 2 DR RC TS GA 2 0 0 0 0 1 0.25 0 1 0 2 1 0 0 0 0

Category

KEY - MAPA Grant Related Time

DR - Development Review

26.50

RC - Regional Coordination of Trans. Planning Effor

GA - Grant Administration/Project Coordination

TS - Future Trans. Standards & Systems Planning

17.00 4.00 5.00 0.50

PLANNING & BUILDING PAYR	COLL REPORT - TIME CARD
--------------------------	--------------------------------

Date	in	Lunch Leave	Lunch Return	ол	Regular Hours	Overtime	Vacation	Sick	Holiday	Comp. Time +	Comp. Time -	Admin. Time	Winter Closure	TOTAL	MAPA Grant Total Hrs		Cat	legory	
the second second second	A Description		1 . I. S	- T	a succession				Contraction and	wind the second	0.	Sale of	and the second	1100		DR	RC	TS	Т
9/2/2019					0.00				8.00				1 T	8.00	0.00	0	0	0	T
9/3/2019					8.50									8.50	3.25	2	0	1	
9/4/2019					8.50	II								8.50	2.00	1	0	1	T
9/5/2019					9.00									9.00	1.00	1	0	0	T
9/6/2019		0			6.00					li				6.00	2.00	1	0	1	T
Yaak 1 Totalk					32.00	0.00	8.001	0,00	5.00	6.00		1. U.G.D	0.00	33.93	8.25	8.00	0.00	15:00	1
		and the second	Para and		- Anna				the country of	Section 1		1 1 1 1 1 1		See 101		DR	RC	TS	Г
9/9/2019					8.00									8.00	1.00	1	0	0	
9/10/2019					9.00						0	l		9.00	4.25	4	0	0	T
9/11/2019					8.00	ļ								8.00	1.00	0	0	1	Γ
9/12/2019					9.00								1	9.00	2.00	1	0	1	1
9/13/2019					9.00									9.00	2.00	1	0	1	
Veex 2 Totals					43.00	0,00	0.08	0.00	602	6.B3	- D.O.	10.00	0.00	43.80	Service Process		14-1-E		10
									-			2	W/k Total	82.00	10.21	7.56	a da	NO.	

Hours Summary

Regular	75.00
Overtime	0.00
Vacation (3V)	0.00
Sick (4S)	0.00
Holiday (2H)	8.00
Comp +	0.00
Comp -	0.00
Admin. Time (1A)	0.00
Winter Closure (1C)	0.00
Total Hours	83.00

I hereby certify that this payroll report is true and correct to the best of my knowledge.



Department Head Signture:

2 Wk. Total: 83.00

MAPA Grant Total Hrs		Category									
	DR	RC	TS	GA							
0.00	0	0	0	0							
3.25	2	0	1	0.25							
2,00	1	0	1	0							
1.00	1	0	0	0							
2.00	1	0	1	0							
18.28	5.05	1221-01	12334	0.25							
	DR	RC	TS	GA							
1.00	1	0	0	0							
4 25	4	0	0	0.25							
1.00	0	0	1	0							
2.00	1	0	1	0							
2.00	1	0	1	0							
19.26	7.00	0.00	3.00	0.26							
18,50	12.00	0.00	6.00	0.50							

KEY - MAPA Grant Related Time

DR - Development Review

RC - Regional Coordination of Trans. Planning Effort

GA - Grant Administration/Project Coordination

PLANNING & BUILDING PAYROLL	REPORT - TIME CARD
-----------------------------	---------------------------

MA Gra Tota	TOTAL	Winter Closure	Admin. Time	Comp. Time -	Comp. Time +	Holiday	Sick	Vacation	Overtime	Regular Hours	OUT	Lunch Return	Lunch Leave	IN	Date
0	8.00	121-00				-	14/1 10/1	8.00		0.00			8-1- (B)40)		9/16/2019
	12.00									12.00					9/17/2019
	9.00						- 11 D P P P P P P P			9.00					9/18/2019
	3.00									3.00					9/19/2019
	4.00									4.00					9/20/2019
	Contraction of the local division of the loc	0.00	0.00	6.00	Q.001	0.00	0.00	a alobi	0.00	28,00					ek 1 (oken
	8.00	11010-	10 10 - 10	III - 305 - U		12-1-1-1-1-1-1-1-1-1-1-1-1-1-1-1-1-1-1-	parce of a d	8.00		0.00	1000	and the second	10 M/2 1	A CHARTER OF THE	9/23/2019
	9.00						_	0.00		9.00					9/24/2019
	9.00				_				-	9.00					9/25/2019
	9.00						_			9.00					9/26/2019
1 1	9.00									9.00					9/27/2019
Particip	44310	0.00	0.00	0.00	6.50	.0.00	0.00	\$ 00	0.00	30.00					ex.2 Touts
1. 22		Wk. Total:													

Hours Summary

Regular	64.00
Overtime	0.00
Vacation (3V)	16.00
Sick (4S)	0.00
Holiday (2H)	0.00
Comp +	0.00
Comp -	0.00
Admin. Time (1A)	0.00
Winter Closure (1C)	0.00
Total Hours	80.00

I hereby certify that this payroll report is true

and correct to the best of my knowledge.

Bruce Fountain September 27, 2019 Date:

Department Head Signate:

KEY - MAPA Grant Related Time

DR - Development Review

RC - Regional Coordination of Trans. Planning Effor

GA - Grant Administration/Project Coordination

Date	IN	Lunch Leave	Lunch Return	OUT	Regular Hours	Overtime	Vacation	Sick	Holiday	Comp. Time +	Comp. Time -	Admin. Time	Winter Closure	TOTAL	MAPA Grant Total Hrs	
9/30/2019			10-2-30-0		9.00	SAUGH DE	Deputies and				1			0.00	0.00	4
10/1/2019					1									9.00	6 00	4
10/2/2019														0.00	0.00	4
10/3/2019					1						_			0.00	0.00	+
10/4/2019														0.00	0.00	+
k 3. Totalet					2.00	0.00	0.00	0.90	0.00	0.00	0.62	\$ 50	0.00	9.00	6.00	ġ
10/7/2019	1				COLUMN TWEE	COENCE ON	Martin State	R Second H	ITEN CELEN	6 20 2		20101	Strattle	0.00	0.00	1
10/8/2019									t{					0.00	0.00	+
10/9/2019														0.00	0.00	t
10/10/2019								_						0.00	0.00	┿
10/11/2019		-												0.00	0.00	t
2 Tothis					0.04	(0.00)	160.0	0.00	0.08	0.60	5:00	0.00	0.00	0.00	0.00	ŧ
							1						Wk, Total:	9.00	0.00	Ì

Hours Summary

Regular	9.00
Overtime	0.00
Vacation (3V)	0.00
Sick (4S)	0.00
Holiday (2H)	0.00
Comp +	0.00
Comp -	0.00
Admin. Time (1A)	0.00
Winter Closure (1C)	0.00
Total Hours	9.00

I hereby certify that this payroll report is true and correct to the best of my knowledge.

Bruce Fountain

Date: September 30, 2019

Department Head Signture

0

KEY - MAPA Grant Related Time

DR - Development Review

RC - Regional Coordination of Trans. Planning Effor

GA - Grant Administration/Project Coordination

Date	IN	Lunch Leave	Lunch Return	Ουτ	Regular Hours	Overtime	Vacation	Sick	Holiday	Comp. Time +	Comp. Time -	Admin. Time	Winter Closure	TOTAL	MAPA Grant Total Hrs	Cat	egory
			100 C 100 C 100 C 100	LAK L					1. 19 29 19	AC SU A	250.3					DR	TS
																	-
	-																-
									<u> </u>								
	_																-
Weck 1 Totals			1. 1. 1. 1. 1. 1. 1. 1. 1. 1. 1. 1. 1. 1	STREET OF	0,00	0.00	0.00	0.00			0.00	0.00					
7/1/2019					8.50		Marken -		0.00	0.69	0.00	0.00	0.00		D DURU C =	0.00	0.00
7/2/2019					9.00									8.50	1.75	1	0.75
7/3/2019	1				8.50	-			<u>├</u> ───┤					9.00	1.25	0.75	1
7/4/2019					- 0.00									8.50	1.75	1	0.75
7/5/2019					9.00				<u>├</u>					0.00	0	0	0
					0.00									9.00	0	0	0
Week 2 Totals					35.00	0.00	0.00	0.00	0.001	0.00	0.00			0.00			
					Amount (Propagation)	W.MM	CO NOT	0.00	0.00	0.00	0.00	0.00	0.00	315.00	412	142.42	2.50
												21	Wk. Total:	35.00	4.75	2.75	2.50

Regular	35.00
Overtime	0.00
Vacation (3V)	0.00
Sick (4S)	0.00
Holiday (2H)	0.00
Comp +	0.00
Comp -	0.00
Admin. Time (1A)	0.00
Winter Closure (1C)	0.00
Total Hours	35.00

I hereby certify that this payroll report is true

and correct to the best of my knowledge. Donna Lynam 7/5/2019 Date:

Department Head Signiture:

KEY - MAPA Grant Related Time

DR - Development Review

Date	IN	Lunch Leave	Lunch Return	OUT	Regular Hours	Overtime	Vacation	Sick	Holiday	Comp. Time +	Comp. Time -	Admin. Time	Winter Closure	TOTAL	MAPA Grant Total Hrs	Cate	egory
7/7/2040	and the state	1000	-	A ALLE		Ser Sand	hard and	1.1.24	PAL STAT	10.5						DR	TS
7/7/2019	-				3.00									3.00	0.5	0.25	0.2
7/8/2019					9.00									9.00	1.25	0.5	0.75
7/9/2019					9.00									9.00	1.25	0.5	0.5
7/10/2019	1				9.00									9.00	1.5	0.75	0.75
7/11/2019		1			9.00									9.00	0.75	0.5	0.25
7/12/2019					8.00									8.00	0.75	0.5	0.25
leek 1 Tolais	2.4.4.4.2.2	1			47.00	0.00	0.00	0.00	0.00	00.0	0.00	0.00	0.00	47.00	6.00	ERCH	2.78
7/15/2019					8.50									0.00 8.50	1	0.5	0.5
7/16/2019					9.50			_		_				9.50	1.25	0.5	0.5
7/17/2019					8.50									8.50	1.20	0.5	0.75
7/18/2019		1			8.00									8.00		0.5	0.5
7/19/2019					8.00									8.00	1	0.75	0.20
eek 2 Totais					42,50	0.00	0.00	0.00	0.00	0.00	0.00	0.00	0.00	42.50	5,25	2.75	2,50
												2	Wk. Total:	89.50	11.25	5.75	5,25

Regular	89.50
Overtime	0.00
Vacation (3V)	0.00
Sick (4S)	0.00
Holiday (2H)	0.00
Comp +	0.00
Comp -	0.00
Admin. Time (1A)	0.00
Winter Closure (1C)	0.00
Total Hours	89.50

I hereby certify that this payroll report is true

and correct to the best of my knowledge. Donna Lynam 7/19/2019 Date:

Department Head Signature:

KEY - MAPA Grant Related Time

DR - Development Review

Date	IN	Lunch Leave	Lunch Return	Ουτ	Regular Hours	Overtime	Vacation	Sick	Holiday	Comp. Time +	Comp. Time -	Admin. Time	Winter Closure	TOTAL	MAPA Grant Total Hrs	Cate	egory
and the second s	and the second	St. march							and the second	1112 22 2	131-13					DR	TS
7/00/0040														0.00			
7/22/2019					8.50									8.50	1.25	0.5	0.7
7/23/2019					8.00									8.00	1.25	0.5	0.5
7/24/2019					9.00									9.00	1.5	0.75	0.7
7/25/2019					9.00									9.00	0.75	0.5	0.2
7/26/2019					9.00			_						9.00	0.75	0.5	0.2
														0.00			
eek 1 Totais			Sale in	1-27	43,50	0.00	0.00	0.00	0.00	0.00	0.00	0.00	0.00	43.50	5.60	2:15	12.5
	-													0.00			
7/29/2019					8.50									8.50	1	0.5	0.5
7/30/2019					8.25									8.25	1.25	0.5	0.75
7/31/2019					8.00									8.00	1	0.5	0.5
8/1/2019					8.00									8.00	1	0.75	0.25
8/2/2019					8.00									8.00		0.5	0.5
cek 2 Totals			21 - 21 - 3H		40.75	0.00	0.00	0.00	0.00	0.00	0,00	0.00	0.00	40.75	5.25	2.75	2.51
												2	Wk. Total:	84.25	10.75	5.50	5.00

Regular	84.25
Overtime	0.00
Vacation (3V)	0.00
Sick (4S)	0.00
Holiday (2H)	0.00
Comp +	0.00
Comp -	0.00
Admin. Time (1A)	0.00
Winter Closure (1C)	0.00
Total Hours	84.25

I hereby certify that this payroll report is true

and correct to the best of my knowledge.

Donna Lynam 8/2/2019 Date:

Department Head Signure:

KEY - MAPA Grant Related Time

DR - Development Review

Date	IN	Lunch Leave	Lunch Return	OUT	Regular Hours	Overtime	Vacation	Sick	Holiday	Comp. Time +	Comp. Time -	Admin. Time	Winter Closure	TOTAL	MAPA Grant Total Hrs	Cat	egoŋ
		and the second second	10000000000		Section Starts			2 9 9 9 9			Sector 1			- Areas		DR	TS
8/5/2019					9,00												
8/6/2019					9.75									9.00	1.5	0.75	-
8/7/2019					8.50									9.75	1.25	1.25	-
8/8/2019					0.00			6.00						8.50	1.5	0.75	0.7
8/9/2019		1	H					0.00						6.00	0	0	0
		1										8.00		8.00	0	0	0
eek 1 Totals		21.23	2003-20	Sec. 3	27.25	0.00	9.00	6.00	0.00	0.00	0.00	90,8	0.00	41.25	4.25	2.75	22
8/12/2019												8.00					
8/13/2019												8.00		8.00	0	0	0
8/14/2019				-	9.75							3.50		3.50	0	0	0
8/15/2019		1			9.00									9.75	2	1.25	0.7
8/16/2019	1			_	8.50									9.00	2	1	1
					0.50									8.50	1.25	0.5	0.7
ak 2 Totals			E and the		27.25	0.00	0.00	0.00	0.00	0.00	0.00	11,50	0.00	3875	525	275	194
		_											Wk. Total:	80.00	9.50	5.50	4 7

Hours Summary

Regular	54.50
Overtime	0.00
Vacation (3V)	0.00
Sick (4S)	6.00
Holiday (2H)	0.00
Comp +	0.00
Comp -	0.00
Admin. Time (1A)	19.50
Winter Closure (1C)	0.00
Total Hours	80.00

I hereby certify that this payroll report is true

and correct to the best of my knowledge. Donna 1 ynam 8/16/2019 Date:

Department Head Signiture:

KEY - MAPA Grant Related Time

DR - Development Review

Date	IN	Lunch Leave	Lunch Return	OUT	Regular Hours	Overtime	Vacation	Sick	Holiday	Comp. Time +	Comp. Time -	Admin. Time	Winter Closure	TOTAL	MAPA Grant Total Hrs	Cat	egory
			10 1 1 1 1 1 1 1 1 1 1 1 1 1 1 1 1 1 1	and Break		Harris I	Several II	asures!	11111		13 - N.S					DR	T
8/19/2019	1				9.75									9.75	1.5	0.75	0.7
8/20/2019					11.50									11.50	1.25	1.75	1
8/21/2019	1				8.00									8.00	0.25	0	0.2
8/22/2019					5.00									5.00	0.25	0	0.2
8/23/2019					8.00									8.00	0.75	0.25	0.
ek 1. Totals			1 10 1 1 1 1 1 1 1 1 1 1 1 1 1 1 1 1 1		42.25	0.00	0.00	0.00	0.00	0.00	0.00	0:00	0.00	42.25	4.00	2.75	2.7
8/26/2019					8.00									8.00	1.25	0.75	0.
8/27/2019					8.50									8.50	1.5	0.75	-
8/28/2019									8.00					8.00	0	0	0
8/29/2019					8.75					1				8.75	1.5	1	0.5
8/30/2019					4.50									4.50	1.25	0.5	0.7
ek 2 Totals			1.0.1.1.5.5.0		29.75	0.00	0.00	0.00	8.00	0.00	0.00		00.00	37.75	5.50	BIOG	2.5
												2	Wk. Total:	80.00	9.50	5.75	5.2

Regular	72.00
Overtime	0.00
Vacation (3V)	0.00
Sick (4S)	0.00
Holiday (2H)	8.00
Comp +	0.00
Comp -	0.00
Admin. Time (1A)	0.00
Winter Closure (1C)	0.00
Total Hours	80.00

I hereby certify that this payroll report is true

and correct to the best of my knowledge. Donna Lynam 8/30/2019 Date:

Department Head Signature:

KEY - MAPA Grant Related Time

DR - Development Review

Date	IN	Lunch Leave	Lunch Return	Ουτ	Regular Hours	Overtime	Vacation	Sick	Holiday	Comp. Time +	Comp. Time -	Admin. Time	Winter Closure	TOTAL	MAPA Grant Total Hrs	Cat	egoŋ
		Contraction of the second	All and a start of the		a state to	1 H A A	S ON REAL		2 NO.33				1			DR	T
9/2/2019					1				8.00					0.00			
9/3/2019					9.50				0.00					8.00	0	0	0
9/4/2019					9.00									9.50	1.25	1.25	0.
9/5/2019		1			9.00			-						9.00	1.75	1.25	0.5
9/6/2019		1			8.00									9.00	1	0.25	
					0.00									8.00	1	0.25	0.7
hek 1 Totals			terres institution		35,50	0.00	0.00	0.00	.8.00	0.00	0.00	0.00	0.00	43.50	5:00	3.00	2.5
9/9/2019					8.50	_								9.50	4.05	0.75	
9/10/2019		1			9.00									8.50	1.25	0.75	-
9/11/2019								8.00	8.00					9.00	1.5	0.75	0.7
9/12/2019		1			8.00			0.00	0.00			· · · · · · · · · · · · · · · · · · ·		16.00	0	0	0
9/13/2019					8.00									8.00	1.25	0.75	0.5
		1			0.00									8.00	1.25	0.5	0.7
iek 2 Totals	and the second				33.50	0.00	0.00	8,00	8.00	0,00	0.00	0.00	.0.00	49,50	5:25	2.75	25
												2	Wk. Total:	93.00	10.25	5.75	5.00

Hours Summary Regular 69.00 Overtime 0.00 Vacation (3V) 0.00 Sick (4S) 8.00 Holiday (2H) 16.00 Comp + 0.00 Comp -0.00 Admin. Time (1A) 0.00 Winter Closure (1C) 0.00 **Total Hours** 93.00

I hereby certify that this payroll report is true

and correct to the best of my knowledge. Donna 1 Lynam 9/13/2019 Date:

Department Head Signture:

KEY - MAPA Grant Related Time

DR - Development Review

Date	IN	Lunch Leave	Lunch Return	OUT	Regular Hours	Overtime	Vacation	Sick	Holiday	Comp. Time +	Comp. Time -	Admin. Time	Winter Closure	TOTAL	MAPA Grant Total Hrs	Cat	egory
	and an array	and the second			Section of the	a set and	101 - 1 - 1 - 1 - 1 - 1 - 1 - 1 - 1 - 1	100	1-22-13		Sec. 1	1000				DR	TS
9/16/2019					8.25									8.25	1	0.5	0.5
9/17/2019					10.25									10.25	1.25	1.25	0.5
9/18/2019					9.00									9.00	1.25	0.5	0.5
9/19/2019					9.00									9.00	1.25	0.5	0.7
9/20/2019					8.00									8.00	0.5	0.25	
k 1 Totals					.44.50	0.00	0.00	0.08	0.00	0.00	0.00	0.00	0.00	44.50	5:00	3.00	2.5
9/23/2019					8.50									8.50		0.5	0.5
9/24/2019					8.75									8.75	1.5	0.75	0.7
9/25/2019					8.00									8.00	0.75	0.5	0.2
9/26/2019					8.50									8.50	1	0.5	0.5
9/27/2019					8.00									8.00	1	0.5	0.5
k 2 Totals			-sengestin	i u secol	41:75	0.00	0:00	0/00	0.00	0.00	0.00	0.00	0.00	41:75	5.25	2016	2.5
												2	Wk. Total:	86.25	10.25	5.75	5.00

Hours Summary Regular 86.25 Overtime 0.00 Vacation (3V) 0.00 Sick (4S) 0.00 Holiday (2H) 0.00 0.00 Comp + Comp -0.00 Admin. Time (1A) 0.00 Winter Closure (1C) 0.00 **Total Hours** 86.25

I hereby certify that this payroll report is true

and correct to the best of my knowledge.

Donna Lynam 9/27/2019 Date:

Department Head Sighture:

KEY - MAPA Grant Related Time

DR - Development Review

Date	IN	Lunch Leave	Lunch Return	OUT	Regular Hours	Overtime	Vacation	Sick	Holiday	Comp. Time +	Comp. Time -	Admin. Time	Winter Closure	TOTAL	MAPA Grant Total Hrs		egory
Courses on second second	Martin -	and the second	12-2-2-2	20.00	And state of	1.1.1.1.1.1	Concernant and	a Theat	1.195.20			1				DR	TS
9/30/2019					8.00									8.00 0.00	1.25	0.75	0.5
														0.00			_
														0.00			
Week 1 Totals	P. C. P. S. S. O. P.	I PRINCE INC.		199-17	8.00	0.00	0,00	0.00	0.00	0.00	0.00	0.00	0.00	8.00	1.25	0.75	0.5
								·						0.00			
														0.00			
														0.00			_
Week 2 Totals		RESCRIPTION OF			0.00	0.00	0.00	0,00	0.00	0.00	0.00	the second se	0.00	0.00	9.00	0.00	0.00
												2	Wk. Total:	8.00	1.25	0.75	0.50

Hours Summary Regular 8.00 Overtime 0.00 0.00 Vacation (3V) 0.00 Sick (4S) Holiday (2H) 0.00 Comp + 0.00 Comp -0.00 Admin. Time (1A) 0.00 Winter Closure (1C) 0.00 **Total Hours** 8.00

I hereby certify that this payroll report is true

and correct to the best of my knowledge. Donna Lynam 9/30/2019 Date:

Department Head Signture:

KEY - MAPA Grant Related Time

DR - Development Review

Fringe Benefit Calculation for Responsible Charge

BRUCE FOUNTAIN

		Estimated hours	Effective
	Annual Salary	worked/year	 Nage rate
5	113,734.00	2080	\$ 54.680

Annual salary=total pay of \$30,618/560 hours=\$54.68/hour x 2080 *Shaded areas to be completed by the LPA

	Insurance Cost (Per Month)	
3 month Average	Health*	\$ 1 944 49
	Dental	\$ 66 51
	Life & AD&D	\$ 5 31
3 mon") sve sre	LTD	\$ 47.70
	Vision	
	Other Insurance Benefits	
-	Insurance Cost/month	\$ 2,064.11

Insurance Cost/hour \$ 11.9083

Workmen's Compensation

Workman's Compensation Insurance - rate = \$.14 per \$100 of wages (rate ÷ \$100 x Wage Rate = \$.05 per hr.)	\$ •
Rate per \$100 of coverage	
Effective Hourly Effective Wage Rate	\$ 54.68
Workman's Compensation Insurance Cost	\$ -

FICA/Medicare (7.65 %)

FICA (6.2 Percent	of Effective Hourly	Wage Rate)	\$	3.3901
-------------------	---------------------	------------	----	--------

Medicare (1.45 Percent of Effective Hourly Wage Rate) \$ 0.7929

Holiday/Vacation/Sick Leave/Personal/Admin Time Off

	Vacation days	-
	Sick Days	÷.
	Pers/Adm. Days	
÷	Holidays	
	Leave days/year	-
	Leave hours/year	-
	Normal Working Hours/day	8.0
	Normal Hours/year	2,089_0
	Adjusted Working Hours/year	2,080.0
	Effective Hourly Wage Rate	\$ 54.68
Holiday/Vacation/Sick Leave	e/Personal/Admin Time Off Cost	\$ -

Pension	
Percent of Effective Wage Rate	6.75%
Pension/Retirement Cost \$	3.6909

Insurance Cost \$11.9083	Work Comp \$0.0000	6.2% FICA \$3.3901	1.45% Medicare \$0.7929	Holiday Vac Sick \$0.0000	Pension/Retirement \$3.6909		fringe/hou \$19.78
er typical expenses r	nay be submitted for re	imbursement as allowe	d under the RC Reimbur	sement guidelines	Effective hourly rate	ç	54.68
			A & Medicare 1830		Fringe benefits per hour	s	19.7822
alth insurance is A	ug, Sep, & Oct premiu				Total hourly rate	s	74.46

% of Fringe benefits 26.57%

Fringe Benefit Calculation for Responsible Charge

_	Annual Salary	Estimated hours worked/year	Effective Wage rate			Insurance Cost (Per Month) Health	\$	
	90,272.00	2080	\$ 43.400			Dental	\$	66 6
-						Life & AD&D	\$	5.3
າກເ	al salarv=total pay o	of \$24,304/560 hours=	\$43,40/hour x 2080		3 month avg.	LTD	\$	23 (
	ided areas to be com					Vision	5	
								-
						Insurance Cost/month		94.970
						Insurance Cost/hour	\$	0.54
						Workmen's Compensation		
		Work	man's Compensation Ins	urance - rate = \$.14 per	r \$100 of wages (rate ÷ \$	\$100 x Wage Rate = \$.05 per hr.)	\$	-
						Rate per \$100 of coverage		-
						ctive Hourly Effective Wage Rate		43.4
					Workmar	's Compensation Insurance Cost	\$	-
						FICA/Medicare (7.65 %)		
					FICA (6.2 Percer	nt of Effective Hourly Wage Rate)	\$	2.69
					Medicare (1.45 Percen	t of Effective Hourly Wage Rate)	\$	0.62
					Holiday/Vac	ation/Sick Leave/Personal/Adm	in T	ime Off
						Vacation days		
						Sick Days		-
						Pers/Adm Days		-
						Holidays	_	
						Leave days/year		-
						Leave hours/year		-
						Normal Working Hours/day		8
						Normal Hours/year		2,080
						Adjusted Working Hours/year		2,080
						Effective Hourly Wage Rate	\$	43.4
				Hol	liday/Vacation/Sick Leav	e/Personal/Admin Time Off Cost	\$	-
						Pension		
						Percent of Effective Wage Rate		6.7.
						Pension/Retirement Cost	\$	2.92
-	_		6.2% 5104	1.45% Medicare	Holiday Vac Sick	Pension/Retirement	Tot	al fringe/h
_	Insurance Cost	Work Comp	6.2% FICA \$2.6908	\$0.6293	\$0.0000	\$2,9295	-	\$6.80
	\$0.5479	\$0.0000	\$2.0908 ambursement as allowed					
ine	er typical expenses n	lay be submitted for re	Total FICA	& Medicare	alex board (1997) and a stand stand (1992).	Effective hourly rate	S	43.
			\$3.3			Fringe benefits per hour		6,79
			30.0	2		Total hourly rate		50.

% of Fringe benefits

13.54%

PERSONNEL	HOURS	EARNINGS	GROSS	STATUTORY DEDUCTIONS Federal State/Local	VOLUNTARY DEDUCTIONS	NETEA	AY 🖌
BAKER,MARK	Reg O/T Hours 3&4 80.00	Reg O/T Earnings 3&4 Earnings 5 2,330.50			157.31 N- P 414HM		
SHANE			2,330.50	210.02 FIT 107.66 NE	1657.81 U CHECK3 104.87 P 414H	Memo] 00.
File: 001020	1			139.67 SS	52,80 H1 HLTHSI 25.00 TP TRNPMT	1	
Dept: 001018				32.67 MED			.00
Rate: 29,1312	80.00 4.00	1,582,40 118,68			114.82 N- P 414HM		
DAWSON, JENNIFER	80.00 4.00	1,382.40 110,00	1,701.08	140,56 FIT 48.81 NE	1305.02 U CHECK3 76.55 P 414H	Memo	E
File: 002225				105.47 SS		0.9924.0525.0	
Dept: 001018				24.67 MED			.00
Rate: 19.7800							
OUNTAIN, BRUCE	7,00 3V	4,312.42			80.00 N- M 401A		
Pile 001874	8.00 45				291.09 N- P 414HM		
Dept: 001018					B0.00 N- Z T457		-
Rate 4312.42			4,312.42	470.78 FIT 242.54 NE	2441.73 U CHECK3 5.00 V CHECK1	Mema	
			1	246.45 SS	150.00 X SAVNG1 194.06 P 414H		_
				57.64 MED	26,20 C4 GOLIFE 19.00 D2 DENTF		.00
					216.52 H4 HLTHFM 101,92 H5 MEDFSA	8	
					54.60 SA AFLPST 5.98 S6 LGLSHD		
					80,00 R7M LINCOL		
GLEASON, RHONDA	53.50	970.49			80.00 N- M 401A		
File: 002129					65.51 N- P 414HM 80.00 N- Z T457	-	
Dept: 001018			070 40	39.30 FIT 17.19 NE	716.09 U CHECK3 43.67 P 414H	Memo	
Rate 18.1400			970.49	60.17 SS	80.00 R8M VOYA	interned in	_
				14.07 MED			.00
JECK,KELLY J	49,50	1,102.20			80.00 N- M 401A		
File: 001928					74.40 N- P 414HM		
Dept: 001018					80.00 N- Z T457	_	
Rate 22,2666			1,102.20	51.88 FIT 21.24 NE	815.16 U CHECK3 49.60 P 414H	Memo	
				68.34 SS	80.00 R8M VOYA		
\sim				15.98 MED			.00
LYNAM,DONNA J		3,423.09			100.00 N- M 401A	-	
File: 001915					231.06 N- P 414HM	-	
Dept: 001018					100.00 N- Z T457 2254.55 U CHECK3 154.04 P 414H	Merno	
Rate 3423.09			3,423.09	410.14 FIT 138.15 NE	19.00 D2 DENTE 25.00 H5 MEDESA	MENIO	
				206.03 SS 48.18 MED	56.04 S1 AFLPRE 11.96 S6 LGLSHD		.00
				40.10 WED	100,00 R8M VOYA	_	
		0.404.00			163.67 N- P 414HM		
NISBET,JEFF M	80.00	2,424.80	2,424.80	208,50 FIT 97,30 NE	1824,38 U CHECK3 109.12 P 414H	Memo	
File: 001984			1,727,00	150.34 SS			
Dept: 001018 Rate: 30,3100				35.16 MED			.00
	343.00 REG	16,145.90 REG 118.68	ол	1,531.18 FIT	12,855.67 TOTAL DEDUCTIONS	7 P	Pays 🗋
DEPT TOTAL	4.00 O/T	is in the second s	EARNINGS 4	976.47 SS			.00
001018	4.00 U/1 15.00 HOURS 3	00 EARNINGS 5 16,264.58		228.37 MED			




SARPY COUNTY


Company Code: 4CT

Service Center : 069

eg O/T 64.00	Hours 3&4 8,00 2H 8.00 3V 8.00 2H 8.00 3V 8.00 2H 8.00 3V	Reg 1,864.40 1,265.92 4,312.42	O/T Earnings 3&4 Earnings 233.05 2H 233.05 3V 158.24 2H 158.24 3V	2,330.50	210.02 FIT 139.67 SS 32.66 MED	State/Local 107.66 NE 43.24 NE	1657.82 U CHECK3 52.80 H1 HLTHSI	157.31 N- P 414HM 104.87 P 414H 25.00 TP TRNPMT 106.81 N- P 414HM 71.21 P 414H	Memo	C
	8.00 3V 8.00 2H 8.00 3V 8.00 2H	1,265.92	233.05 3V 158.24 2H		139,67 SS 32,66 MED 126.96 FIT		52,80 H1 HLTHSI	25,00 TP TRNPMT 106.81 N- P 414HM	Memo	.00
64.00	8.00 2H 8.00 3V 8.00 2H		158.24 2H		139,67 SS 32,66 MED 126.96 FIT		52,80 H1 HLTHSI	25,00 TP TRNPMT 106.81 N- P 414HM	Мето] .01
64.00	8.00 3V 8.00 2H			1,582.40	32,66 MED	43.24 NE		106.81 N- P 414HM		.0
64.00	8.00 3V 8.00 2H			1,582.40	126.96 FIT	43.24 NE	1219 94 U CHECK3			0.
64.00	8.00 3V 8.00 2H			1,582.40		43.24 NE	1219.94 U. CHECK3			
	8.00 3V 8.00 2H			1,582.40		43.24 NE	1219 94 U CHECK3	71 21 P 414U		
	8,00 2H	4,312.42		1,582.40		43.24 NE	1219-94 U CHECK3	71 21 P 414L		
		4,312.42		~	98 11 55		I'L O O O C O O	71.21 1 41417	Memo	1
		4,312.42			30.11.00					
		4,312.42			22.94 MED					.0
								80.00 N- M 401A	4	
								291.09 N- P 414HM		
								80.00 N- Z T457	-	r
				4,312,42	474.96 FIT	243.86 NE	2453.78 U CHECK3	5.00 V CHECK1	Memo	[
					247.63 SS		150.00 X SAVNG1	194,06 P 414H	1	
					57.91 MED		26.20 C4 GOLIFE	216.52 H4 HLTHFM	1	.00
							101.92 H5 MEDFSA	54.60 SA AFLPST	1	
							5,98 56 LGL5HD			_
40.00	5.00 2H	725.60	90.70 2H						-	
	5.00 3V		90.70 3V				_		-	
									110000	
				907.00		15.23 NE		40.82 P 414h	Mento	
							80.00 RBM VOTA			.00
				_	13.15 MED			80.00 N M 4010	1	
20.75	5.00 2H	479.53	115.55 2H	_					-	
									1	
									4	
		670.45		_					1	
25.75		5/3,45		1 168 53	58 21 EIT	23.61 NE	864.73 U CHECK3	52.59 P 414H	Memo	[
				1,000100			80.00 R8M VOYA			
					16.94 MED					.00
		0.400.00						100.00 N- M 401A		
		3,423.09						231.06 N- P 414HM		
	8.00 45							100.00 N- Z T457		_
				3,423.09	412,42 FIT	139.47 NE	2268,50 U CHECK3	154.04 P 414H	Memo	C
	0				207.20 SS		25.00 H5 MEDFSA	56,04 S1 AFLPRE		
					48.46 MED		11.96 S6 LGLSHD	100.00 R8M VOYA		.00
64 00	8 00 214	1 939 84	242.48 2H					163.67 N- P 414HM		
04.00		1,000.04								
	0.00 34			2,424,80	208.50 FIT	97.30 NE	1824.38 U CHECK3	109.12 P 414H	Memo	I
					150.34 SS					
					35.16 MED					.0
	250	14 594 25	REC 00	ол	1.524.30 FD	F	12,755.21 TOTA	L DEDUCTIONS	7 F	Pays [
			1120						1	.0
		.00	Entrange 2 10, 140,14						8	
2	278.50 94.00	5.00 3V 0.75 5.00 2H 5.75 8.00 2H 8.00 4S	5.00 3V 5.00 3V 0.75 5.00 2H 479.53 5.75 573.45 5.75 573.45 5.75 573.45 4.00 8.00 2H 3,423.09 8.00 4S 4.00 8.00 2H 1,939.84 8.00 3V 278.50 REG 14,584.25 1,564.49 94.00 HOURS 3 ,00	5.00 3V 90.70 3V 0.75 5.00 2H 479.53 115.55 2H 5.75 573.45 573.45 573.45 573.45 4.00 8.00 2H 1,939.84 242.48 2H 8.00 2H 1,939.84 242.48 2H 278.50 REG 14,584.25 REG .00 .00 O/T 1,564.49 EARNINGS 3 .00 94.00 HOURS 3 .00 EARNINGS 5 16,148.74	5.00 3V 90.70 3V 907.00 907.00 0.75 5.00 2H 479.53 115.55 2H 5.75 573.45 1,168.53 8.00 2H 3,423.09 3,423.09 8.00 2H 1,939.84 242.48 2H 8.00 2H 1,939.84 242.48 2H 8.00 3V 2,424.80 2,424.80 278.50 REG 14,584.25 REG .00 O/T 94.00 HOURS 3 .00 EARNINGS 3 .00 EARNINGS 4 94.00 HOURS 3 .00 EARNINGS 5 16,148.74 GROSS	5.00 3V 90.70 3V 5.00 3V 907.00 33.23 FIT 56.24 SS 13.15 MED 0.75 5.00 2H 479.53 115.55 2H 5.75 573.45 1,168.53 58.21 FIT 72.45 SS 16.94 MED 8.00 2H 3,423.09 3,423.09 8.00 2H 1,939.84 242.48 2H 4.00 8.00 2H 1,939.84 242.48 2H 4.00 8.00 2H 1,939.84 242.48 2H 207.20 SS 48.46 MED 278.50 REG 14,584.25 REG .00 O/T 1,524.30 FIT 278.50 REG 14,584.25 REG .00 O/T 1,524.30 FIT 150.34 S .00 EARNINGS 3 .00 EARNINGS 4 .00 277.22 MED	5.00 3V 90.70 3V 907.00 33.23 FIT 15.23 NE 907.00 56.24 SS 13.15 MED 0.75 5.00 2H 479.53 115.55 2H 1 5.75 573.45 115.55 2H 1 1 168.53 58.21 FIT 23.61 NE 5.75 573.45 1,168.53 58.21 FIT 23.61 NE 8.00 2H 3,423.09 24 48.46 MED 207.20 SS 44.00 8.00 2H 1,939.84 242.48 2H 208.50 FIT 97.30 NE 150.34 SS 35.16 MED 150.34 SS 35.16 MED 278.50 REG 14,584.25 REG .00 OT 1,524.30 FIT 97.30 NE 150.34 SS 35.16 MED 150.34 SS 35.16 MED 150.34 <	Image: state of the s	0.00 5.00 2H 725.60 90.70 2H 2H 80.00 N M 401A 5.00 3V 90.70 3V 1	0.00 5.00 2H 725.60 90.70 2H 0.00 80.00 N M 401A 5.00 3V 0.00 3V 0.00 3V 0.00 80.00 N M 401A 0.00 5.00 3V 0.00 3V 0.00 80.00 N 2 7457 0.00 75 5.00 2H 479.53 115.55 2H 0.00 80.00 N M 401A 0.75 5.00 2H 479.53 115.55 2H 0.00 80.00 N M 401A 5.75 573.45 116.53 58.21 FIT 23.61 86.73 U CHCK3 52.59 P 414H 8.00 723.45 1.166.53 58.21 FIT 23.61 86.73 U CHCK3 52.59 P 414H 8.00 74 3.423.09 1.166.53 58.21 FIT 23.61 NE 231.06 P 414H 8.00 74 3.423.09 1.166.53 58.21



PERSONNEL	HOURS Reg O/T	Hours 3&4	EARNINGS Reg	O/T Earnings	384 Earnings 5	GROSS	STATUTORY DEDL	State /Local	VOLUNTAR	AY DEDUCTI	ONS	NET P	AY S
AKER,MARK SHANE	24.00	56.00 3V	713,13	1,663.97		2,377,10	219.81 FIT	110.60 NE	1686,03	J CHECK3	160.45 N- P 414HM	Memo	
File: 001020 Dept: 001018							142,55 SS 33.34 MED		52.80 H		25.00 TP TRNPMT	Pacific Fire	.0
Rate: 29.7138	77.25	2,75 4S	1,558.57	55.48	3 45						108,95 N- P 414HM	+	
File: 002225 Dept: 001018 Rate: 20,1756		2.10 40	1,000101			1,614_05	130.59 FIT 100.07 SS 23.40 MED	44.73 NE	1242.63 (J CHECK3	72.63 P 414H	Memo	.0
OUNTAIN,BRUCE			4,398.67			1			-		80.00 N- M 401A		
File: 001874			1,000,01								296.91 N- P 414HM		
Dept: 001018											80.00 N- Z T457		
Rate 4398.67						4,398.67	488.90 FIT 251.80 SS 58.89 MED	248.27 NE		J CHECK3 (SAVNG1	5.00 V CHECK1 197.94 P 414H 19.00 D2 DENTF	Memo	.0
							20.09 WIED		216.52 H4 54,60 S/ 80,00 R7I	4 HLTHFM A AFLPST	101,92 H5 MEDFSA 5,98 S5 LGLSHD		.0
LEASON, RHONDA	40,00	10,00 4S	740,11	185,03	45						80,00 N- M 401A		
File 002129	40.00	10,00 43	740.11	100,00	40				-		62.45 N- P 414HM	1	
Dept: 001018											80.00 N- Z T457	1	
Rate: 18.5028						925.14	34.97 FIT 57.35 SS	15.79 NE	681.99 L 80.00 R8		41.63 P 414H	Memo	
							13.41 MED						.01
ECK,KELLY J	58.25		1,373.08								80,00 N- M 401A	-	
File: 001928											92.68 N- P 414HM	-	
Dept: 001018 Rate: 23,5722						1,373.08	78.37 FIT 85.13 SS	33.20 NE	1014.68 U 80.00 R8M		80,00 N- Z T457 61.79 P 414H	Memo	
							19.91 MED						.0
YNAM,DONNA J			3,491.55								100.00 N- M 401A	4	
File: 001915											235.68 N- P 414HM	-	
Dept. 001018 Rate: 3491.55						3,491.55	417.98 FIT 210.28 SS	142.69 NE	2302.30 U 19.00 D2 56,04 S1	DENTE	100.00 N- Z T457 157 12 P 414H 25.00 H5 MEDFSA 11.96 S6 LGLSHD	Memo	.0
							49.18 MED		100.00 R8M		11.50 00 202010		
	80.00		2,473,30								166.95 N- P 414HM		
ISBET,JEFF M File: 001984 Dept: 001018 Rate: 30,9162	80,00		2,473.30			2,473.30	214.06 FIT 153.34 SS 35.86 MED	100.36 NE	1858.38 U	CHECK3	111.30 P 414H	Merno	.0
DEPT TOTAL 001018	68.75	REG O/T HOURS 3 HOURS 4		REG EARNINGS 3 EARNINGS 5	.00 C .00 E 16,652.89 C	ARNINGS 4	1,584.68 FIT 1,000.52 SS 233.99 ME 695.64 ST/	D	13, 138	.06 TOTAL	DEDUCTIONS	7 P	Рауб [.04




 Batch
 5957-069
 Period Ending
 07/20/2019
 Week
 31

 Service Center
 069
 Pay Date
 08/02/2019
 Page
 36

PERSONNEL	HOURS	EARNINGS	GROSS	STATUTORY DEDUCTIONS	VOLUNTARY DEDUCTIONS	NET PAY
AKER,MARK	Reg O/T Hours 3&4 80.00	Reg O/T Earnings 384 Earnings 5 2,377,10 1,330,00 7L		Federal State/Local	160,45 N- P 414HM	06.00-000
SHANE File: 001020 Dept: 001018 Rate: 29,7138			3,707.10	512.41 FIT 202.41 NE 225.02 SS 52.63 MED	2529.86 U CHECK3 106.97 P 414H 52.80 H1 HLTHSI 25.00 TP TRNPMT	Merno .D
AWSON, JENNIFER	80.00	1,614.05			108.95 N- P 414HM	
L File: 002225 Dept: 001018 Rate: 20,1756			1,614.05	130.59 FIT 44.73 NE 100.07 SS 23.41 MED	1242.62 U CHECK3 72.63 P 414H	Метю.0
OUNTAIN, BRUCE	13.00 3V	4,398.67			296,91 N- P 414HM	
File: 001874 Dept 001018 Rate: 4398.67			4,398.67	493.08 FIT 249.59 NE 252.97 SS 59.16 MED	80.00 N- Z T457 2505.71 U CHECK3 5.00 V CHECK1 150.00 X SAVNG1 197.94 P 414H 26.20 C4 GOLIFE 216.52 H4 HLTHFM 101.92 H5 MEDFSA 54.60 SA AFLPST 5.98 S6 LGLSHD 80.00 R7M <lincol< td=""></lincol<>	Memo I
LEASON, RHONDA	45.00 5.00 4S	832.63 92.51 4S			62,45 N- P 414HM	
File: 002129 Dept: 001018 Rate: 18.5028			925.14	34.97 FIT 15.79 NE 57.36 SS 13.42 MED	80.00 N- Z T457 681.97 U CHECK3 41.63 P 414H 80.00 RBM VOYA	Memo (
ECK,KELLY J	44.75 5.00 3V	1,054.86 117.86 3V			79.16 N- P 414HM	
File: 001928 Dept: 001018 Rate: 23,5722			1,172.72	58.61 FIT 23.81 NE 72.71 SS 17.01 MED	80.00 N- Z T457 867.81 U CHECK3 52.77 P 414H 80.00 R8M VOYA	Merno [
YNAM,DONNA J		3,491.55			235.68 N- P 414HM	
File: 001915 Dept 001018 Rate: 3491.55			3,491.55	420.26 FIT 144.01 NE 211.45 SS 49.45 MED	100.00 N- Z T457 2316.26 U CHECK3 157.12 P 414H 25.00 H5 MEDFSA 56.04 S1 AFLPRE 11.96 S6 LGLSHD 100.00 R8M VOYA	Memo [
ISBET,JEFF M	80.00	2,473.30			166,95 N- P 414HM	
File: 001984 Dept: 001018 Rate: 30.9162			2,473.30	214.06 FIT 100.36 NE 153.35 SS 35.86 MED	1858.37 U CHECK3 111.30 P 414H	Memo l
DEPT TOTAL 001018	329.75 REG .00 O/T 23.00 HOURS 3 .00 HOURS 4	16,242.16 REG .00 1,540.37 EARNINGS 3 .00 .00 EARNINGS 5 17,782.53	EARNINGS 4	1,863.98 FIT 1,072.93 SS 250.94 MED 780.70 STATE	13,813.98 TOTAL DEDUCTIONS	7 Pays [.01
IOURS ANALYSIS:	18.00		IS SICK			
EARNINGS ANALYSIS:	117.86		z T457	1,330.00 7L	LONGVI	
MEMO ANALYSIS: STATUTORY DED. ANA						



PERSONNEL	HOURS		EARNINGS	Ded Former	GROSS	STATUTORY DEDL		VOLUNTARY DEDUCTI	ONS	NET PA	
BAKER,MARK	80.00 O/T H	ours 3&4	Reg 0/ 2.377.10	Earnings 3&4 Earnings 5	al notes and	Federal	State/Local		160.45 N- P 414HM	-	Y/
SHANE File: 001020 Dept. 001018	80.00		2.377.10		2,377.10	231,43 FIT 145,83 SS 34,10 MED	114.08 NE	1719.69 U CHECK3 25.00 TP TRNPMT	106.97 P 414H	Memo] .00
Rate 29.7138	70.00	40.00.40	1 412 20	201.76 45					108.95 N- P 414HM		
DAWSON, JENNIFER L File: 002225	7000	10.00 4S	1,412,29	201.70 45	1,614.05	130.59 FIT 100.07 SS	44.73 NE	1242,63 U CHECK3	72.63 P 414H	Мето	D
Dept. 001018 Rete 20:1766						23.40 MED					
FOUNTAIN,BRUCE		7.00 3V						80,00 M- ML LINC	80.00 N- M 401A	1	
File: 001874		8.00 4S							296.91 N- P 414HM 80.00 N- Z T457	-	
Dept: 001018									80,00 N- ML LINC	-	
Rate 4398.67			4,398.67							1	
			1,000,01		4,398.67	540.71 FIT	264.63 NE	2723.78 U CHECK3	5.00 V CHECK1	Memo	[
						266,40 SS		150.00 X SAVNG1	197.94 P 414H		
						62.31 MED	E	101.92 H5 MEDFSA 80.00 R7M LINCOL	5 98 S6 LGLSHD		.00
GLEASON, RHONDA	54.00		999.15					80.00 M- MVVOYA	80.00 N- M 401A		
File: 002129									67.44 N- P 414HM	4	
Dept: 001018									B0.00 N- Z T457	-	
Rate: 18.5028					000.45	12.04.517	48.07.115	737.64 U CHECK3	80.00 N- MV VOYA 44.96 P 414H	Memo	C
					999.15	42.04 FIT 61.95 SS	18.07 NE	80.00 R8M VOYA	44.50 7 41411	Mento	
						14.49 MED					.00
JECK,KELLY J	46.25	5.00 4S	1,090.21	117.86 4S				80.00 M- MVVOYA	80.00 N- M 401A		
File: 001928	10120				·				81.54 N- P 414HM	4	
Dept: 001018									80.00 N- Z T457		
Rate: 23,5722									80.00 N- MV VOYA	-	
					1,208.07	61.99 FIT	25.47 NE	893.84 U CHECK3	54.36 P 414H	Memo	
						74.90 SS 17.51 MED		80,00 R8M VOYA			.00
						TT.ST MED		100.00 M- MVVOYA	100.00 N- M 401A		
LYNAM, DONNA J		19.50 2A						100.00 10- 100 0014	235.68 N- P 414HM	1	
File 001915		6.00 4S							100.00 N- Z T457	1	
Dept: 001018					1				100.00 N- MV VOYA		
Rate: 3491,55			3,491.55								-
					3,491.55	426,99 FIT	147.90 NE	2357.39 U CHECK3	157.12 P 414H	Memo	C
						214.93 SS		25.00 H5 MEDFSA	11,96 S6 LGLSHD		
						50.26 MED		100.00 R8M VOYA			.00
NISBET, JEFF M	72,00	8.00 3V	2,225.97	247.33 3V				J	166.95 N- P 414HM	-	г
File: 001984					2,473.30	214.06 FIT	100.36 NE	1858.38 U CHECK3	111.30 P 414H	Memo	
Dept: 001018						153.34 SS					
Rate: 30.9162						35.86 MED		1		1.	.,00



PERSONNEL	HOURS		EARNINGS	OUT Forming 204 Forming	GROSS	STATUTORY DEDU Federal	ICTIONS State/Local	VOLUNTARY DEDUCT	IONS	NET PA	Y Z
BAKER,MARK	Reg O/T 63.00	Hours 3&4 17.00 4S	Reg 1.871.97	O/T Earnings 3&4 Earnings 5 505.13 4S	A the Arrent	rederat	State/Local		160,45 N- P 414HM	a	
SHANE File: 001020 Dept: 001018 Rate: 29.7138	03.00	11.00 40	1,011,01		2,377.10	219.81 FIT 142.56 SS 33.34 MED	110.60 NE	1686.02 U CHECK3 52.80 H1 HLTHSI	106.97 P 414H 25.00 TP TRNPMT	Merno	.00
DAWSON, JENNIFER	53.00	27.00 4S	1,069,31	544.74 4S					108.95 N- P 414HM		
L File: 002225 Dept: 001018 Rate: 20, 1256					1,614.05	130.59 FIT 100.07 SS 23.41 MED	44.73 NE	1242_62 U CHECK3	72.63 P 414H	Memo	.00
FOUNTAIN, BRUCE		4,00 45	4,398.67						80.00 N- M 401A		
File: 001874									296.91 N- P 414HM		
Dept: 001018	0								80.00 N- Z T457		
Rate: 4398.67									80.00 N- ML LINC	1.	
					4,398.67	506.11 FIT 256.65 SS 60.02 MED	253.70 NE	2543,27 U CHECK3 150.00 X SAVNG1 26.20 C4 GOLIFE 190.44 H2 HLTHEC	5.00 V CHECK1 197.94 P 414H 19.00 D2 DENTF 52.16- H4 HLTHFM	Memo	.00
								101.92 H5 MEDFSA 5.98 S6 LGLSHD	54.60 SA AFLPST 80.00 R7M LINCOL		_
GLEASON,RHONDA	60.00		1,110.17						80.00 N- M 401A	-	
File: 002129 Dept: 001018									74.94 N- P 414HM	4	
				3					80.00 N- Z T457 80.00 N- MV VOYA		
Rate: 18,5028					1,110.17	52.64 FIT 68.83 SS	21,48 NE	821.17 U CHECK3 80.00 R8M VOYA	49.96 P 414H	Memo	
						16.09 MED					.00
JECK,KELLY J	47,75	2,25 45	1,125,57	53.04 4S					80,00 N- M 401A		
File: 001928									79.56 N- P 414HM	4	
Dept: 001018									80.00 N- Z T457	-	
Rate: 23 5722					1,178,61	59.17 FIT	24.08 NE	872.16 U CHECK3	80.00 N- MV VOYA 53.04 P 414H	Memo	
						73.07 SS 17.09 MED		80.00 R8M VOYA			.00
LYNAM, DONNA J		8.00 1R	3,491.55						500.00 N- M 401A		
File: 001915			1						235,68 N- P 414HM	-	
Dept: 001018									500,00 N- Z T457	-	
Rate: 3491.55								1070 04 11 01/50/10	500.00 N- MV VOYA	Marrie	
					3,491.55	369.98 FIT 210.27 SS	114.96 NE	1978.04 U CHECK3 19.00 D2 DENTF 56.04 S1 AFLPRE	157.12 P 414H 25.00 H5 MEDFSA 11.96 S6 LGLSHD	Memo	.00
						49.18 MED		500,00 R8M VOYA	11.55 GO LOCOND		
			0.170.00						166.95 N- P 414HM		
NISBET, JEFF M File 001984	80.00		2,473.30		2,473.30	214.06 FIT 153.35 SS	100.36 NE	1858.36 U CHECK3	111.30 P 414H	Мето	
Dept: 001018					1	35.87 MED				1	.00



PERSONNEL	HOURS		EARNINGS	Earnings 3&4 Earnings 5	GROSS	STATUTORY DEDU	State/Local	VOLUNTAR	RY DEDUCTIO	200	NET PA	
	and the second se	Hours 3&4 8,00 2H	Reg 0/1 2,139.39	237,71 2H	6(388)	* Guora	otate/Local	101.75.101.000 and		160.45 N- P 414HM	19W 00000	- (1 + 4 V
BAKER,MARK	72.00	0.00 ZH	2,133,33	231,11 20	2,377.10	219.81 FIT	110,60 NE	1686,03	J CHECK3	106.97 P 414H	Memo	C .00
SHANE					2,511.10	142.55 SS	110.00 112		1 HLTHSI	25.00 TP TRNPMT		
File: 001020						33.34 MED		02.00 11				.00
Dept: 001018						JO, ON MILD						
Rate: 29,7138										110.18 N- P 414HM	+	
DAWSON, JENNIFER	24.00		502.56							110,10 N- F 4140M		
L												
File: 002225												
Dept: 001018												
Rate: 20,9400											-	
Dept: 001018	42.00	8.00 2H	847.38	161.40 2H							1	
Rate: 20.1756		6.00 4S		121.05 4S	1,632,39	132,69 FIT	45.59 NE	1255.77 0	L CHECK3	73.46 P 414H	Memo	C
					1,032,39	101.21 SS	40.00 NE	1.200.11	5 51120110		100000000	-
						23.67 MED						.0
						23.07 MED				80.00 N- M 401A		
FOUNTAIN, BRUCE		8.00 2H	4,398.67							296,91 N- P 414HM		
File: 001874										80.00 N- Z T457	-	
Dept: 001018										80,00 N- ML LINC	-	
Rate: 4398.67						100.00.00	051 10 115	2522.24		5.00 V CHECK1	Memo	C
					4,398.67	498.82 FIT	251.40 NE	150.00		197,94 P 414H	Mend	
						254.59 SS			4 GOLIFE	190.44 H2 HLTHEC		.00
						59.54 MED				54.60 SA AFLPST		.00
								1	5 MEDFSA	80.00 R7M LINCOL		
								5.96 5	6 LGLSHD			
GLEASON, RHONDA	39.00	5,00 2H	721.61	92,51 2H						80.00 N- M 401A	-	
File: 002129		6.00 3V		111.02 3V						62.45 N- P 414HM	-	
Dept: 001018										80.00 N- Z T457	-	
Rate: 18.5028										80.00 N- MV VOYA	-	Ľ
					925,14	34,97 FIT	15.79 NE	681,97 l		41.63 P 414H	Memo	L
2						57.36 SS		80.00 R8	Μ VOYA			
					· · · · · · · · · · · · · · · · · · ·	13.42 MED					<u> </u>	.00
JECK,KELLY J	42.25	5,00 2H	995.93	117.86 2H						80.00 N- M 401A	-	
File: 001928	76120	2.75 3V		64.82 3V						79.56 N- P 414HM	_	
Dept: 001018										80.00 N- Z T457	-	
Rate: 23,5722										80.00 N- MV VOYA	-	г
1100. 20,0122					1,178.61	59.17 FIT	24,08 NE	872.15 U		53.04 P 414H	Memo	E
						73.08 SS		80,00 R8	M VOYA			
						17.09 MED						.00
		8.00 2H	3,491.55							40.00 N- M 401A		
LYNAM, DONNA J		8.00 45	3,101.00							235,68 N- P 414HM	_	
		0,00 40								500.00 N- Z T457	-	
Dept: 001018										40.00 N- MV VOYA	-	,
Rate: 3491.55					3,491.55	372.26 FIT	116.21 NE	1992.06 U	J CHECK3	157.12 P 414H	Mema	6
						211,45 SS		25,00 H	5 MEDFSA	56.04 S1 AFLPRE		
					1	49.45 MED		11 96 S	6 LGLSHD	500,00 R8M VOYA		.00



SARPY COUNTY, NEBRASKA **2018 FY GIS TRANSPORTATION GRANT** AGREEMENT #2060310002 7/1/19-6/30/20

	# GRANT	_	HOURLY	ł	TOTAL HOURLY			
EMPLOYEE	HOURS		RATE		COST	GRANT		MATCH
HERBERT	1.75	\$	56.33	\$	98.58	\$ 70% 69.01	\$	30%
KRIENER	0	\$	44.49	Ψ \$		 - 09.01	Ф \$	29.57
LAMPE	134.25	\$	35.97	\$	4,828.97	\$ 3,380.28	Ŝ	1,448.69
NELSEN	210	\$	34.45	\$	7,234.50	\$ 5,064.15	\$	2,170.35
TOTAL DIRE	CT LABOR			\$	12,162.05	\$ 8,513.44	\$	3,648.61

EMPLOYEE	# GRANT HOURS	 RINGE R HOUR	ļ	<u>TOTAL</u> FRINGE COST	GRANT	N	MATCH
					70%		30%
HERBERT	1.75	\$ 19.0700	\$	33.37	\$ 23.36	S	10.01
KRIENER	0	\$ 19.2400	\$	-	\$ -	Ŝ	
LAMPE	134.25	\$ 5.5900	\$	750,46	\$ 525.32	Ŝ	225.14
NELSEN	210	\$ 10.1400	\$	2,129.40	\$ 1,490.58	\$	638.82
TOTAL OVER	RHEAD		\$	2,913.23	\$ 2,039.26	\$	873.97

% OF FRINGE BENEFITS

23.953%

GRAND TOTAL

<u>\$15,075.28</u> <u>\$10,552.70</u> <u>\$4,522.58</u>

GIS GRANT	Award	٨	Aatch
	\$ 31,715.0	0\$	13,592.00
1st Qtr	\$ 10,552.7	0\$	4,522.58
2nd Qtr	S -	\$	
3rd Qtr	S -	Ś	20
4th Qtr	\$ -	\$	S.
Remaining Balance	\$ 21,162.3	0\$	9,069.42



Sarpy County Information Systems IZIO Golden Gate Drive Sulte II28 PapIllion, Nebraska 68046

> 402 . 593 . 2925 www.sarpy.com

To: Greg Youell, MAPA Director Subject: Sarpy County GIS Quarterly Report – FY2020 Date: September 30, 2019

Sarpy GIS has been continuing efforts to develop transportation, address, land/property record, and administrative data sets for the county and cities. Participation in the regional transportation projects has proven to benefit the metro area and individual agencies involved. Sarpy County remains committed to furthering the technology, standards, and initiatives that benefit the region.

Transportation planning related GIS activities from the last quarter:

GIS Data Development & Maintenance – 25% complete

- Updates to the transportation GIS datasets to reflect the current infrastructure
- Updates of asset management and work order system datasets
- Traffic data updates
- Updates to the parcel, zoning & land use datasets
- First quarter data updates completed a geodatabase has been made accessible to MAPA for download

Natural Resources Inventory (NRI) - 5% complete

- Still in initial phase of gathering available resources & adding to data portal
- Supplemental NRI-focused data will be developed at the regional level

Regional Data Portal – 10% complete

 Sarpy has finished configuration of the existing county data items within the regional portal

Sarpy County GIS looks forward to continuing its relationship with MAPA in our effort to develop quality and reliable geospatial Information throughout the metro region. If you have any questions or feedback, please contact me via email at eric@sarpy.com or telephone at 593-2274.

in Healt

Eric Herbert GIS Coordinator

	Decimal Hours
Chris Nelsen	210
Nikki Lampe	134.252
Eric Herbert	1.75

Calley Privatellares		1. S. S. 1995	Macinial	Galler de		
Date/Time	Project MAPA - Transportation	Who	Low and a province	Hours M	linutes Task List	Task
07/01/2019 2:55 AM		Chris Nelsen	7	7	0 Data Maintenance	Land Records
07/01/2019 8:30 AM		Nikki Lampe	3	3	0 Data Maintenance	Streets & Addressing
07/01/2019 1:00 PM		Nikki Lampe	3.717	3	43 Data Maintenance	Streets & Addressing
07/02/2019 2:56 AM		Chris Nelsen	7	7	0 Data Maintenance	Land Records
07/02/2019 8:34 AM		Nikki Lampe	2.933	2	56 Data Maintenance	Streets & Addressing
07/02/2019 1:14 PM		Nikki Lampe	3.45	3	27 Data Maintenance	Streets & Addressing
07/03/2019 2:56 AM		Chris Nelsen	7	7	0 Data Maintenance	Land Records
07/03/2019 8:30 AM	•	Nikki Lampe	3.5	3	30 Data Maintenance	Streets & Addressing
07/03/2019 1:28 PM		Nikki Lampe	3.233	3	14 Data Maintenance	Streets & Addressing
07/05/2019 8:32 AM		Nikki Lampe	3.467	3	28 Data Maintenance	Streets & Addressing
07/05/2019 1:31 PM		Nikki Lampe	3.183	3	11 Data Maintenance	Streets & Addressing
07/08/2019 2:56 AM		Chris Nelsen	7	7	0 Data Maintenance	Land Records
07/08/2019 8:37 AM		Nikki Lampe	3.383	3	23 Data Maintenance	Streets & Addressing
07/08/2019 1:37 PM	Planning Grant MAPA - Transportation	Nikki Lampe	3.05	3	3 Data Maintenance	Streets & Addressing
07/09/2019 2:56 AM	Planning Grant MAPA - Transportation	Chris Nelsen	7	7	0 Data Maintenance	Land Records
07/09/2019 8:03 AM	I Planning Grant MAPA - Transportation	Nikki Lampe	3.45	3	27 Data Maintenance	Streets & Addressing
07/09/2019 1:14 PM	l Planning Grant MAPA - Transportation	Nikki Lampe	3.35	3	21 Data Maintenance	Streets & Addressing
07/10/2019 2:56 AM	I Planning Grant MAPA - Transportation	Chris Nelsen	7	7	0 Data Maintenance	Land Records
07/10/2019 8:22 AN	I Planning Grant MAPA - Transportation	Nikki Lampe	2.633	2	38 Data Maintenance	Streets & Addressing
07/10/2019 1:08 PM	MAPA - Transportation	Nikki Lampe	3.367	3	22 Data Maintenance	Streets & Addressing
07/11/2019 2:56 AM	MAPA - Transportation	Chris Nelsen		7	0 Data Maintenance	Land Records
07/11/2019 8:20 AN	MAPA - Transportation	Nikki Lampe	3.167	3	10 Data Maintenance	Streets & Addressing
07/11/2019 1:30 PM	MAPA - Transportation	Nikki Lampe	3.1	3	6 Data Maintenance	Streets & Addressing
07/12/2019 2:56 AN	MAPA - Transportation	Chris Nelsen		7	0 Data Maintenance	Land Records
07/12/2019 8:03 AN	MAPA - Transportation	Nikki Lampe	2.95	2	57 Data Maintenance	Streets & Addressing
07/12/2019 12:25 PM	MAPA - Transportation	Nikki Lampe	4.233	4	14 Data Maintenance	Streets & Addressing
07/15/2019 8:08 AN	MAPA - Transportation	Nikki Lampe		3	52 Data Maintenance	Streets & Addressing
07/15/2019 1:25 PM	MAPA - Transportation	Nikki Lampe		3	15 Data Maintenance	Streets & Addressing
07/16/2019 8:09 AN	MAPA - Transportation			3	21 Data Maintenance	Streets & Addressing
07/16/2019 1:03 PN	MAPA - Transportation			3	34 Data Maintenance	Streets & Addressing
07/17/2019 2:56 AN	MAPA - Transportation				0 Data Maintenance	Land Records
07/17/2019 8:03 AN	MAPA - Transportation				27 Data Maintenance 0 Data Maintenance	Streets & Addressing
07/17/2019 1:00 PN	r Flanning Grant	Nikki Lampe	4	4	v Data Maintenance	Succes & Audressing

···· · · ·					
MAPA - Transportation 07/18/2019 2:57 AM Planning Grant	Chris Nelsen	7	7	0 Data Maintenance	Land Records
MAPA - Transportation 07/18/2019 8:10 AM Planning Grant MAPA - Transportation	Nikki Lampe	3.333	3	20 Data Maintenance	Streets & Addressing
07/18/2019 1:08 PM Planning Grant MAPA - Transportation	Nikki Lampe	3.567	3	34 Data Maintenance	Streets & Addressing
07/19/2019 2:57 AM Planning Grant MAPA - Transportation	Chris Nelsen	7	7	0 Data Maintenance	Land Records
07/19/2019 8:08 AM Planning Grant MAPA - Transportation	Nikki Lampe	3.867	3	52 Data Maintenance	Streets & Addressing
07/19/2019 1:07 PM Planning Grant MAPA - Transportation	Nikki Lampe	3.567	3	34 Data Maintenance	Streets & Addressing
07/22/2019 8:04 AM Planning Grant MAPA - Transportation	Nikki Lampe	3.433	3	26 Data Maintenance	Streets & Addressing
07/22/2019 1:05 PM Planning Grant MAPA - Transportation	Nikki Lampe	3,433	3	26 Data Maintenance	Streets & Addressing
07/23/2019 8:05 AM Planning Grant MAPA - Transportation	Nikki Lampe	3.417	3	25 Data Maintenance	Streets & Addressing
07/23/2019 1:07 PM Planning Grant MAPA - Transportation	Nikki Lampe	3.517	3	31 Data Maintenance	Streets & Addressing
07/29/2019 2:55 AM Planning Grant MAPA - Transportation	Chris Nelsen	7	7	0 Data Maintenance	Land Records
07/29/2019 2:57 AM Planning Grant MAPA - Transportation	Chris Nelsen	7	7	0 Data Maintenance	Land Records
07/30/2019 2:55 AM Planning Grant MAPA - Transportation	Chris Nelsen	7	7	0 Data Maintenance	Land Records
07/30/2019 2:58 AM Planning Grant MAPA - Transportation	Chris Nelsen	7	7	0 Data Maintenance	Land Records
07/31/2019 2:55 AM Planning Grant MAPA - Transportation	Chris Nelsen	7	7	0 Data Maintenance	Land Records
08/01/2019 2:55 AM Planning Grant MAPA - Transportation	Chris Nelsen	7	7	0 Data Maintenance	Land Records
09/03/2019 4:47 AM Planning Grant MAPA - Transportation	Chris Nelsen	7	7	0 Data Maintenance	Land Records
09/04/2019 8:11 AM Planning Grant MAPA - Transportation	Nikki Lampe	3.317	3	19 Data Maintenance	Streets & Addressing
09/04/2019 1:17 PM Planning Grant MAPA - Transportation	Nikki Lampe	3.317	3	19 Data Maintenance	Streets & Addressing
09/05/2019 4:47 AM Planning Grant MAPA - Transportation	Chris Nelsen	7	7	0 Data Maintenance	Land Records
09/05/2019 8:17 AM Planning Grant MAPA - Transportation	Nikki Lampe	3.217	3	13 Data Maintenance	Streets & Addressing
09/06/2019 4:47 AM Planning Grant MAPA - Transportation	Chris Nelsen	7	7	0 Data Maintenance	Land Records
09/06/2019 8:23 AM Planning Grant MAPA - Transportation	Nikki Lampe	3.617	3	37 Data Maintenance	Streets & Addressing
09/09/2019 4:47 AM Planning Grant MAPA - Transportation	Chris Nelsen	7	7	0 Data Maintenance	Land Records
09/10/2019 4:47 AM Planning Grant MAPA - Transportation	Chris Nelsen	7	7	0 Data Maintenance	Land Records
09/11/2019 4:47 AM Planning Grant MAPA - Transportation	Chris Nelsen	7	7	0 Data Maintenance	Land Records
09/12/2019 4:47 AM Planning Grant MAPA - Transportation	Chris Nelsen	7	7	0 Data Maintenance	Land Records
09/13/2019 4:45 AM Planning Grant MAPA - Transportation	Chris Nelsen	7	7	0 Data Maintenance	Land Records
09/16/2019 4:45 AM Planning Grant MAPA - Transportation	Chris Nelsen	7	7	0 Data Maintenance	Land Records
09/17/2019 4:45 AM Planning Grant MAPA - Transportation	Chris Nelsen	7	7	0 Data Maintenance	Land Records
09/23/2019 4:44 AM Planning Grant MAPA - Transportation	Chris Nelsen	7	7	0 Data Maintenance	Land Records
09/26/2019 4:44 AM Planning Grant MAPA - Transportation	Chris Nelsen	7	7	0 Data Maintenance	Land Records
09/27/2019 4:44 AM Planning Grant MAPA - Transportation	Chris Nelsen	7	7	0 Data Maintenance	Land Records Project/grant
09/30/2019 7:30 AM Planning Grant	Eric Herbert	1.75	1	45 Project Administration	

	Estimated hours	Effective	Insurance Cost (Per Month)		
Annual Salary*	worked/year	Wage rate	Health*	\$ 1	1,836.30
117,166.00	2080	\$ 56.33	Dental	\$	66 6
ngevity removed			Life & AD&D	\$	3.5
3. 7			LTD	\$	47.7
haded areas to be co	mpleted by the LPA		Vision	\$	
	of \$31,545.29/560 hour	s=\$56.33/hour x 2080	Other Insurance Benefits	\$	-
			Insurance Cost/month	S 1	1,954.2
			Insurance Cost/hour	\$	11.2
			Workmen's Compensation		
	Work	man's Compensation Insurar	nce - rate = \$.14 per \$100 of wages (rate + \$100 x Wage Rate = \$.05 per hr.)	\$	-
	VIOIN	man's compensation models	Rate per \$100 of coverage		-
			Effective Hourly Effective Wage Rate		56.3
			Workman's Compensation Insurance Cost		-
			FICA/Medicare (7.65 %)		
			FICA (6.2 Percent of Effective Hourly Wage Rate)	\$	3.1
			Medicare (1.45 Percent of Effective Hourly Wage Rate)		0_8
			Holiday/Vacation/Sick Leave/Personal/Admin	n Time (Off
			Vacation days		1
			Sick Days		
			Pers/Adm. Days		100
			Holidays		
			Leave days/year		
			Leave hours/year		(7),
			Normal Working Hours/day		8
			Normal Hours/year		2,080
			•		2 000
			Adjusted Working Hours/year		2,080.
		v	Adjusted Working Hours/year Effective Hourly Wage Rate		2,000.

Pension

Percent of Effective Wage Rate Pension/Retirement Cost \$ 6.75% 3.80

Insurance Cost \$11.2743	Work Comp \$0.0000	6.2% FICA \$3,1725	1.45% Medicare \$0.8168	Holiday Vac Sick \$0.0000	Pension/Retirement \$3.8023	Total fring	
ther typical expenses	may be submitted for re	imbursement as allowe	d under the RC Reimburg	sement guidelines	Effective hourly rate	\$	56.3298
ealth insurance is A	Fringe benefits per hour Total hourly rate	_	19.0659				
					% of Fringe benefits		25.29%

\$1,887.60 \$66.61 \$10.89 \$0.38

ERIC K	REINER
--------	--------

		Estimated hours	Effective
A	nnual Salary*	worked/year	 Nage rate
Ş	92,539.00	2080	\$ 44.49

	Insurance Cost (Per Month)		
	Health"	\$	2,114,26
	Dental	\$	66.61
	Life & AD&D	\$	3 54
month average	LTD	\$	39.84
	Vision	5	
-	Other Insurance Benefits	\$	
	Insurance Cost/month	\$	2,224.25
	Insurance Cost/hour	\$	12.83

Annual salary=total pay of \$24,913.56/560 hours=\$44.49/hour x 2080 *Shaded areas to be completed by the LPA

Workmen's Compensation

2157.64

12,45

66.61

0.38

-	\$	Workman's Compensation Insurance - rate = \$.14 per \$100 of wages (rate + \$100 x Wage Rate = \$.05 per hr.)
-	\$	Rate per \$100 of coverage
44.49	S	Effective Hourly Effective Wage Rate
· ·	S	Workman's Compensation Insurance Cost

Workman's Compensation Insurance Cost \$

FICA/Medicare (7.65 %)

FICA (6.2 Percent of Effective Hourly Wage Rate) \$ 2.76

Medicare (1.45 Percent of Effective Hourly Wage Rate) \$ 0.65

Holiday/Vacation/Sick Leave/Personal/Admin Time Off

Vacation days	90
Sick Days	
Pers/Adm. Days	240
Holidays	
Leave days/year	
Leave hours/year	841
Normal Working Hours/day	8.0
Normal Hours/year	2,080 0
Adjusted Working Hours/year	2,080.0
Effective Hourly Wage Rate	\$ 44.49
Holiday/Vacation/Sick Leave/Personal/Admin Time Off Cost	\$ •

Pension

6.75% Percent of Effective Wage Rate 3.00 Pension/Retirement Cost \$

Insurance Cost \$12,8322	Work Comp \$0.0000	6.2% FICA \$2.7584	1.45% Medicare \$0.6451	Holiday Vac Sick \$0.0000	Pension/Retirement \$3.0031		l fringe/hour \$19.24
	may be submitted for re ug, Sep, & Oct premlu		d under the RC Reimburg	sement guidelines	Effective hourly rate Fringe benefits per hour	\$ 5	44.4899 19.2388
	ugi ochi a oot protitio	the pare in early may a		-	Total hourly rate	\$	63.73

% of Fringe benefits 30.19%

NIKKI LAMPE

Other typical expenses may be submitted for reimbursement as allowed under the RC Reimbursement guidelines

	Estimated hours	Effective	1		insurance Cost (Per Month)					
Annual Salary*	worked/year	Wage rate			Health					
\$ 74,818.00	2080	\$ 35.97			Dental		34.26			
					Life & AD&D		3.54			
					LTD		33 04			
Shaded areas to be c	ompleted by the LPA				Vision		÷.			
					Other Insurance Benefits			9		
					Insurance Cost/month		70.84		.58	34.26
					Insurance Cost/hour	\$	0.41	0	21	0.20
					Workmen's Compensation					
	Wo	rkman's Compensation In:	surance - rate = \$.14 pe	er \$100 of wages (rate ÷	\$100 x Wage Rate = \$.05 per hr.)	\$	-			
					Rate per \$100 of coverage		-			
				Eff	ective Hourly Effective Wage Rate	S	35.97			
					in's Compensation Insurance Cost					
					FICA/Medicare (7.65 %)					
				FICA (6.2 Perce	ent of Effective Hourly Wage Rate)	\$	2.23			
					nt of Effective Hourly Wage Rate)		0.52			
				Holidav/Va	cation/Sick Leave/Personal/Adm	nin Tir	me Off			
					Vacation days		20			
					Sick Days		8			
					Pers/Adm. Days					
					Holidays		à			
					Leave days/year		-			
					Leave hours/year		12			
					Normal Working Hours/day		8.0			
					Normal Hours/year		2,080 0			
					Adjusted Working Hours/year		2,080.0			
					Effective Hourly Wage Rate		35.97			
			Но	liday/Vacation/Sick Lea	ve/Personal/Admin Time Off Cost					
					Pension					
					Percent of Effective Wage Rate		6.75%			
					Pension/Retirement Cost		2 43			
				1	T					
In a second Coast	Mort Corre	6.2% FICA	1.45% Medicare	Holiday Vac Sick	Pension/Retirement	Total	fringe/hour			
Insurance Cost	Work Comp	\$2,2302	\$0.5216	\$0.0000	\$2,4280		\$5.59			
\$0.4087	\$0.0000	₽ ∠ .2302	40.VET0		+					

Effortivo	hourbu	rato	¢	35.9702
Effective	nouriy	rate	Þ	35.9702

Fringe	benefits per	hour	\$ 5.5884

Total hourly rate \$ 41.56

% of Fringe benefits 13.45%

CHRIS NELSEN

	Estimated hours	1	Effective	Insurance Cost (Per Month)		
ual Salary*	worked/year	1	Nage rate	Health*	\$	827.82
71,656.00	2080	\$	34.45	Dental	\$	34.26
				Life & AD&D	\$	3.54
alary=total pay	y of \$19,292.68/560 ho	urs=\$34.4	5/hour x 2080	3 month average LTD	\$	31 62
areas to be co	ompleted by the LPA			Vision	\$	
				Other Insurance Benefits	\$	*
				Insurance Cost/month	-	897.24
				Insurance Cost/hour	\$	5.18
				Workmen's Compensation		
	Wa	rkman's C	ompensation Ins	urance - rate = \$.14 per \$100 of wages (rate ÷ \$100 x Wage Rate = \$.05 per hr.)	\$	*
				Rate per \$100 of coverage	S	
				Effective Hourly Effective Wage Rate	\$	34.45
				Workman's Compensation Insurance Cost	\$	÷.
				FICA/Medicare (7.65 %)		
				FICA (6.2 Percent of Effective Hourly Wage Rate)	\$	2.14
				Medicare (1.45 Percent of Effective Hourly Wage Rate)	\$	0.50
				Holiday/Vacation/Sick Leave/Personal/Admi	in Tin	ne Off
				Vacation days		1.00
				Sick Days		
				Pers/Adm. Days		(A)
				Holidays		-
				Leave days/year		
				Leave hours/year		220
				Normal Working Hours/day		8,0
				Normal Hours/year		2,080 0
				Adjusted Working Hours/year		2,080.0
				Effective Hourly Wage Rate	\$	34.45
				Holiday/Vacation/Sick Leave/Personal/Admin Time Off Cost		
				Pension		
				Percent of Effective Wage Rate		6.75%
				Pension/Retirement Cost	\$	2.33

Pension/Retirement Cost \$ 2.33 34.26

0.20

862.98

4 98

Insurance Cost	Work Comp	6.2% FICA	1.45% Medicare	Holiday Vac Sick	Pension/Retirement	Total	l fringe/hou
\$5.1764	\$0.0000	\$2.1359	\$0.4995	\$0.0000	\$2.3254		\$10.14
ther typical expenses	may be submitted for rei	moursement as allowe	d under the RC Reimbur	sement guidennes	Effective hourly rate	\$	34.4500
lealth insurance is A	ug, Sep, & Oct premiur	ns paid In Jul, Aug &	Sep.	_	Fringe benefits per hour Total hourly rate		10.1372 44.59

PERSONNEL	HOURS		EARNINGS		GROSS	STATUTORY DED		VOLUNTARY	EDUCTIONS	NET PAY
Share Western		O/T Hours 3&4	Reg	O/T Earnings 384 Earnings	5	Federal	State/Local	1946 - 1946 - 1946 - 1946 - 1946 - 1946 - 1946 - 1946 - 1946 - 1946 - 1946 - 1946 - 1946 - 1946 - 1946 - 1946 -		
ERBERT,ERIC	40,00	40.00 3V	2,156.20	2,156.20 3V					300.00 N- M 401A	-
File: 001232	L	3.00 9A		161.72 9A					302.00 N- P 414HM	-
Dept: 565001						000 01 517	100.05.115		300.00 N- Z T457	Merno [
Rate: 53,9051					4,474.12	208.81 FIT	186.25 NE	2892.07 W C		Merno L
						254.93 SS		8.75 C4 G		
						59.62 MED		188.06 H4 H		.00
						· · · · · · · · · · · · · · · · · · ·		53,37 S1 A	FLPRE 300,00 R8M VOYA	
RIENER, ERIC	79.00	1.00 45	3,380.58	42.79 45					100.00 N- M 401A	-
File: 001319		2,00 9A		85.58 9A					236.85 N- P 414HM	-
Dept: 565001									100,00 N- Z T457	-
Rate: 42.7921			1		3,508.95	199.03 FIT	124.46 NE	2169.91 V C		Memo
						184,71 SS		19.00 D2 D	ENTE 216.52 H4 HLTHEM	
						43.20 MED		101.92 H5 M	EDFSA 192.30 H6 DEPFSA	.00
								100.00 R8M V	AYO	
AMPE,NICOLE	64.00	8.00 3V	2,301.89	287.74 3V					760.00 N- M 401A	
File 001327		8.00 7C		287.74 7C					194.22 N- P 414HM	
Dept: 565001			1						760.00 N- Z T457	
Rate: 35,9671					2,877.37	222,96 FIT	90.25 NE	1358.25 V C	HECK1 129.48 P 414H	Memo
(atc. 55,5511						171,93 SS		104,29 TP T	RNPMT 760.00 R8M VOYA	
						40.21 MED				.00
ELSEN,	71.50	8.00 3V	2,428.57	271.73 3V					80.00 N- M 401A	
CHRISTOPHER		.50 7C		16.98 7C					183.42 N- P 414HM	-
File: 001436									80.00 N- Z T457	
Dept: 565001					2,717.28	335.25 FIT	118.92 NE	1741.23 U C	HECK3 122.28 P 414H	Memo [
Rate: 33,9660						160.97 SS		45.99 H1 H	LTHSI 75,00 H5 MEDFSA	
Tible. 55,5566						37.64 MED		80.00 R6M N	ATION	.00
			10,267.2	4 REC 00	0/Т	966.05 FI	T	11 138 58	TOTAL DEDUCTIONS	4 Pays
DEPT TOTAL	204	4,50 REG			EARNINGS 4	772.54 S				.00
565001		.00 O/T		0 EARNINGS 5 13,577.72		180.67 M				
	1 70	0.50 HOURS 3	.0	U EARININGS 5 13,5/7.72	GRUSS	519.88 S				
		.00 HOURS 4			10 01014	519.00 5		COMPTM	5,00 9A ONC	A11
IOURS ANALYSIS:		56.00			45 SICK			COMPTM	247,30 9A ONC	
ARNINGS ANALYSIS:		2,715.67	3V VAC	42.79	4S SICK				241.00 04 040	
IEMO ANALYSIS		1,240.00	M 401A	916.49	P 414HM		1,240.00 Z	T457		
STATUTORY DED. ANA	LYSIS:	519,88	47 NE						0.000.07	
VOLUNTARY DED. ANA	LYSIS:	611.00	P 414H	1,741.23	U CHECK3			CHECK1	2,892.07 W CHE	
		8,75	C4 GOLIFE	38.00	D2 DENTF			HLTHSI	404.58 H4 HLTH	
		278.84	H5 MEDFSA	192.30	H6 DEPFSA		53,37 S1	AFLPRE	104,29 TP TRNF	2M I
			R6M NATION	1,160,00						



PERSONNEL	HOURS		EARNINGS		GROSS	STATUTORY DE			VOLUNTARY DEDUCTI	ONS	NET PA	AY 🖌
		Hours 3&4	Contraction of the second s	WT Earnings 3&4 Earnings	5	Federal	State/Loc	ai	an a n 22680 an 1970 an 1970 an	200 00 N	1000	
HERBERT, ERIC	50,00	8.00 2H	2,695.26	431.24 2H						300.00 N- M 401A		
File: 001232		24.00 3V		1,293.72 3V						305.64 N- P 414HM 300.00 N- Z T457	-	
Dept: 565001		2.00 9A		107.81 9A	_						-	
Rate: 53.9051					4,528.03	217.27 FIT	191,15	NE	2943.62 W CHECK2	203.76 P 414H	Memo	
						259.45 SS			8.75 C4 GOLIFE	188.06 H4 HLTHFM		
						60.68 MED	I		101.92 H5 MEDFSA	53,37 S1 AFLPRE		.00
									300,00 RBM VOYA		_	
KRIENER,ERIC	48.00	8.00 2H	2,054.02	342.34 2H						100 00 N- M 401A		
File: 001319		24.00 3V		1,027.01 3V						236,85 N- P 414HN		
Dept: 565001		2.00 9A		85.58 9A						100.00 N- Z T457		_
Rate: 42 7921					3,508.95	201.31 FIT	125.78	NE	2183.86 V CHECK1	157.90 P 414H	Memo	
						185.89 SS			216.52 H4 HLTHFM	101_92 H5 MEDFSA		
						43.47 MED			192.30 H6 DEPFSA	100.00 R8M VOYA		.00
AMPE,NICOLE	72.00	8.00 2H	2,589.63	287.74 2H						280.00 N- M 401A		
File 001327	72.00	0.00 2.1								194.22 N- P 414HM		
										760.00 N- Z T457		_
Dept: 565001 Rate: 35,9671					2,877.37	222.96 FIT	90,25	NE	1358.25 V CHECK1	129.48 P 414H	Memo	
Kate: 35,9011						171,93 SS			104.29 TP TRNPMT	760.00 R8M VOYA		
						40.21 MED						.00
	63,00	8.00 2H	2,139,86	271,73 2H						80.00 N- M 401A		
NELSEN,	63,00	8.00 3V	2,100.00	271.73 3V		1				183.42 N- P 414HM		
CHRISTOPHER		1.00 7C		33.97 7C				_		80.00 N- Z T457		
File: 001436		1.00 /0		00101	2,717.29	335.25 FIT	118.92	NE	1741.23 U CHECK3	122 28 P 414H	Memo	
Dept: 565001						160.97 SS			45.99 H1 HLTHSI	75.00 H5 MEDFSA		
Rate: 33.9660						37.65 MED			80.00 R6M NATION			.00
									11.168.50 TOTAL	DEDUCTIONS	4.0	ays 🗆
DEPT TOTAL	233.00		9,478.77		0/T	976.79			11, 166, 50 TOTAL	DEDUCTIONS		.00
565001	,00	0/1	4,152.87		EARNINGS 4	778,24						.00
	93.00	HOURS 3	.00	EARNINGS 5 13,631.64	GROSS	182.01						
	.00	HOURS 4				526.10				4.00 04 00	CALL	
HOURS ANALYSIS:		32.00	2H HOLDAY	56.00	3V VAC		1.00		COMPTM	4.00 9A ON	Sec. 327.117	
EARNINGS ANALYSIS:		1,333.05	2H HOLDAY	2,592.46	3V VAC		33.97		COMPTM	193.39 9A ON	CALL	
MEMO ANALYSIS:	-	760.00	M 401A	920,13	P 414HM		1,240.00	Z	T457		_	
STATUTORY DED. ANAL	YSIS:	526,10	47 NE									
VOLUNTARY DED. ANA		613,42		1,741.23	U CHECK3		3,542.11		CHECK1	2,943.62 W CH		
VOLUNIART DED, ANA		8,75		45,99	H1 HLTHSI		404.58	H4	HLTHFM	278.84 H5 ME		
							404.20	TD	TRNPMT	80.00 R6M NA	TION	
		192.30	H6 DEPFSA	53.37	S1 AFLPRE		104.29	115	TAME WE	00100 /1000 /10		



PERSONNEL	HOURS		EARNINGS		GROSS	STATUTORY DEI			VOLUNTARY DEDUCTI	ONS	NETPA	
IERBERT, ERIC	Reg O/T 72.00	Hours 3&4 8.00 3V	Reg 1 3,958.79	D/T Earnings 3&4 Earnings 5 439.87 3V		Federal	State/Loca	al .		300.00 N- M 401A	i Persita	
File: 001232		2.00 9A		109.97 9A				_		304.33 N- P 414HM		
Dept: 565001										300.00 N- Z T457	-	
Rate: 54,9832					4,508.63	212.77 FIT	188,54	NE	2915.14 W CHECK2	202.89 P 414H	Memo	
						257.07 SS			8 75 C4 GOLIFE	19.00 D2 DENTF		
						60.12 MED			188_06 H4 HLTHFM	101 92 H5 MEDFSA		.00
									53,37 S1 AFLPRE	300,00 R8M VOYA		
RIENER,ERIC	72.00	8.00 4S	3,142.65	349.18 4S						100.00 N- M 401A		
File: 001319		2.00 9A		87.30 9A						241.59 N- P 414HM		
Dept: 565001										100.00 N- Z T457		
Rate: 43.6479					3,579.13	207.07 FIT	129.12	NE	2218.85 V CHECK1	161.06 P 414H	Memo	
					-	189.07 SS			19.00 D2 DENTF	216.52 H4 HLTHFM		
						44,22 MED			101.92 H5 MEDFSA	192.30 H6 DEPFSA		.00
									100.00 R8M VOYA			
LAMPE,NICOLE	80,00		2,877.37							194.22 N- P 414HM		
File: 001327										760.00 N- Z T457	1	-
Dept: 565001	-				2,877.37	222.99 FIT	90,26	NE	1358.33 V CHECK1	129.48 P 414H	Memo	
Rale 35,9671						171.94 SS			104 16 TP TRNPMT	760.00 R8M VOYA		
						40,21 MED						.00
NELSEN,	64.00	16,00 3V	2,217,30	554,32 3V						80.00 N- M 401A	-	
CHRISTOPHER										187.08 N- P 414HM	4	
File: 001436								_		80.00 N- Z T457	-	
Dept: 565001					2,771.62	346.67 FIT	122.36	NE	1774.11 U CHECK3	124 72 P 414H	Memo	
Rate: 34.6453						164.34 SS			45.99 H1 HLTHSI	75.00 H5 MEDFSA		
						38,43 MED			80,00 R6M NATION			.00
	010 00		12,196,11	REG .00 0	ул	989.50	FIT		11,251.57 TOTAL	DEDUCTIONS	4 Pa	iys 🛛
DEPT TOTAL		REG			ARNINGS 4	782.42						.00
565001) О/Т		EARNINGS 5 13,736.75		182,96						- 1
		HOURS 3		D4(14)465 5 13,130.76 C	1000	530,28						
	,,,,,,,,,,,,,,,,,,,,,,,,,,,,,,,,,,,,,,,	HOURS 4		8.00 43	S SICK	000120	4.00	9A (DNCALL			
HOURS ANALYSIS:		24.00	3V VAC		S SICK		197.27		DNCALL			
EARNINGS ANALYSIS:	5	994.19	3V VAC		P 414HM		1,240.00	ZT				
MEMO ANALYSIS:		480.00	M 401A	321,22			1,240,00					
STATUTORY DED. ANA			47 NE	1,774.11	J CHECK3		3,577,18	V	CHECK1	2,916.14 W CHE	CK2	
VOLUNTARY DED. AN	ALYSIS:	618.15	P 414H	· · ·	2 DENTE		45.99		HLTHSI	404.58 H4 HLTH	IFM	
		8,75	C4 GOLIFE		6 DEPFSA		53,37		AFLPRE	104,16 TP TRN	РМТ	
		278.84	H5 MEDFSA	1,160.00 R8								
		80.00	R6M NATION	1,100.00 Ko								



PERSONNEL	HOURS		EARNINGS		GROSS	STATUTORY DEDUCTIONS	VOLUNTARY DEDUC	TIONS	ΝΕΤΡΑΥ
IERBERT, ERIC	Reg 0/T 80.00	Hours 3&4 2.00 9A	Reg 4,398.66	O/T Earnings 3&4 Earnings 109.97 9A	5	Federal State/Local	1946 C	304.33 N- P 414HM	
File: 001232 Dept: 565001 Rate: 54,9832					4,508.63	215.05 FIT 189.86 NE 258.25 SS 60.40 MED	2930.08 W CHECK2 8.75 C4 GOLIFE 101.92 H5 MEDFSA 300.00 R8M VOYA	300.00 N- Z T457 202.89 P 414H 188.06 H4 HLTHFM 53.37 S1 AFLPRE	Memo 🗆 .00
KRIENER,ERIC File: 001319	80.00	2.00 9A	3,491.83	87.30 9A				241 59 N- P 414HM 100.00 N- Z T457	
Dept: 565001 Rate 43,6479					3,579.13	209.35 FIT 130.44 NE 190.24 SS 44.49 MED	2232.81 V CHECK1 216.52 H4 HLTHFM 192.30 H6 DEPFSA	161.06 P 414H 101.92 H5 MEDFSA 100.00 R8M VOYA	Memo .00
LAMPE,NICOLE File: 001327 Dept: 565001	56,00	24.00 3V	2,014.16	863.21 3V	2,877.37	245.90 FIT 97.12 NE	1424.75 V CHECK1	194.22 N- P 414HM 760.00 N- Z T457 129.48 P 414H	Memo 🗆
Rate: 35,9671					_	178.40 SS 41.72 MED	760.00 R8M VOYA		.00
NELSEN, CHRISTOPHER File: 001436 Dept: 565001 Rate: 34,6453	32.00	48.00 3V	1,108.65	1,662.97 3V	2,771.62	346.67 FIT 122.36 NE 164.34 SS 38.44 MED	1774.10 U CHECK3 45.99 H1 HLTHSI 80.00 R6M NATION	187.08 N- P 414HM 80.00 N- Z T457 124.72 P 414H 75.00 H5 MEDFSA	Memo .00
DEPT TOTAL 565001	.00 76:00) REG) O/T) HOURS 3) HOURS 4	1		O/T EARNINGS 4 GROSS	1,016.97 FIT 791.23 SS 185.05 MED 539.78 STATE	11,203.72 TOTA	L DEDUCTIONS	4 Pays .00
HOURS ANALYSIS EARNINGS ANALYSIS:	-	72.00	3V VAC 3V VAC	<u>4.00</u> 197.27	9A ONCALL 9A ONCALL				
MEMO ANALYSIS: STATUTORY DED. ANA		927.22	P 414HM	1,240.00	Z T457		· · · · · · · · · · · · · · · · · · ·		
VOLUNTARY DED. ANA		618.15 8.75 192.30	P 414H C4 GOLIFE H6 DEPFSA	1,774.10 45.99 53.37	U CHECK3 H1 HLTHSI S1 AFLPRE	3,657.56 V 404.58 H4 80.00 R6M		2,930.08 W CHE 278.84 H5 MED 1,160.00 R8M VOY	FSA



HERBERT,ERIC	Reg O/T	Hours 3&4	Reg	OF FAIL 384 Families							
L	76,50	3.50 3V	4,206.21	O/T Earnings 3&4 Earnings 1 192.44 3V	5 6	Federal	State/Local	140.00 M- MVVOYA	304.33 N- P 414HM		6.466
File: 001232		2.00 9A		109.97 9A					300 00 N- Z T457		
Dept: 565001					4,508.62	244,02 FIT	206.64 NE	3116.05 W CHECK2	202.89 P 414H	Memo	
Rate: 54,9832						273.21 SS 63.89 MED		101.92 H5 MEDFSA	300.00 R8M VOYA		.00
KRIENER,ERIC	40,00	40.00 3V	1,745.92	1, 74 5, 9 2 3V				100.00 M- MVVOYA	100.00 N- M 401A		
File 001319		2.00 9A		87.30 9A		· · · · · · · · · · · · · · · · · · ·			241.59 N- P 414HM		
Dept 565001									100.00 N- Z T457		
Rate 43.6479									100.00 N- MV VOYA	1	
					3,579.14	235.34 FIT	145.49 NE	2391,74 V CHECK1	161.06 P 414H	Memo	
						203.66 SS		101.92 H5 MEDFSA	192-30 H6 DEPFSA		
						47.63 MED		100.00 R8M VOYA			.00
LAMPE,NICOLE	80,00		2.877.37					1	194.22 N- P 414HM		
File: 001327									760.00 N- Z T457		_
Dept: 565001					2,877.37	245.90 FIT	97.12 NE	1424.76 V CHECK1	129.48 P 414H	Memo	
Rate 35,9671						178.39 SS		760.00 R8M VOYA			
						41,72 MED					.00
NELSEN.	80.00		2,771.62					80.00 M- MNNATION	80.00 N- M 401A		
CHRISTOPHER									187.08 N- P 414HM		
File: 001436									80,00 N- Z T457		
Dept: 565001									80.00 N- MN NATION		_
Rate: 34,6453					2,771.62	356.79 FIT	125.55 NE	1803.27 U CHECK3	124.72 P 414H	Mamo	
						167.19 SS		75.00 H5 MEDFSA	80.00 R6M NATION		
						39.10 MED					.00
DEPT TOTAL	276.50	REG	11,601.1	2 REG .00	ол	1,082.05 FI	т	11,065.11 TOTAL	DEDUCTIONS	4 Pay	ys 🗆
565001		0/Т	· · ·		EARNINGS 4	822.45 SS	5				.00
303001		HOURS 3		0 EARNINGS 5 13,736.75	GROSS	192,34 MI	ED				
		HOURS 4				574.80 ST	TATE				
HOURS ANALYSIS:		43,50	3V VAC	4.00	9A ONCALL						
EARNINGS ANALYSIS:		1,938,36	3V VAC	197,27	9A ONCALL						
MEMO ANALYSIS:		180,00	M 401A	927.22	P 414HM		1,240,00 Z	T457	160.00 MN NATI	ON	
MEMO ANALISIS.		340.00	MV VOYA								
STATUTORY DED. ANAL	VSIS:	574,80									
STATUTORT DED, MIAL		618,15	P 414H	1,803,27	U CHECK3		3,816,50 V	CHECK1	3,116.05 W CHE	CK2	
VOLUNTARY DED, ANAL											



PERSONN	IEL	HOURS	Contra II Carriera da Carriera		ININGS			GROSS	STATUTORY DE			VOLUN	TARY DEDUCT	IONS		NET PAY	
	will see a se		D/T Hours 3&		CONTRACTOR CONTRACTOR	Earnings 3&4		- dimension	Federal	State/Loc	ai		2	304.33 N- F	P 414HM	100	
ERBERT,E		78.75	1.25 3	_	,329.93	68,73 3 109,97 9								300,00 N- Z		-	1
	001232		2.00 9/	<u> </u>		109.97 9	A	4,508,63	212,77 FIT	188.54	NF	2916.14	W CHECK2	202,89 P 4		Memo	
'	565001							4,308.03	257.07 SS	100101			C4 GOLIFE	19.00 D2 [
Rate 5	54,9832								60.12 MEI	`			H4 HLTHEM	101,92 H5 M	MEDESA		.00
									00.12 MEL	,			S1 AFLPRE	300.00 R8M			
			48.00 3	/ 1	,396.73	2,095.10 3	3/							100.00 N-	VI 401A		
RIENER,E		32.00	2.00 9/	_	, 390.73	87.30 9						1		241 59 N- F	P 414HM		
	001319		2.00 9/	<u>`</u>		07.50 2								100.00 N- Z	Z T457		
	565001													100.00 N- M	V VOYA		
Rate: 4	43.6479							3.579.13	207.07 FIT	129,12	NE	2218.86	V CHECK1	161.06 P 4	414H	Memo	
								0,0,0,0	189.06 SS			19.00	D2 DENTE	216.52 H4 H	HLTHFM		
									44.22 MEI)		101,92	H5 MEDFSA	192,30 H6 D	DEPFSA		.00
												100.00	R8M VOYA			1	
		68,25	8.00 3	/ 2	,454.75	287.74 3	3V								P 414HM		
AMPE,NIC		00,23	3.75 4		1401110	134.88 4								760.00 N- 2	Z T457		
	001327		3.75 4	<u> </u>				2,877.37	245.90 FIT	97.12	NE	1424.75	V CHECK1	129.48 P 4	114H	Memo	
	565001								178.40 SS			760.00	RBM VOYA				
Rate	35.9671		20						41.72 MEI)							.00
		67.50	12.50 4	2 2	, 338, 56	433.07 4	IS							80.00 N-	M 401A		
ELSEN,	0.450	07.50	12.30 4		1000.00										P 414HM		
CHRISTOP	001436													80.00 N- 2			
	565001			-+										80.00 N- M			
				-				2,771.63	346.67 FIT	122.36	NE	1774.12	U CHECK3	124.72 P 4	414H	Memo	
Rate: 3	34 6453			10					164,34 SS			45,99	H1 HLTHSI	75,00 H5 M	MEDFSA		
									38.43 MEI)		80.00	R6M NATION				.00
				-	10,519,97 R	EC	.00	דער	1,012.41	FIT		11	,213.85 TOTA	L DEDUCTIONS		4 Pa	ays 🗆
DEPT TO	TAL	240	5,50 REG		3,216.79 E			EARNINGS 4	788_87								.00
565001			.00 O/T				13,736,76		184,49								
			7,50 HOURS 3		.00 E	ARNINGS 5	13,130,10	510000	537.14								
			.00 HOURS 4		1400		16.25 4	S SICK	1 00/1/1	4,00	9A	ONCALL					
IOURS AN			2,451,5		VAC			S SICK		197.27	9A	ONCALL					
	ANALYSIS:		2,451,5		401A			P 414HM		1,240.00	Z	T457		80,00	MN NAT	ION	
IEMO ANA	ALYSIS:		180.0		VOYA		02.120								_		
	RY DED, ANA	I YSIS:		4 47 N										0.010.11		01/2	
	RY DED, ANA		618.1		414H		1,774.12	U CHECK3		3,643.61		CHECK1		2,916.14	W CHE		
OLUNIAN	CI DED, ANA		8.7		GOLIFE		38,00 E	2 DENTF		45.99		HLTHSI		404.58	H4 HLTI		
			278.8		MEDFSA		192.30 H	6 DEPFSA		53.37	S1	AFLPRE		80,00	R6M NAT		
			1,160.0														



PERSONNEL	HOURS		EARNINGS		GROSS	STATUTORY DEDUCTIONS		VOLUNTARY DEDUCT	ONS	NET PA	Y M
	Reg O/T		and the second se	T Earnings 3&4 Earnings 5		Federal State/L	ocal	and the state over the state of	204.22 N. D. 444044	890	in
IERBERT, ERIC	64.00	8.00 2H	3,518.92	439.87 2H			_		304,33 N- P 414HM	-	
File: 001232		8,00 3V		439.87 3V					300.00 N- Z T457	-	
Dept: 565001		2.00 9A		109.97 9A						10	
Rate: 54.9832					4,508,63		86 NE	2930,08 W CHECK2	202,89 P 414H	Memo	
						258.25 SS		8,75 C4 GOLIFE	188.06 H4 HLTHFM		
						60.40 MED		101:92 H5 MEDFSA	53.37 S1 AFLPRÉ		.00
								300.00 R8M VOYA			
RIENER.ERIC	64,00	8.00 2H	2,793.47	349.18 2H					100.00 N- M 401A		
File: 001319		8.00 3V		349,18 3V					241.59 N- P 414HM		
Dept: 565001		2.00 9A		87.30 9A					100,00 N- Z T457		
Rate: 43,6479									100.00 N- MV VOYA		_
11005. 10.0110					3,579.13	209.35 FIT 130.	44 NE	2232.81 V CHECK1	161.06 P 414H	Memo	
						190.24 SS		216,52 H4 HLTHFM	101.92 H5 MEDFSA		
						44.49 MED		192.30 H6 DEPFSA	100.00 R8M VOYA		.00
	24.00	8.00 2H	863.21	287.74 2H					194.22 N- P 414HM		
	24.00	40.00 3V	003.21	1,438.68 3V					760.00 N- Z T457	1	
File: 001327		8.00 4S		287,74 4S						1	
Dept 565001		0.00 43		201.14 40	2,877,37	245.90 FIT 97.	12 NE	1424.75 V CHECK1	129,48 P 414H	Memo	
Rate: 35,9671					2,0,	178,40 SS		760.00 R8M VOYA		NATE AND A	
						41.72 MED					.00
				377.40 311					80.00 N- M 401A	1	
NELSEN,	62.50	8.00 2H	2,165.33	277.16 2H	-				187.08 N- P 414HM	-	
CHRISTOPHER		9.50 4\$		329,13 4S					80.00 N- Z T457	1	
File: 001436					-				80.00 N- MN NATION	1	
Dept: 565001					2,771,62	346,67 FIT 122.	36 NE	1774,10 U CHECK3	124.72 P 414H	Memo	
Rate: 34,6453					2,771,02	164,34 SS	50 N.L	45.99 H1 HLTHS	75.00 H5 MEDFSA	10000	
						38,44 MED		BO, DO REM NATION			.00
						JO,44 MILD				1	
DEPT TOTAL	214.50	REG	9,340.93	REG .00	0/T	1,016.97 FIT		11,203.72 TOTAL	DEDUCTIONS	4 Pa	iys 🗋
565001	.00	ол	4,395,82	EARNINGS 3 ,00	EARNINGS 4	791.23 SS					.00
500001	109.50	HOURS 3	.00	EARNINGS 5 13,736.75	GROSS	185.05 MED					
		HOURS 4				539.78 STATE					
OURS ANALYSIS:		32,00	2H HOLDAY	56.00	SV VAC	17.	50 4S	SICK	4.00 9A ONC	ALL	
		1.353.95	2H HOLDAY		V VAC	616.3	37 45	SICK	197.27 9A ONC	ALL	
EARNINGS ANALYSI		180.00	M 401A		P 414HM	1,240.1	00 Z	T457	80.00 MN NATI	ON	
MEMO ANALYSIS:				0.1166							
				1 774 10	U CHECK3	3.657.5	56 V	CHECK1	2,930,08 W CHE	CK2	
VOLUNTARY DED. /	WALYSIS:				-	•			278,84 H5 MED	FSA	
									1,160,00 R8M VOY	Ą	
STATUTORY DED. A		100,00 539,78 618,15 8,75 192,30	MV VOYA 47 NE P 414H C4 GOLIFE H6 DEPFSA	45.99	U CHECK3 HI HLTHSI SI AFLPRE	3,657 . 404. 80.		HUTHEM	278.84 H5 ME	ED	EDFSA

 ∞



		0				Total		
				Benefits for Grant	-	County		
Last Name	First Name	Department-Fund	Dept #	Information	Coverage	Share	Variance	Comments
Roudebush	Alyson	County Allomey		County Attorney	Family Network Blue	\$2,114.26	\$0.00	
Eret	Jesse	Emergency Management	_	Emergency Mgmt	Family Blue Print Health	\$1,836.36	\$0.00	
Marshall	Stuart	Emergency Management		Emergency Mgmt	E/S Network Blue	\$1,859.60	\$0.00	
Weisbrodt	Ashlie	General	97000	FG -Mental Health	Family PSBC Network	\$1,975.32	\$0.00	
Herbert	Eric	GIS Fund	64300	GIS	Family Blue Print Health	\$1,836,36	\$0.00	
Kriener	Eric	GIS Fund	64300	GIS	Family Network Blue	\$2,114.26	\$0.00	
Lampe	Nicole	GIS Fund	64300	GIS	Zero	\$0.00	\$0.00	
Nelsen	Christopher	GIS Fund	84300	GIS	Single Blue Print Health	\$827.82	\$0.00	
Blaha	Charlene	Child Support District Court	97000	Healh	Family Network Blue	\$2,114.26	\$0.00	
Butts (Eberle)	Jessica	Clerk of District Court	63100	Healh	E/S Network Blue	\$1,859.60	\$0,00	
Gross	Melissa	Clerk of District Court	97000	Heath	E/C PSBC Network	\$1,738,45	\$0,00	
Hansen	Alice	Clerk of District Court	97000	Heath	E/S Network Blue	\$1,859.60	\$0.00	
Heath	Dori	Clerk of District Court	97000	Heath	E/S Network Blue	\$1,859,60	\$0.00	
Helwig	Lisa	Child Support District Court	97000	Heath	Single Network Blue	\$950.47	\$0.00	
Homer	Helen	Clerk of District Court	97000	Heath	Single Network Blue	\$950,47	\$0.00	
Lauritsen	Lais	Clerk of District Court	97000	Heath	E/S Network Blue	\$1,859.60	\$0.00	
Matthai	Amber	Clerk of the District Court	97000	Heath	Single Network Blue	\$950.47	\$0,00	
Mogensen	Lynn	Clerk of District Court	97000	Heath	E/S Network Blue	\$1,859.60	\$0.00	
Mulvaney	Lisa	Child Support District Court	97000	Heath	Zero	\$0,00	\$0.00	
Siders	Deanna	Child Support District Court	97000	Heath	Family Network Blue	\$2,114.26	\$0.00	
Smith	Christina	Clerk of District Court	97000	Heath	zero	\$0.00	\$0.00	
Troxel	Jacquelyn	Clerk of District Court	97000	Heath	Single Network Blue	\$950.47	\$0.00	
Underwood	Rose	Clerk of District Court	97000	Heath	Zero	\$0.00	\$0,00	
Thompson	Adam	Juvenile Diversion	97000	LB561	Single Network Blue	\$950,47	\$0.00	
Browning	Stacy	Juvenile Services LB561	65256	LB561-2020	Single Network Blue	\$950.47	\$0.00	
Greenfelder	David	State Ed	65256	LB561-2020	Family PSBC Network	\$1,975.32	\$0.00	
Harris	Clarence	Juvenile Services LB561	85256	L8561-2020	Zero	\$0.00	\$0.00	
Harris-Hogan	Darlene	Juvenile Services L8561	85256	LB561-2020	Single PSBC Network	\$889,16	\$0.00	
Seeba	David	Juvenile Services L8561	85256		Zero	\$0.00	\$0.00	
Taibott	Emily	Juvenile Services LB561	65256		Single Network Blue	\$950.47	\$0.00	
Holdcraft	Kalissa	Child Support CA	97000	Mental Health	Single Network Blue	\$950.47	\$0.00	
Hillabrand	Robert	Road Patrol	97000	MH Planning	Family Network Blue	\$2,114.26	\$0.00	
Fountain	Bruce	Planning & Zoning		Planning	Family Network Blue	\$2,114.26	\$0.00	
Lynam	Donna	Planning & Zoning		Planning	Zero	\$0.00	\$0.00	
Craney	Cinda	State Ed	6695	Slale Ed	Single Network Blue	\$950.47	\$0.00	
Keenan	Daniel	State Ed	6695	1	Zero	\$0.00	\$0,00	
Piernicky	John	Juvenile Justice Center	6695		Zero	\$0.00	\$0,00	
Prestito Vanwassenhoven	Catherine Barbara	State Ed State Ed	6695	State Ed State Ed	Family Network Blue Zero	\$2,114.26	\$0,00	
Marek	Pamela	Sheriff Admin		STOP	Family Network Blue	\$2,114.26	\$0.00	
Batl	Mark	Child Support CA		Vickie Raymond	Single Network Blue	\$950.47	\$0.00	
Blankman	Mary	Child Support CA	66200		E/C PSBC Network	\$1,738.45	\$0.00	
Burke	Nicholas	Child Support CA	66200		E/C Network Blue	\$1,859.60	\$0.00	
Freese	Theresa	Child Support CA	6620	Vickie Raymond	Zero	\$0.00	\$0.00	
Gibbs	Carrie	Child Support CA		Vickle Raymond	E/C Network Blue	\$1,859.60	\$0.00	
Guilfoyle-Wissing	Lorraine	Child Support CA		Vickie Raymond	Zero	\$0.00	\$0.00	
Kimbali	Lynn	Child Support CA	6620		E/S Network Blue	\$1,859.60	\$0,00	
Livingston	Joshua	Child Support CA	6620		Family PSBC Network	\$1,975.32	\$0.00	
Lockman	Kathleen	Child Support CA	6620		Single Network Blue	\$950.47	\$0,00	
Maddox	Shannon	Child Support CA		Vickie Raymond	Zero	\$0.00	\$0.00	
Martin	Gayella	Child Support CA		Vickie Raymond	Single Network Blue	\$950.47	\$0.00	
Mattingly	Lysandra	Child Support CA		Vickie Raymond	Single PSBC Network Zero	\$889.16	\$0.00	
Placzek Preisinger	Karla Sarah	Child Support CA Child Support CA		Vickie Raymond	Single Network Blue	\$950.47	\$0.00	
Raymond	Vickie	Child Support CA		Vickie Raymond	E/S Network Blue	\$1,859.60	\$0.00	
Scott	Joanne	Child Support CA		Vickie Raymond	Family Network Blue	\$2,114.28	\$0.00	
Wilson	Lyndsey	Child Support CA		Vickie Raymond	Single Network Blue	\$950.47	\$0.00	
Zlemba	Barbette	Child Support CA		Vickie Raymond	Single Network Blue	\$950.47	\$0.00	
Healey	Kathy	FG Victim Witness 50%		3 Victim Witness	Single Network Blue	\$475.24 \$475.24	\$0.00	
Healey Morris	Kathy Vaneese	FG Victim Witness 50%		Victim Witness	Single Network Blue Single PSBC Network	\$444.58	\$0.00	
Morris	Vaneese	Victim Witness 50%		0 Victim Witness	Single PSBC Network	\$444.58	\$0.00	
Nielsen	JIII	FG Victim Witness 50%		3 Victim Witness	E/C Network Blue	\$929.80	\$0.00	
	JIII	Victim Witness 50%	9700	0 Victim Witness	E/C Network Blue	\$929.80	\$0.00	
Nielsen Yodogawa-Campbel		FG Victim Witness 50%		3 Victim Witness	Family Network Blue	\$1,057.13	\$0,00	

H\BENEFITS\BCBS INSURANCE WORKSHEETS\BCBS\2019\09-September Health Paid in August (Repaired).xlsm

				Benefits for Grant		Total County		
Last Name	First Name	Department-Fund	Dept#	Information	Coverage	Share	Varlance	Comments
Roudebush	Alyson	County Attorney		County Attorney	Family Network Blue	\$2,114.26	\$0.00	
Eret	Jesse	Emergency Management	_	Emergency Mgmt	Family Blue Print Health	\$1,836.36	\$0.00	
Varshall	Stuart	Emergency Management	97000	Emergency Mgmt	E/S Network Blue	\$1,859.60	\$0.00	
								Insurance benefits are not from grant, but list her on grant report so she is a
Weisbrodt	Ashlie	General		FG -Mental Health	Family PSBC Network	\$1,975.32	\$0.00	match
Herbert	Eric	GIS Fund	64300		Family Blue Print Health	\$1,838,36	\$0.00	
Kriener	Eric	GIS Fund	64300		Family Network Blue	\$2,114.28	\$0.00	
Lampa	Nicole	GIS Fund	64300		Zero	\$0.00	\$0.00	
nealeV	Christopher	GIS Fund	64300		Single Blue Print Health	\$827.82	\$0.00	
Blaha	Charlene	Child Support District Court	97000		Family Network Blue	\$2,114.26	\$0,00	
Butts (Eberle)	Jessica	Clerk of District Court	97000		E/S Network Blue	\$1,859.60	\$0,00	EAF 6-4 New Dept 62100
Gross	Melissa	Clerk of District Court	97000	Heath	E/C PSBC Network	\$1,738.45	\$0.00	
Hansen	Alice	Clerk of District Court	97000	Heath	E/S Network Blue	\$1,859.60	\$0.00	
lealh	Dori	Clerk of District Court	97000	Heath	E/S Network Blue	\$1,859.60	\$0,00	
letwig	Lisa	Child Support District Court	97000	Healh	Single Network Blue	\$950.47	\$0.00	
Homer	Helen	Clerk of District Court	97000	Heath	Single Network Blue	\$950.47	\$0.00	
Launtsen	Lois	Clerk of District Court	97000	Heath	E/S Network Blue	\$1,859.60	\$0.00	
Mallhai	Amber	Clark of the District Court	97000	Heath	Single Network Blue	\$950.47	\$0.00	
Mogensen	Lynn	Clerk of District Court	97000	Heath	E/S Network Blue	\$1,859.60	\$0.00	
Mulvaney	Lisa	Child Support District Court	97000	Heath	Zero	\$0.00	\$0.00	
Siders	Deanna	Child Support District Court	97000	Heath	Family Network Blue	\$2,114.26	\$0.00	
Smith	Chrislina	Clerk of District Court	97000	Heath	zero	\$0.00	\$0.00	
Ггохеі	Jacquelyn	Clerk of District Court	97000	Healh	Single Network Blue	\$950.47	\$0.00	
Jnderwood	Rose	Clerk of District Court	97000	Heath	Zero	\$0,00	\$0.00	
Browning	Stacy	Juvenile Services LB561	65255	L8561	Single Network Blue	\$950,47	\$0.00	
Greenfelder	David	Slate Ed	65255	LB561	Family PSBC Network	\$1,975.32	\$0.00	
Harris	Clarence	Juvenile Services LB561	65255	LB561	Zero	\$0.00	\$0.00	
Harris-Hogan	Dartene	Juvenile Services LB561	65255	LB561	Single PSBC Network	\$889,16	\$0.00	
Seeba	David	Juvenile Services LB561	65255	LB561	Zero	\$0.00	\$0.00	
Talbott	Emily	Juvenile Services LB561	65255		Single Network Blue	\$950.47	\$0.00	Paying frm LB561 Grant
Thompson	Adam	Juvenile Diversion		LB561	Single Network Blue	\$950.47	\$0.00	
Pirsch	Peter	Mental Health Diversion	97000	Mental Health	Family Network Blue	\$2,114.26	\$0.00	
Hillabrand	Robert	Road Patrol	97000	MH Planning	Family Network Blue	\$2,114.26	\$0.00	
Fountain	Вписе	Planning & Zoning	97000	Planning	Family Network Blue	\$2,114.28	\$0.00	
Lynam	Danne	Planning & Zoning		Planning	Zero	\$0.00	\$0.00	
Craney	Cínda	State Ed		State Ed	Single Network Blue	\$950,47	\$0.00	
Keenan	Daniel	Slate Ed		Slale Ed	Zero	\$0.00	\$0.00	
Piemicky	John	Juvenile Justice Center		State Ed	Zero	\$0.00	\$0.00	
Prestilo	Calherine	State Ed		State Ed	Family Network Blue	\$2,114.26	\$0.00	
Vanwassenhoven	Barbara	State Ed		State Ed	Zero	\$0.00	\$0.00	
Marek	Pamela	Sheriff Admin	_	STOP Vickie Raymond	Family Network Blue E/C PSBC Network	\$2,114.26	\$0.00	
Blankman Burke	Mary Nicholas	Child Support CA Child Support CA		Vickie Raymond	E/C Network Blue	\$1,859.60	\$0.00	
Freese	Theresa	Child Support CA		Vickle Raymond	Zero	\$0.00	\$0.00	
Gibbs	Carrie	Child Support CA		Vickie Raymond	E/C Network Blue	\$1,859.60	\$0.00	
Guilfoyle-Wissing	Lorraine	Child Support CA		Vickie Raymond	Zero	\$0,00	\$0.00	
Kimball	Lynn	Child Support CA	66200	Vickle Raymond	E/S Network Blue	\$1,859.60	\$0.00)
Livingslon	Joshua	Child Support CA	66200	Vickie Raymond	Family PSBC Network	\$1,975.32	\$0.00	
Lockman	Kathleen	Child Support CA	66200	Vickie Raymond	Single Network Blue	\$950,47	\$0.00	
Maddox	Shannon	Child Support CA	66200	Vickie Raymond	Zero	\$0.00	\$0.00	
Martin	Gayella	Child Support CA	66200	Vickie Raymond	Single Network Blue	\$950.47	\$0.00	
					Clask DDDC Mature	#000 4C		5-23 EAF Change to Fund 0 0985 Dept 66200
Matlingly	Lysandra	Child Support CA		Vickie Raymond	Single PSBC Network	\$889.16		
Placzek	Karla Sarah	Child Support CA Child Support CA		Vickie Raymond	Zero Single Network Blue	\$950.47	\$0.00	
Preisinger Raymond	Vickie	Child Support CA		Vickie Raymond	E/S Network Blue	\$1,859.60	\$0.00	
Scott	Joanne	Child Support CA		Vickie Raymond	Family Network Blue	\$2,114.26	\$0.00	
Wilson	Lyndsey	Child Support CA		Vickie Raymond	Single Network Blue	\$950.47	\$0.00	0
								5-23 EAF Change to Fund
Ziemba	Barbette	Child Support CA	6620	Vickle Raymond	Single Network Blue	\$950,47	\$0.0	0 0985 Dept 66200

			-					
Last Name	First Name	Department-Fund	Dept #	Benefits for Grant Information	Coverage	Total County Share	Variance	Comments
Roudebush	Alyson	County Attorney		County Attorney	Family Network Blue	\$2,114.26	\$0.00	
Eret	Jesse	Emergency Management		Emergency Mgmt	Family Blue Print Health	\$1,836,36	\$0.00	
Marshall	Sluarl	Emergency Management		Emergency Mgml	E/S Network Blue	\$1,859.60	\$0.00	
Weisbrodt	Ashlie	General		FG -Mental Health	Family PSBC Network	\$1,975.32	\$0.00	
Herbert	Eric	GIS Fund	64300		Family Blue Print Health		\$0.00	
Kriener	Епс	GIS Fund	64300		Family Network Blue	\$1,836,36	\$0.00	
7	Nicole	GIS Fund	-			\$2,114.26		
Lampe	-		64300		Zero	\$0.00	\$0.00	
Nelsen	Christopher	GIS Fund	64300		Single Blue Print Health	\$827.82	\$0.00	
Blaha	Charlene	Child Support District Court	-	Heath	Family Network Blue	\$2,114.26	\$0.00	
Bulls (Eberle)	Jessica	Clerk of District Court		Heath	E/S Network Blue	\$1,859.60	\$0.00	
Gross	Melissa	Clerk of District Court	_	Healh	E/C PSBC Network	\$1,738,45	\$0.00	
Hansen	Alice	Clerk of District Court	-	Healh	E/S Network Blue	\$1,869.60	\$0.00	
Healh	Dori	Clerk of District Court	-	Heath	E/S Network Blue	\$1,859.60	\$0.00	
Helwig	Lisa	Child Support District Court	97000	Health	Single Network Blue	\$950.47	\$0,00	
Homer	Helen	Clerk of District Court	97000	Healh	Single Network Blue	\$950,47	\$0.00	
Laurilsen	Lois	Clerk of District Court	97000	Heath	E/S Network Blue	\$1,859.60	\$0.00	
Matthai	Amber	Clerk of the District Court	97000	Heath	Single Network Blue	\$950.47	\$0.00	
Mogensen	Lynn	Clerk of District Court	97000	Heath	E/S Network Blue	\$1,859.60	\$0,00	
Mulvaney	Lisa	Child Support District Court	97000	Heath	Zero	\$0.00	\$0.00	
Siders	Deanna	Child Support District Court	97000	Heath	Family Network Blue	\$2,114.26	\$0.00	
Smith	Christina	Clerk of District Court	97000	Heath	zero	\$0.00	\$0.00	
Тгохе	Jacquelyn	Clerk of District Court	+	Heath	Single Network Blue	\$950,47	\$0,00	
Underwood	Rose	Clerk of District Court		Heath	Zero	\$0,00	\$0.00	
Thompson	Adam	Juvenile Diversion	97000		Single Network Blue	\$950.47	\$0.00	
Browning	Stacy	Juvenile Services LB561	65256		Single Network Blue	\$950.47	\$0.00	
Greenfelder	David	State Ed		L8561-2020			\$0.00	
	Clarence		_		Family PSBC Network	\$1,975,32		
Harris		Juvenile Services LB561	_	LB561-2020	Zero	\$0.00	\$0.00	
Harris-Hogan	Darlene	Juvenile Services LB561	65256	<u> </u>	Single PSBC Network	\$889,16	\$0.00	
Seeba	David	Juvanile Services LB561	65256	and the second se	Zero	\$0.00	\$0.00	
Talbolt	Emily	Juvenile Services LB561	65256	1.00	Single Network Blue	\$950.47	\$0.00	
Holdcraft	Kalissa	child support Ca	97000		Single Network Blue	(\$950.47)	80.00	
Pirsch	Peter	Mental Health Diversion	97000		Family Network Blue	\$2,114.26	\$0.00 \$0.00	
Hillabrand Fountain	Robert Bruce	Road Patrol Planning & Zoning	97000	MH Planning Planning	Family Network Blue E/C Network Blue	\$1,604,94	\$0.00	
Lynam	Donna	Planning & Zoning	_	Planning	Zero	\$0.00	\$0.00	
Maresh	Tricia	Jail		road	Zero	\$0.00	\$0.00	
Craney	Cinda	State Ed	6695	State Ed	Single Network Blue	\$950.47	\$0.00	
Keenan	Daniel	State Ed	_	State Ed	Zero	\$0.00	\$0.00	
Piemicky	John	Juvenile Justice Center	_	State Ed	Zero	\$0.00	\$0.00	
Prestito	Catherine	State Ed	_	State Ed	Family Network Blue	\$2,114.26	\$0.00	
Vanwassenhoven	Barbara	State Ed		State Ed	Zero	\$0.00	\$0.00	
Marek	Pamela	Sheriff Admin		STOP	Family Network Blue	\$2,114,26	\$0.00	
Balt	Mark	Child Support CA	_	Vickie Raymond	Single Network Blue	\$950.47	\$0.00	
Blankman	Mary	Child Support CA	_	Vickie Raymond	E/C PSBC Network	\$1,738.45	\$0.00	
Burke	Nicholas	Child Support CA	66200	Vickie Raymond	E/C Network Blue	\$1,859.80	\$0.00	
Freese	Theresa	Child Support CA	66200	Vickie Raymond	Zero	\$0.00	\$0.00	
Gibbs	Carrie	Child Support CA	66200	Vickie Raymond	E/C Network Blue	\$1,859.60	\$0.00	
Guilfoyle-Wissing	Lorraine	Child Support CA	66200	Vickle Raymond	Zera	\$0.00	\$0.00	
Kimball	Lynn	Child Support CA	6820	Vickie Raymond	E/S Network Blue	\$1,859.60	\$0.00	
Livingston	Joshua	Child Support CA	6620		Family PSBC Network	\$1,975.32	\$0.00	
Lockman	Kathleen	Child Support CA		Vickie Raymond	Single Network Blue	\$950.47	\$0.00	
Maddox	Shannon	Child Support CA		Vickie Raymond	Zero	\$0.00	\$0.00	
Martin	Gayella	Child Support CA	_	Vickie Raymond	Single Network Blue	\$950.47	\$0.00	
Mattingly	Lysandra	Child Support CA		Vickie Raymond	Single PSBC Network	\$889.16	\$0.00	
Placzek	Karla	Child Support CA		Vickie Raymond	Zero Single Network Blue	\$0,00	\$0.00	
Preisinger Raymond	Sarah	Child Support CA Child Support CA		Vickie Raymond Vickie Raymond	E/S Network Blue	\$950.47	\$0.00	
Scott	Joanne	Child Support CA		Vickie Raymond	Family Network Blue	\$2,114.26	\$0.00	
Wilson	Lyndsey	Child Support CA		Vickie Raymond	Single Network Blue	\$950.47	\$0.00	
Ziemba	Barbelle	Child Support CA		0 Vickie Raymond	Single Network Blue	\$950,47	\$0.00	
Healey	Kathy	FG Victim Witness 50%		3 Victim Witness	Single Network Blue	\$475.24	\$0.00	
Healey	Kathy	Victim Witness 50%	9700	0 Victim Witness	Single Network Blue	\$475.24	\$0.00	
Morris	Vaneese	FG Victim Wilness 50%		3 Victim Wilness	Single PSBC Network	\$444.58	\$0.00	
Morris	Vaneese	Victim Wilness 50%	_	0 Victim Witness	Single PSBC Network	\$444.58	\$0.00	
Nielsen	JIII	FG Victim Witness 50%	6631	3 Victim Witness	E/C Network Blue	\$929.80	\$0.00	

				Coverage	Benefits for Grants		
Last Name	First Name	Department-Fund	Dept #	Type	Information	Co Share	Comments
Roudebush	Alyson	General	97000	AD&D	County Attorney	\$5,31	Gommenta
Roudebush	Alyson	General	97000	FAMILY	County Attorney	\$66.61	
Roudebush	Alyson	General	97000	LTD	County Attorney	\$47,70	
Eret	Jesse	General	97000	AD&D	Emergency Mgmt	\$3.54	
Marshall	Stuart	General	97000	AD&D	Emergency Mgmt	\$5.31	
Eret	Jesse	General	97000	FAMILY	Emergency Mgmt	\$66.61	
Marshall	Stuart	General	97000	FAMILY	Emergency Mgmt	\$66.61	
Eret	Jesse	General	97000	LTD	Emergency Mgmt	\$24.89	
Marshall	Stuart	General	97000	LTD	Emergency Mgmt	\$36.48	
Browning	Stacy	FG - LB561	65255	AD&D	FG - LB561	\$3.54	
Greenfelder	David	FG - LB561	65255	AD&D	FG - LB561	\$3.54	
Harris	Clarence	FG - LB561	65255	AD&D	FG - LB561	\$3.54	
Harris-Hogan	Darlene	FG - LB561	65255	AD&D	FG - L8561	\$3.54	
Seeba	David	FG - LB561	65255	AD&D	FG - LB561	\$3.45	
Talbott	Emily	FG - LB561	65255	AD&D	FG - LB561	\$3.54	
Greenfelder	David	FG - LB561	65255	FAMILY	FG - LB561	\$66.61	
Harris	Clarence	FG - LB561	65255	FAMILY	FG - LB561	\$66.61	
Browning	Stacy	FG - LB561	65255	LTD	FG - LB561	\$21.02	
Greenfelder	David	FG - LB561	65255	LTD	FG - LB561	\$24.68	
Harris Herris-Hogan	Clarence	FG - LB561	65255	LTD	FG - LB561	\$24.68	
Harris-Hogan	Darlene	FG - LB561	65255	LTD	FG - LB561	\$24.68	
Seeba Talboll	David Emily	FG - LB561 FG - LB561	65255	LTD	FG - LB561	\$20.21	
Browning	Stacy	FG - L8561	65255 65255	SINGLE	FG - LB561 FG - LB561	\$20.84	
Harris-Hogan	Darlene	FG - LB561					
Talbott	Emily	FG - LB561	65255 65255	SINGLE	FG - LB561 FG - LB561	\$34.26	
Herbert	Eric	GIS Fund	64300	AD&D	GIS	\$34.20	
Kriener	Eric	GIS Fund	64300	AD&D	GIS	\$3.54	
Lampe	Nicole	GIS Fund	64300	AD&D	GIS	\$3,54	
Nelsen	Christopher	GIS Fund	64300	AD&D	GIS	\$3.54	
Herbert	Eric	GIS Fund	64300	FAMILY	GIS	\$66.61	
Kriener	Eric	GIS Fund	64300	FAMILY	GIS	\$66.61	
Herbert	Eric	GIS Fund	64300	LTD	GIS	\$47.70	
Kriener	Eric	GIS Fund	64300	LTD	GIS	\$39.31	
Lampe	Nicole	GIS Fund	64300	LTD	GIS	\$33.04	
Nelsen	Christopher	GIS Fund	64300	LTD	GIS	\$31.20	
Lampe	Nicola	GIS Fund	64300	SINGLE	GIS	\$34.26	
Nelsen	Christopher	GIS Fund	64300	SINGLE	GIS	\$34.26	
Blaha	Charlene	Child Support District Court	97000	AD&D	Heath	\$3.54	
Butts (Eberle)	Jessica	General	63100	AD&D	Heath	\$5.31	
Gross	Mellasa	General	97000	AD&D	Heath	\$3.54	
Hansen	Alice	General	97000	AD&D	Heath	\$3.54	
Heath	Dori	General	97000	AD&D	Heath	\$5.31	
Hetwig	Lisa	Child Support District Court	97000	AD&D	Heath	\$3.54	
Horner	Helen	General	97000	AD&D	Heath	\$3.54	
Lauritsen	Lois	General	97000	AD&D	Heath	\$3.54	
Matthai	Amber	General	97000	AD&D	Heath	\$3.54	
Mogensen	Lynn	General	97000	AD&D	Heath	\$3.54	
Mulvaney	Lisa	Child Support District Court	97000	AD&D	Heath	\$3.54	
Siders	Deanna	Child Support District Court	97000	AD&D	Heath	\$3.54	
Smith	Christina	General	97000	AD&D	Heath	\$3,54	
Troxel	Jacquelyn	General Child Support District Court	97000	AD&D	Heath	\$2.31	
Blaha Butte (Ebodo)	Charlene	Child Support District Court	97000	FAMILY	Heath	\$66.61	
Butts (Eberle)	Jessica	General	63100	FAMILY	Heath	\$66,61	
Gross	Melissa	General	97000	FAMILY	Heath	\$66.61	
Hansen Heath	Alice Dori	General General	97000	FAMILY	Heath	\$66.61	
Mulvaney	Lisa	Child Support District Court	97000	FAMILY	Heath	\$66.61	
Siders	Deanna	Child Support District Court		FAMILY	Heath	\$66.61	
Troxel	Jacquelyn	General	97000	FAMILY	Heath Heath	\$66.61	
Biaha	Charlene	Child Support District Court	97000	LTD	Heath	\$22.55	
Butts (Eberle)	Jessica	General	63100	LTD	Heath	\$17.37	
Gross	Melissa	General	97000	LTD	Heath	\$0.00	
Hansen	Alice	General	97000	LTD	Heath	\$15,35	
Heath	Dari	General	97000	LTD	Heath	\$37.47	
L Walter			97000	LTD	Heath	\$19,92	
Hatwig	Lisa	ILDID SUDDON LINNER COUP			L'INNET	010.02	
Hetwig Homer	Lisa Helen	Child Support District Court General			Heath	\$19.92	
Homer	Helen	General	97000	LTD	Heath Heath	\$19.92	
					Heath Heath Heath	\$19.92 \$19.92 \$0.00	

Siders De Smith Cl Troxel Ja Helwig Li Homer Helwig Lauritsen Lo Matthai Ai Mogensen Lj Simmons M Thompson Ai Thompson Ai Thompson Ai Pirsch Pirsch Pirsch P Weisbrodt A Hillabrand R Hillabrand R Fountain B Lynam D Fountain B	First Name Lisa Deanne Christina lacquelyn Lisa Helen Lois Amber Lynn Christina Matthew Adam Matthew Adam Adam Adam Adam Peter Ashile Peter Ashile Peter Ashile Peter Robert Robert Robert Bruce Donna Bruce Donna	Department-Fund Child Support District Court Child Support District Court General Child Support District Court General Child Support District Court General G	Dept # 97000	Type LTD LTD LTD SINGLE SINGLE SINGLE SINGLE SINGLE SINGLE AD&D AD&D LTD LTD SINGLE AD&D AD&D FAMILY LTD LTD LTD LTD LTD CTD FAMILY LTD	Information Heath Heath Heath Heath Heath Heath Heath Heath Heath LB561 LB561 LB561 LB561 LB561 LB561 LB561 Mental Heath Mental Heath Mental Heath Mental Heath Mental Heath Mental Heath Mental Heath	Co Share \$19.42 \$0.00 \$22.55 \$34.26 \$34.26 \$34.26 \$34.26 \$34.26 \$34.26 \$34.26 \$34.26 \$34.26 \$34.26 \$34.26 \$3.54 \$29.62 \$26.17 \$34.26 \$35.31 \$35.31 \$35.54 \$66.61 \$47.70 \$35.31 \$35.31 \$35.31 \$35.31	Comments
Siders De Smith Cl Smith Cl Troxel Ja Helwig Li Homer Helwig Lauritsen Li Matthai Ai Matthai Ai Mogensen Lj Simmons M Thompson Ai Thompson Ai Pirsch Pirsch Pirsch P Weisbrodt A Hillabrand R Hillabrand R Fountain B Lynam D Fountain B	Deanne Christina Iacquelyn Isa Helen Jois Amber Lois Amber Lois Amber Lynn Christina Matthew Adam Adam Adam Adam Peter Ashile Peter Ashile Peter Ashile Peter Bobert Robert Bobert Bruce Donne Bruce	Child Support District Court General General Child Support District Court General	97000 97000	LTD LTD SINGLE SINGLE SINGLE SINGLE SINGLE AD&D AD&D LTD LTD SINGLE AD&D AD&D FAMILY LTD LTD LTD FAMILY	Heath Heath Heath Heath Heath Heath Heath Heath LB561 LB561 LB561 LB561 LB561 LB561 Mental Heath Mental Heath Mental Heath Mental Heath Mental Heath	\$0.00 \$0.00 \$22.55 \$34.26 \$34.26 \$34.26 \$34.26 \$34.26 \$34.26 \$34.26 \$34.26 \$34.26 \$3.54 \$29.62 \$26.17 \$34.26 \$26.17 \$34.26 \$5.31 \$3.54 \$66.61 \$66.61 \$47.70 \$35.31 \$3.54	
Smith Cl Froxel Ja Helwig Ll Horner Helwig Lurisen Lc Auritsen Lc Matthai Air Mogensen Lj Simmons M Thompson Air Thompson Air Pirsch Pirsch Pirsch Pirsch Weisbrodt A Hillabrand R Hillabrand R Hillabrand R Lynam D Fountain B Lynam D Fountain B	Christina lacquelyn .lsa Helen .ois Amber .ynn Christina Matthew Adam Matthew Adam Matthew Adam Peter Adam Peter Ashlie Peter Ashlie Peter Ashlie Robert Robert Bruce Donna Bruce	General	97000 97000	LTD LTD SINGLE SINGLE SINGLE SINGLE SINGLE AD&D LTD LTD SINGLE AD&D AD&D FAMILY LTD LTD LTD FAMILY LTD LTD LTD	Heath Heath Heath Heath Heath Heath Heath LB561 LB561 LB561 LB561 LB561 LB561 Mental Heath Mental Heath Mental Heath Mental Heath Mental Heath Mental Heath	\$0.00 \$22.55 \$34.26 \$34.26 \$34.26 \$34.26 \$34.26 \$34.26 \$34.26 \$3.54 \$29.62 \$26.17 \$34.26 \$5.31 \$3.54 \$6.61 \$66.61 \$47.70 \$35.31 \$3.54	
Froxel Ja Helwig Li Homar Hi Homar Hi Auritsen Lo Auritsen Lo Matthai Ai Mogensen Lj Simmons M Fhompson Ai Simmons M Fhompson Ai Pirsch P Pirsch P Neisbrodt A Hillabrand R Hillabrand R Hillabrand B Lynam D Fountain B Lynam D Fountain B	lacquelyn .lsa .lsa .ois Amber .ynn Christina Matthew Adam Matthew Adam Adam Peter Ashilo Peter Ashilo Peter Ashilo Peter Robert Robert Robert Bruce Donna Bruce	General Child Support District Court General	97000 97000	LTD SINGLE SINGLE SINGLE SINGLE SINGLE AD&D LTD LTD SINGLE AD&D AD&D FAMILY FAMILY LTD LTD LTD LTD FAMILY	Heath Heath Heath Heath Heath Heath LB561 LB561 LB561 LB561 LB561 Mental Heath Mental Heath Mental Heath Mental Heath Mental Heath Mental Heath	\$22.55 \$34.26 \$34.26 \$34.26 \$34.26 \$34.26 \$34.26 \$3.54 \$3.54 \$3.54 \$29.62 \$26.17 \$34.26 \$5.31 \$3.54 \$66.61 \$66.61 \$47.70 \$35.31 \$3.54	
Helwig Li Homer Hi Jorner Hi Jauritsen Lo Matthai Ai Mogensen Ly Smith C Simmons Mi Thompson Ai Simmons Mi Thompson Ai Pirsch Pirsch Pirsch Pirsch Weisbrodt Ai Hillabrand R Hillabrand R Hillabrand R Fountain B Lynam D Fountain B Lynam B	Isa Helen Lois Amber Lynn Christina Matthew Adam Matthew Adam Peter Ashile Peter Ashile Peter Ashile Peter Robert Robert Bruce Donna Bruce	Child Support District Court General	97000 97000	SINGLE SINGLE SINGLE SINGLE SINGLE AD&D AD&D LTD LTD SINGLE AD&D FAMILY FAMILY LTD LTD LTD LTD AD&D FAMILY	Heath Heath Heath Heath Heath LB561 LB561 LB561 LB561 LB561 Mental Heath Mental Heath Mental Heath Mental Heath Mental Heath Mental Heath	\$34.26 \$34.26 \$34.26 \$34.26 \$34.26 \$3.54 \$3.54 \$29.62 \$26.17 \$34.26 \$5.31 \$3.54 \$66.61 \$66.61 \$47.70 \$35.31 \$3.54	
Homer Hi Lauritsen Lo Jauritsen Lo Matthai Ai Mogensen Ly Smith C Simmons M Thompson Ai Simmons M Thompson Ai Pirsch P Weisbrodt A Pirsch P Weisbrodt A Hillabrand R Hillabrand R Fountain B Lynam D Fountain B	Helen Lois Amber Lynn Christina Matthew Adam Adam Peter Ashlie Peter Ashlie Peter Ashlie Peter Robert Robert Bruce Donna Bruce	General	97000 97000	SINGLE SINGLE SINGLE SINGLE AD&D AD&D LTD LTD SINGLE AD&D FAMILY FAMILY LTD LTD LTD AD&D FAMILY	Heath Heath Heath Heath LB561 LB561 LB561 LB561 LB561 Mental Heath Mental Heath Mental Heath Mental Heath Mental Heath Mental Heath	\$34.26 \$34.26 \$34.26 \$34.26 \$3.54 \$3.54 \$3.54 \$29.62 \$26.17 \$34.26 \$5.31 \$3.54 \$66.61 \$66.61 \$47.70 \$35.31 \$3.54	
auritsen Lo Matthai Ai Mogensen Ly Smith C Simmons M Thompson A Simmons M Thompson A Thompson A Pirsch P Weisbrodt A Pirsch P Weisbrodt A Pirsch P Weisbrodt A Hillabrand R Hillabrand R Hillabrand R Hillabrand R Hillabrand B Lynam D Fountain B Lynam D	ois ois Amber Jnn Christina Matthew Adam Adam Peter Ashlie Peter Ashlie Robert Robert Bruce Bruce Bruce Bruce	General	97000 97000	SINGLE SINGLE SINGLE AD&D AD&D LTD LTD SINGLE AD&D FAMILY FAMILY LTD LTD AD&D FAMILY	Heath Heath Heath LB561 LB561 LB561 LB561 LB561 Mental Heath Mental Heath Mental Heath Mental Heath Mental Heath Mental Heath Mental Heath Mental Heath	\$34.26 \$34.26 \$34.26 \$3.54 \$3.54 \$29.62 \$26.17 \$34.26 \$5.31 \$3.54 \$66.61 \$47.70 \$35.31 \$3.54	
Matthai Ai Mogensen Ly Smith C Simmons M Fhompson Ai Simmons M Thompson Ai Thompson Ai Pirsch P Weisbrodt A Pirsch P Weisbrodt A Hillabrand R Hillabrand R Fountain B Lynam D Fountain B Lynam D	Amber Lynn Christina Matthew Adam Adam Peter Ashile Peter Ashile Peter Ashile Robert Robert Robert Bruce Donna Bruce	General	97000 97000	SINGLE SINGLE SINGLE AD&D LTD LTD SINGLE AD&D AD&D FAMILY LTD LTD LTD LTD AD&D FAMILY	Heath Heath LB561 LB561 LB561 LB561 LB561 Mental Heath Mental Heath Mental Heath Mental Heath Mental Heath Mental Heath Mental Heath Mental Heath	\$34.26 \$34.26 \$34.26 \$3.54 \$29.62 \$26.17 \$34.26 \$5.31 \$3.54 \$66.61 \$47.70 \$35.31 \$3.54	
Mogensen Ly Smith C Simmons M Fhompson A Simmons M Fhompson A Pirsch P Neisbrodt A Pirsch P Neisbrodt A Pirsch P Neisbrodt A Pirsch P Neisbrodt A Hillabrand R Hillabrand R Hillabrand R Hillabrand R Hillabrand R Hillabrand B Lynam D Fountain B Lynam D	ynn Christina Matthew Adam Matthew Adam Adam Peter Ashlie Peter Ashlie Robert Broce Bruce Bruce Bruce	General	97000 97000	SINGLE SINGLE AD&D LTD LTD SINGLE AD&D AD&D FAMILY LTD LTD AD&D FAMILY	Heath Heath LB561 LB561 LB561 LB561 Mental Heath Mental Heath Mental Heath Mental Heath Mental Heath Mental Heath Mental Heath Mental Heath	\$34.26 \$34.26 \$3.54 \$29.62 \$26.17 \$34.26 \$5.31 \$3.54 \$66.61 \$66.61 \$47.70 \$35.31 \$3.54	
Smith C Simmons M Thompson A Simmons M Thompson A Thompson A Pirsch P Weisbrodt A Pirsch P Weisbrodt A Pirsch P Weisbrodt A Hillabrand R Hillabrand R Hillabrand B Lynam D Fountain B Lynam D Fountain B	Christina Matthew Adam Adam Adam Peter Ashile Peter Ashile Peter Ashile Robert Robert Robert Bruce Donna Bruce	General	97000 97000 97000 97000 97000 97000 97000 97000 97000 97000 97000 97000 97000 97000 97000 97000 97000 97000 97000	SINGLE AD&D AD&D LTD LTD SINGLE AD&D FAMILY FAMILY LTD LTD AD&D FAMILY	Heath LB561 LB561 LB561 LB561 Mental Heath Mental Heath Mental Heath Mental Heath Mental Heath Mental Heath Mental Heath Mental Heath	\$34.26 \$3.54 \$29.62 \$26.17 \$34.26 \$5.31 \$3.54 \$66.61 \$47.70 \$35.31 \$3.54	
Simmons M Thompson A Simmons M Thompson A Thompson A Pirsch P Weisbrodt A Pirsch P Weisbrodt A Hillabrand R Hillabrand R Hillabrand B Lynam D Fountain B Lynam D Fountain B	Matthew Adam Matthew Adam Peter Ashile Peter Ashile Peter Robert Robert Bruce Donne Bruce	General	97000 97000 97000 97000 97000 97000 97000 97000 97000 97000 97000 97000 97000 97000 97000 97000 97000 97000	AD&D AD&D LTD SINGLE AD&D FAMILY FAMILY LTD AD&D FAMILY	LB561 LB561 LB561 LB561 Mental Health Mental Health Mental Health Mental Health Mental Health Mental Health Mental Health Mental Health	\$3.54 \$3.54 \$29.62 \$26.17 \$34.26 \$5.31 \$3.54 \$66.61 \$66.61 \$47.70 \$35.31 \$3.54	
Fhompson A. Simmons M. Thompson A. Pirsch P. Veisbrodt A. Pirsch P. Weisbrodt A. Hillabrand R. Hillabrand R. Hillabrand R. Hillabrand B. Lynam D. Fountain B. Lynam D. Fountain B.	Adam Matthew Adam Peter Ashile Peter Ashile Peter Ashile Robert Robert Robert Bruce Donna Bruce	General General General General General General General General General General General General General General General General General	97000 97000 97000 97000 97000 97000 97000 97000 97000 97000 97000 97000 97000 97000 97000 97000 97000	AD&D LTD SINGLE AD&D FAMILY FAMILY LTD LTD AD&D FAMILY	LB561 LB561 LB561 Mental Health Mental Health Mental Health Mental Health Mental Health Mental Health Mental Health Mental Health	\$3.54 \$29.62 \$26.17 \$34.26 \$5.31 \$3.54 \$66.61 \$66.61 \$47.70 \$35.31 \$3.54	
Simmons M Thompson A Thompson A Dirsch P Weisbrodt A Pirsch P Weisbrodt A Pirsch P Weisbrodt A Hillabrand R Hillabrand R Hillabrand R Hillabrand R Hillabrand R Hillabrand B Lynam D Fountain B Lynam D	Matthew Adam Peter Ashile Peter Ashile Peter Ashile Robert Robert Robert Bruce Donna Bruce	General General General General General General General General General General General General General General General General	97000 97000 97000 97000 97000 97000 97000 97000 97000 97000 97000 97000 97000 97000 97000	LTD LTD SINGLE AD&D FAMILY FAMILY LTD LTD AD&D FAMILY	LB561 LB561 Mental Health Mental Health Mental Health Mental Health Mental Health Mental Health Mental Health MH Planning	\$29.62 \$26.17 \$34.26 \$5.31 \$66.61 \$66.61 \$47.70 \$35.31 \$3.54	
Thompson A Thompson A Pirsch P Weisbrodt A Pirsch P Weisbrodt A Pirsch P Weisbrodt A Hillabrand R Hillabrand R Fountain B Lynam D Fountain B Lynam D	Adam Adam Peter Ashile Peter Ashile Peter Ashile Robert Robert Robert Bruce Donna Bruce	General General General General General General General General General General General General General General	97000 97000 97000 97000 97000 97000 97000 97000 97000 97000 97000 97000 97000 97000	LTD SINGLE AD&D FAMILY FAMILY LTD LTD AD&D FAMILY	LB561 LB561 Mental Health Mental Health Mental Health Mental Health Mental Health Mental Health MH Planning	\$26.17 \$34.26 \$5.31 \$3.54 \$66.61 \$47.70 \$35.31 \$3.54	
Thompson A Pirsch P Weisbrodt A Pirsch P Weisbrodt A Pirsch P Weisbrodt A Hillabrand R Hillabrand R Hillabrand R Hillabrand R Hullabrand B Lynam D Fountain B Lynam D	Adam Peter Ashile Peter Ashile Peter Ashile Robert Robert Bruce Donne Bruce	Ceneral General General General General General General General General General General General General	97000 97000 97000 97000 97000 97000 97000 97000 97000 97000 97000 97000 97000	SINGLE AD&D AD&D FAMILY FAMILY LTD LTD AD&D FAMILY	LB561 Mental Health Mental Health Mental Health Mental Health Mental Health Mental Health MH Planning	\$34.26 \$5.31 \$3.54 \$66.61 \$47.70 \$35.31 \$3.54	
Pirsch P. Neisbrodt A Pirsch P Meisbrodt A Dirsch P Meisbrodt A Hillabrand R Hillabrand R Hillabrand R Fountain B Lynam D Fountain B Lynam D	Peter Ashile Peter Ashile Peter Ashile Robert Robert Bruce Donne Bruce	General General General General General General General General General General General	97000 97000 97000 97000 97000 97000 97000 97000 97000 97000 97000 97000	AD&D AD&D FAMILY FAMILY LTD LTD AD&D FAMILY	Mental Health Mental Health Mental Health Mental Health Mental Health Mental Health MH Planning	\$5.31 \$3.54 \$66.61 \$47.70 \$35.31 \$3.54	
Weisbrodt A Pirsch P Weisbrodt A Pirsch P Weisbrodt A Hillabrand R Hillabrand R Hillabrand R Fountain B Lynam D Fountain B Lynam D Fountain B Lynam D	Ashile Peter Ashile Ashile Robert Robert Bruce Donne Bruce	General General General General General General General General General General	97000 97000 97000 97000 97000 97000 97000 97000 97000 97000	AD&D FAMILY FAMILY LTD LTD AD&D FAMILY	Mental Health Mental Health Mental Health Mental Health Mental Health MH Planning	\$3.54 \$66.61 \$47.70 \$35.31 \$3.54	
Prisch P Neisbrodt A Pirsch P Neisbrodt A Hillabrand R Hillabrand R Hillabrand R Fountain B Fountain B Lynam D Fountain B Lynam D	Peter Ashlie Peter Ashlie Robert Robert Bruce Donne Bruce	General General General General General General General General General	97000 97000 97000 97000 97000 97000 97000 97000 97000	FAMILY FAMILY LTD LTD AD&D FAMILY	Mental Health Mental Health Mental Health Mental Health MH Planning	\$66.61 \$66.61 \$47.70 \$35.31 \$3.54	
Weisbrodt A Pirsch P Weisbrodt A Hillabrand R Hillabrand R Hillabrand R Hillabrand R Lynam D Fountain B Lynam D Fountain B Lynam D	Ashlie Peter Ashlie Robert Robert Bruce Donna Bruce	General General General General General General General General	97000 97000 97000 97000 97000 97000 97000 97000	FAMILY LTD LTD AD&D FAMILY	Mental Health Mental Health Mental Health MH Planning	\$66.61 \$47.70 \$35.31 \$3.54	
Pirsch P Weisbrodt A Hillabrand R Hillabrand R Hillabrand R Hillabrand R Fountain B Lynam D Fountain B Lynam D Fountain B	Peter Ashlia Robert Robert Bruce Donna Bruce	General General General General General General General	97000 97000 97000 97000 97000 97000 97000	LTD LTD AD&D FAMILY	Mental Health Mental Health MH Planning	\$47.70 \$35.31 \$3.54	
Weisbrodt A Hillabrand R Hillabrand R Hillabrand R Fountain B Lynam D Fountain B Lynam D Fountain B	Ashlie Robert Robert Bruce Donne Bruce	General Ganeral General General General General	97000 97000 97000 97000 97000 97000	LTD AD&D FAMILY	Mental Health MH Planning	\$35.31 \$3.54	
Hillabrand R Hillabrand R Hillabrand R Fountain B Lynam D Fountain B Lynam D Fountain B	Robert Robert Bruce Donna Bruce	Ganeral General General General General	97000 97000 97000 97000	AD&D FAMILY	MH Planning	\$3.54	
Hillabrand R Hillabrand R Fountain B Lynam D Fountain B Lynam D Fountain B	Robert Robert Bruce Donna Bruce	General General General General	97000 97000 97000	FAMILY			
Hillabrand R Hillabrand R Fountain B Lynam D Fountain B Lynam D Fountain B	Robert Robert Bruce Donna Bruce	General General General General	97000 97000		MH Planning	866 64	
Hillabrand R Fountain B Lynam D Fountain B Lynam D Fountain B	Robert Bruce Donna Bruce	General General General	97000			900.01	
Fountain B Lynam D Fountain B Lynam D Fountain B	Bruce Donna Bruce	General General	97000		MH Planning	\$39.08	
Lynam D Fountain B Lynam D Fountain B	Donna Bruce	General		AD&D	Planning	\$5.31	
Fountain B Lynam D Fountain B	Bruce	No. of Concession, Name	97000	AD&D	Planning	\$5.31	
Lynam D Fountain B	All and the second s	IS STREET, BUILDING	97000	FAMILY	Planning	\$86.61	
Fountain B		General	97090	FAMILY	Planning	\$66.61	
	Bruce	General	97000	LTD	Planning	\$47.70	
Lamon III III	Donna	General	97000	LTD	Planning	\$47.70	
		State Ed	66951	AD&D	State Ed	\$3.45	
	Cinda		66951	AD&D	State Ed	\$3.45	
19 Internet in the second s	Daniel	State Ed		AD&D	State Ed	\$3.54	
	John	State Ed	66951		and the second se	\$3.54	
	Catherine	State Ed	66951	AD&D	State Ed	\$2.66	
	Barbara	State Ed	66951	AD&D	State Ed	\$66,61	
	Catherine	State Ed	66951	FAMILY	State Ed		
	Cinda	State Ed	66951	LTD	State Ed	\$47.70	
	Daniel	State Ed	66951	LTD	State Ed	\$43,57	
	John	State Ed	66951	LTD	State Ed	\$24.68	
	Catherine	State Ed	66951	LTD	State Ed	\$22.32	
	Barbara	State Ed	66951	LTD	State Ed	\$47.70	
	Cinda	State Ed	66951	SINGLE	State Ed	\$34.26	
	Pamela	General	97000	AD&D	STOP	\$3.54	
A DESCRIPTION OF A DESC	Pamela	General	97000	FAMILY	STOP	\$66.61	(i)
Marek F	Pamela	General	97000	LTO	STOP	\$21.50	
and the second se	Mary	Child Supp County Attorney	66200	AD&D	Vickle Raymond	\$3.54	
Burke N	Nicholas	Child Supp County Attorney	66200	AD&D	Vickie Raymond	\$3.54	
Freese 1	Theresa	Child Supp County Attorney	66200	AD&D	Vickie Raymond	\$2,31	
Gibbs	Carrie	Child Supp County Attorney	66200	AD&D	Vickie Raymond	\$3.54	
Guilfoyle-Wissing	Lorraine	Child Supp County Attorney	66200	AD&D	Vickie Raymond	\$3.54	
Kimball	Lynn	Child Supp County Attorney	66200	AD&D	Vickie Raymond	\$3.54	
	Joshua	Child Supp County Attorney	66200	AD&D	Vickie Reymond	\$5.31	
	Kathleen	Child Supp County Attorney	66200	AD&D	Vickie Raymond	\$2.31	
	Shannon	Child Supp County Attorney	66200	AD&D	Vickie Raymond	\$3.54	
	Gayella	Child Supp County Attorney	66200	AD&D	Vickie Raymond	\$2.31	
	Lysandra	Child Supp County Attorney	66200	AD&D	Vickie Raymond	\$3.54	
	Karla	Child Supp County Attorney	66200	AD&D	Vickie Raymond	\$3.54	
	Sarah	Child Supp County Attorney	66200	AD&D	Vickie Raymond	\$5.31	
and the second	Vickie	Child Supp County Attorney	66200	AD&D	Vickie Raymond	\$5.31	
	Joanne	Child Supp County Attorney	66200	AD&D	Vickle Raymond	\$3.54	
	Lyndsey	Child Supp County Attorney	66200	AD&D	Vickie Raymond	\$3.54	
and the second se	Barbette	Child Supp County Attorney	66200	AD&D	Vickie Raymond	\$3.54	
	Mary	Child Supp County Attorney	66200	FAMILY	Vickle Raymond	\$68.61	
		Child Supp County Attorney	66200	FAMILY	Vickie Raymond	\$66.61	
	Nicholas Theresa	Child Supp County Attorney	66200	FAMILY	Vickie Raymond	\$66.61	
			66200	FAMILY	Vickie Raymond	\$66.61	
	Carrie	Child Supp County Attorney	66200	FAMILY	Vickie Raymond	\$66.61	
Guilfoyle-Wissing	Lorraine	Child Supp County Attorney		FAMILY	Vickie Raymond	\$66.61	
Kimball	Lynn	Child Supp County Attorney	66200	FAMILY		\$66.61	
	Vickie Joanne	Child Supp County Attorney Child Supp County Attorney	66200	FAMILY		\$66.61	

				Coverage	Benefits for Grants		
Last Name	First Name	Department-Fund	Dept #	Туре	Information	Co Share	Comments
Frederick	Kyla	General	97000	AD&D	Corrections	\$5.31	
Hubbard	John	General	97000	AD&D	Corrections	\$5.31	
Frederick	Kyla	General	97000	LTD	Corrections	\$28,59	
Frederick	Kyla	General	97000	LTD	Corrections	(3)66 69)	
Hubbard	John	General	97000	LTD	Corrections	\$46.77	
Roudebush	Alyson	General	97000	AD&D	County Attorney	\$5.31	
Roudebush	Alyson	General	97000	FAMILY	County Attorney	\$66,61	
Roudebush	Alyson	General	97000	LTD	County Attorney	\$40.30	
Roudebush	Alyson	General	97000	LTD	County Attorney	(\$68.74)	
Eret	Jesse	General	97000	AD&D	Emergency Mgmt	\$3.54	
Marshall	Stuart	General	97000	AD&D	Emergency Mgmt	\$5.31	
Eret	Jesse	General	97000	FAMILY	Emergency Mgmt	\$66.61	
Marshall	Stuart	General	97000	FAMILY	Emergency Mgmt	\$66.61	
Eret	Jesse	General	97000	LTD	Emergency Mgmt	\$25.38	
Marshall	Stuart	General	97000	LTD	Emergency Mgmt	\$38.63	
Browning	Slacy	FG - LB561	65257	AD&D	FG - LB561	\$3.54	
Greenfelder	David	FG - LB561	65257	AD&D	FG - L8561	\$3.54	
Harris	Clarence	FG - LB661	65257	AD&D	FG - LB561	\$3.54	
Harris-Hogan	Darlene	FG - LB561	65257	AD&D	FG - LB561	\$3.54	
Seeba	David	FG - LB561	65257	AD&D	FG - LB561	\$3.45	
Talbott	Emily	FG - LB561	65257	AD&D	FG - LB561	\$3.54	
Greenfelder	David	FG - LB561	65257	FAMILY	FG - L8561	\$66.61	
Harris	Clarence	FG - LB561	65257	FAMILY	FG - LB561	\$66.61	
Browning	Stacy	FG - L8561	65257	LTD	FG - LB561	\$21.44	
Greenfelder	David	FG - LB561	65257	LTD	FG - LB561	\$25.17	
Harris	Clarence	FG - LB661	65257	LTD	FG - LB561	\$25.17	
Harris-Hogan	Darlene	FG - LB561	65257	LTD	FG - LB561	\$25.17	
Seeba	David	FG - LB661	65257	LTD	FG - LB561	\$20.22	
Seeba	David	FG - L8561	65257	LTD	FG - LB661	\$0.07	
Talbott	Emily	FG - L8661	65257	LTD	FG - L8661	\$21.26	
Browning	Stacy	FG - LB561	65257	SINGLE	FG - LB561	\$34.26	
Harris-Hogan	Darlene	FG - LB561	65257	SINGLE	FG - LB561	\$34.26	
Talbott	Emily	FG - LB561	65257	SINGLE	FG - LB561	\$34.26	
Herbert	Eric	GIS Fund	64300	AD&D	GIS	\$3.54	
Kriener	Eric	GIS Fund	64300	AD&D	GIS	\$3.54	
Lampe	Nicole	GIS Fund	64300	AD&D	GIS	\$3.54	
Nelsen	Christopher	GIS Fund	64300	AD&D	GIS	\$3.54	
Herbert	Eric	GIS Fund	64300	FAMILY	GIS	\$66.61	
Kriener	Eric	GIS Fund	64300	FAMILY	GIS	\$65.61	
Herbert	Eric	GIS Fund	64300	LTD	GIS	\$47.70	
Kriener	Eric	GIS Fund	84300	LTD	GIS	\$40.10	
Lampe	Nicole	GIS Fund	64300	LTD	GIS	\$33.04	
Nelsen	Christopher	GIS Fund	64300	LTD	GIS	\$31.83	
Lampe	Nicole	GIS Fund	64300	SINGLE	GIS	\$34.26	
Nelsen	Christopher	GIS Fund	64300	SINGLE	GIS	\$34.26	
Blaha	Charlene	Child Support District Court	97000	AD&D	Heath	\$3.54	
Butts (Eberle)	Jessica	General	63100	AD&D	Heath	\$5.31	
Gross	Melissa	General	97000	AD&D	Heath	\$3.54	
Hansen	Alice	General	97000	AD&D	Heath	\$3.54	
Heath	Dori	General	97000	AD&D	Heath	\$5.31	
Helwig	Lisa	Child Support District Court	97000	AD&D	Heath	\$3.54	
Homer	Helen	General	97000	AD&D	Heath	\$3.54	
Lauritsen	Lois	General	97000	AD&D	Heath	\$3.54	
Matthai	Amber	General	97000	AD&D	Heath	\$3.54	
Mogensen	Lynn	General	97000	AD&D	Heath	\$3.54	
Mulvaney	Lisa	Child Support District Court	97000	AD&D	Heath	\$3.54	
Siders	Deanna	Child Support District Court	97000	AD&D	Heath	\$3.54	
Smith	Christina	General	97000	AD&D	Heath	\$3.54	
Troxel	Jacquelyn	General	97000	AD&D	Heath	\$2.31	
Blaha	Charlene	Child Support District Court	97000	FAMILY	Heath	\$66.61	
Butts (Eberle)	Jessica	General	63100	FAMILY	Heath	\$66.61	
Gross	Melissa	General	97000	FAMILY	Heath	\$66.61	
Hansen	Alice	General	97000	FAMILY	Heath	\$66.61	
Heath	Dori	General	97000	FAMILY	Heath	\$66.61	
Mulvaney	Lisa	Child Support District Court	97000	FAMILY	Heath	\$66.61	
Siders	Deanna	Child Support District Court	97000	FAMILY	Heath	\$66.61	
Troxel	Jacquelyn	General	97000	FAMILY	Heath	\$66.61	
Blaha	Charlene	Child Support District Court	97000	LTD	Heath	\$23.00	
Butts (Eberle)	Jessice	General	63100	LTD	Heath	\$37.47	
			63100	LTD	Heath	\$120.60	

8-August 2019 MetLife xlsm

				Coverage	Benefits for Grants		_
Last Name	First Name	Department-Fund	Dept #	Туре	Information	Co Share	Comments
Hansen	Alice	General	97000	LTD	Heath	\$15.65	
Heath	Dori	General	97000	LTD	Heath	\$42.89	
Helwig	Lisa	Child Support District Court	97000	LTD	Heath	\$20.32	
Homer	Helen	General	97000	LTD	Heath	\$20.32	
Lauritsen	Lois	General	97000	LTD	Heath	\$20.32	
Mulvaney	Lisa	Child Support District Court	97000	LTD	Heath	\$20.57	
Troxel	Jacquelyn	General	97000	LTD	Heath	\$23.00	
Helwig	Lisa	Child Support District Court	97000	SINGLE	Heath	\$34.26	
Homer	Helen	General	97000	SINGLE	Heath	\$34.26	
Lauritsen	Lois	General	97000	SINGLE	Heath	\$34.26	
Matthai	Amber	General	97000	SINGLE	Heath	\$34.26	
Mogensen	Lynn	General	97000	SINGLE	Heath	\$34.26	
Smith	Christina	General	97000	SINGLE	Heath	\$34.26	
Simmons	Matthew	General	97000	AD&D	LB561	\$3.54	
Thompson	Adam	General	97000	AD&D	LB561	\$3.54	
Simmons	Matthew	General	97000	LTD	LB561	\$30.21	
Thompson	Adem	General	97000	LTD	LB661	\$26.69	
Thompson	Adam	General	97000	SINGLE	LB561	\$34.26	
Pirsch	Peter	General	97000	AD&D	Mental Health	\$5.31	
Weisbrodt	Ashlie	General	97000	AD&D	Mental Health	\$3.54	
Pirsch	Paler	General	97000	FAMILY	Mental Health	\$66.61	
Weisbrodt	Ashlie	General	97000	FAMILY	Mental Health	\$66.61	
Pirsch	Peter	General	97000	LTD	Mental Health	\$35.52	
Pirsch	Peter	General	97000	LTD	Mental Health	(\$99.47)	
Weisbrodt	Ashlie	General	97000	LTD	Mental Health	\$25.33	
Hillabrand	Robert	General	97000	AD&D	MH Planning	\$3.54	
Hillabrand	Robert	General	97000	FAMILY	MH Planning	\$66,61	
Hillabrand	Robert	General	97000	LTD	MH Planning	\$40.25	
Fountain	Bruce	General	97000	AD&D	Planning	\$5.31	
Lynam	Donna	General	97000	AD&D	Planning	\$5.31	
Fountain	Bruce	General	97000	FAMILY	Planning	\$66.61	
Lynam	Donna	General	97000	FAMILY	Planning	\$66.61	
Fountain	Bruce	General	97000	LTD	Planning	\$47.70	
Lynam	Donna	General	97000	LTD	Planning	\$40.09	
Lynam	Donna	General	97000	LTD	Planning	(\$58.73)	
Craney	Cinda	State Ed	66951	AD&D	State Ed	\$3.45	
Keenan	Daniel	State Ed	66951	AD&D	State Ed	\$3.45	
Piemicky	John	State Ed	66951	AD&D	State Ed	\$3.54	
Prestito	Catherine	State Ed	66951	AD&D	State Ed	\$3.54	
Vanwassenhoven	Barbara	State Ed	66951	AD&D	State Ed	\$2.66	
Prestito	Catherine	State Ed	66951	FAMILY	State Ed	\$66.61	
	Cinda	State Ed	66951	LTD	State Ed	\$20.99	
Craney Craney	Cinda		66951	LTD	State Ed	15186.97	
		State Ed	66951	LTD	State Ed	\$21.79	
Keenan	Daniel			LTD	State Ed	(3152,46)	
Keenan	Daniel	State Ed	66951			\$25.17	
Piernicky	John	State Ed	66951	LTD	State Ed		
Prestito	Catherine	State Ed	66951	LTD	State Ed	\$22.77	
Vanwassenhoven	Barbara	State Ed	66951	LTD	State Ed	\$27.44	
Vanwassenhoven	Barbara	State Ed	66951		State Ed	(\$141.82)	
Craney	Cinda	State Ed	66951	SINGLE	State Ed	\$34.26	
Marek	Pamela	General	97000	AD&D	STOP	\$3.54	
Marek	Pamela	General	97000	FAMILY	STOP	\$66.61	
Marek	Pamela	General	97000	LTD	STOP	\$22.77	
Marek	Pamela	General	97000	LTD	STOP	\$0.82	
Blankman	Mary	Child Supp County Attorney	66200	AD&D	Vickie Raymond	\$3.54	
Burke	Nicholas	Child Supp County Attorney	66200	AD&D	Vickie Raymond	\$3.54	
Freese	Theresa	Child Supp County Attorney	66200	AD&D	Vickie Raymond	\$2.31	
Gibbs	Carrie	Child Supp County Attorney	66200	AD&D	Vickie Raymond	\$3.54	
Gullfoyle-Wissing	Lorraine	Child Supp County Attorney	66200	AD&D	Vickie Raymond	\$3.54	
Kimbell	Lynn	Child Supp County Attorney	66200	AD&D	Vickie Raymond	\$3.54	
Livingston	Joshua	Child Supp County Attorney	68200	AD&D	Vickie Raymond	\$5.31	
Lockman	Kathleen	Child Supp County Attorney	66200	AD&D	Vickie Raymond	\$2.31	
Maddox	Shannon	Child Supp County Attorney	66200	AD&D	Vickle Raymond	\$3.54	
Martin	Gayella	Child Supp County Attorney	66200	AD&D	Vickie Raymond	\$2.31	
Mattingly	Lysendra	Child Supp County Attomey	66200	AD&D	Vickie Raymond	\$3.54	
Placzek	Karla	Child Supp County Allomey	66200	AD&D	Vickle Raymond	\$3.54	
Preisinger	Sarah	Child Supp County Attorney	66200	AD&D	Vickie Raymond	\$5.31	
Raymond	Vickle	Child Supp County Attorney	66200	AD&D	Vickie Raymond	\$1.77	
Scott	Joanne	Child Supp County Attorney	66200	AD&D	Vickie Raymond	\$3.54	

				Coverage	Benefits for Grants		
Last Name	First Name	Department-Fund	Dept #	Туре	Information	Co Share	Comments
Frederick	Kyla	General	97000	AD&D	Corrections	\$5.31	
Hubbard	John	General	97000	AD&D	Corrections	\$5.31	
Frederick	Kyla	General	97000	LTD	Corrections	\$28.59	
Hubbard	John Alyson	General	97000	LTD	Corrections	\$46.77	
Roudebush Roudebush		General	97000	AD&D	County Attorney	\$5.31	
Roudebush	Alyson	General General	97000	FAMILY LTD	County Attorney	\$66.61 \$40.30	
Eret	Jesse	General	97000	AD&D	County Attorney	\$3.54	
Marshall	Stuart	General	97000	AD&D AD&D	Emergency Mgmt Emergency Mgmt	\$5.31	
Eret	Jesse	General	97000	FAMILY	Emergency Mgmt	\$66.61	
Marshall	Stuart	General	97000	FAMILY	Emergency Mgmt	\$66.61	
Eret	Jesse	General	97000	LTD	Emergency Mgmt	\$25,38	
Marshall	Stuart	General	97000	LTD		\$38.63	
Browning	Stacy	FG - L8661	65257	AD&D	Emergency Mgmt FG - LB561	\$3.54	
Greenfelder	David	FG - LB561	65257	AD&D	FG - LB561	\$3.54	
Harris	Clarence	FG - LB561	65257	AD&D	FG - LB561	\$3.54	
Harris-Hogan	Darlene	FG - LB561	65257	AD&D	FG - LB561	\$3.54	
Samuelson	Kimberly	FG - LB561	65257	AD&D AD&D	FG - LB561	\$5.31	
Talbott	Emily	FG - LB661	65257	AD&D AD&D	FG - LB561	\$3.54	
Greenfelder	David	FG - LB561	65257	FAMILY	FG - LB561	\$86.61	
Harris	Clarence	FG - LB561	65257	FAMILY	FG - LB661	\$66.61	
Samuelson	Kimberly	FG - LB561	65257	FAMILY	FG - LB561	\$66.61	
Browning	Stacy	FG - LB561	65257		FG - LB661	\$21.44	
Greenfelder	David	FG - LB561	65257	LTD	FG - LB561	\$25,17	
Harris	Clarence	FG - LB561	65257	LTD	FG - LB561	\$25.17	
Harris-Hogan	Darlene	FG - LB561	65257	LTD	FG - LB561	\$25,17	
Talbott	Emily	FG - LB561	65257	LTD	FG - LB561	\$23.17	
Browning	Stacy	FG - LB561	65257	SINGLE	FG - LB561	\$34,26	
Herris-Hogan	Darlene	FG - LB561	65257	SINGLE	FG - LB561	\$34.26	
Talbott	Emily	FG - LB561	65257	SINGLE	FG - LB561	\$34.28	
Herbert	Eric	GIS Fund	64300	AD&D	GIS	\$3.54	
Kriener	Eric	GIS Fund	84300	AD&D	GIS	\$3.54	
Lampe	Nicole	GIS Fund	64300	AD&D	GIS	\$3.54	
Nelsen	Christopher	GIS Fund	64300	AD&D	GIS	\$3.54	
Herbert	Eric	GIS Fund	64300	FAMILY	GIS	\$68.61	
Kriener	Eric	GIS Fund	64300	FAMILY	GIS	\$66.61	
Herbert	Eric	GIS Fund	64300	LTD	GIS	\$47.70	
Kriener	Eric	GIS Fund	84300	LTD	GIS	\$40.10	
Lampa	Nicole	GIS Fund	64300	LTD	GIS	\$33.04	
Nelsen	Christopher	GIS Fund	64300	LTD	GIS	\$31.83	
Lampe	Nicole	GIS Fund	64300	SINGLE	GIS	\$34.26	
Nelsen	Christopher	GIS Fund	64300	SINGLE	GIS	334.28	
Blaha	Charlene	Child Support District Court	97000	AD&D	Heath	\$3.54	
Butts (Eberle)	Jessica	General	63100	AD&D	Heath	\$5.31	
Gross	Melissa	General	97000	AD&D	Heath	\$3.54	
Hansen	Alice	General	97000	AD&D	Heath	\$3.54	
Heath	Dori	General	97000	AD&D	Heath	\$5.31	
Helwig	Lisa	Child Support District Court	97000	AD&D	Heath	\$3.54	
Horner	Helen	General	97000	AD&D	Heath	\$3.54	
Lauritsen	Lois	General	97000	AD&D	Heath	\$3.54	
Matthai	Amber	General	97000	AD&D	Heath	\$3.54	
Mogensen	Lynn	General	97000	AD&D	Heath	\$3.54	
Mulvaney	Lisa	Child Support District Court	97000	AD&D	Heath	\$3.54	
Siders	Deanna	Child Support District Court	97000	AD&D	Heath	\$3.54	
Smith	Christina	General	97000	AD&D	Heath	\$3.54	
Troxel	Jacquelyn	General	97000	AD&D	Heath	\$2.31	
Blaha	Charlene	Child Support District Court	97000	FAMILY	Heath	\$66.61	
Butts (Eberle)	Jessica	General	63100	FAMILY	Heath	\$66.61	
Gross	Melissa	General	97000	FAMILY	Heath	\$66.61	
Hansen	Alice	General	97000	FAMILY	Heath	\$66.61	
Heath	Dori	General	97000	FAMILY	Heath	\$86.61	
Mulvaney	Lisa	Child Support District Court	97000	FAMILY	Heath	\$66.61	
Siders	Deanna	Child Support District Court	97000	FAMILY	Heath	\$66.61	
Troxel	Jacquelyn	General	97000	FAMILY	Heath	\$66.61	
Blaha	Charlene	Child Support District Court	97000	LTD	Heath	\$23.00	
		General	63100	LTD	Heath	\$37.47	

9-September 2019 MetLife.xism

				Coverage	Benefits for Grants		
Last Name	First Name	Department-Fund	Dept #	Туре	Information	Co Share	Comments
Hansen	Alice	General	97000	LTD	Heath	\$15.65	
Heath	Dori	General	97000	LTD	Heath	\$42.89	
Helwig	Lisa	Child Support District Court	97000	LTD	Heath	\$20.32	
Horner	Helen	General	97000	LTD	Heath	\$20.32	
Lauritsen	Lois	General	97000	LTD	Heath	\$20.32	
Mogensen	Lynn	General	97000	LTD	Heath	\$17.72	
Mulvaney	Lisa	Child Support District Court	97000	LTD	Heath	\$20.57	
Siders	Deanna	Child Support District Court	97000	LTD	Heath	\$18.39	
Troxel	Jacquelyn	General	97000	LTD	Heath	\$23.00	
Helwig	Lisa	Child Support District Court	97000	SINGLE	Heath	\$34.26	
Horner	Helen	General	97000	SINGLE	Heath	\$34.26	
Lauritsen	Lois	General	97000	SINGLE	Heath	\$34.26	
Matthai	Amber	General General	97000	SINGLE	Heath	\$34.26	
Mogensen	Lynn	General	97000	SINGLE	Heath	\$34.28	
Smith	Christina	General	97000	SINGLE	Heath	\$34.26	
Simmons	Matthew	General	97000	AD&D	LB561	\$3.54	
Thompson	Adam	General	97000	AD&D	LB561	\$3.54	
Simmons	Matthew	General	97000	LTD	LB561	\$30.21	
Thompson	Adam	General	97000	LTD	LB661	\$26.69	
Thompson	Adam	General	97000	SINGLE	LB561	\$34.26	
Pirsch	Peter	General	97000	AD&D	Mental Health	\$5.31	
Weisbrodt	Ashlie	General	97000	AD&D	Mental Health	\$3.54	
Pirsch	Peter	General	97000	FAMILY	Mental Health	\$66.61	
Weisbrodt	Ashlie	General	97000	FAMILY	Mental Health	\$66.61	
Pirsch	Peter	General	97000	LTD	Mental Health	\$35.52	
Weisbrodt	Ashlie	General	97000	LTD	Mental Health	\$25.33	
Hillabrand	Robert	General	97000	AD&D	MH Planning	\$3.54	
Hillabrand	Robert	General	97000	FAMILY	MH Planning	\$66,61	
Hillabrand	Robert	General	97000	LTD	MH Planning	\$40,25	
Fountain	Bruce	General	97000	AD&D	Planning	\$5.31	
Lynam	Donna	General	97000	AD&D	Planning	\$5.31	
Fountain	Bruce	General	97000	FAMILY	Planning	\$66.61	
Lynam	Donna	General	97000	FAMILY	Planning	\$68.81	
Fountain	Bruce	General	97000	LTD	Planning	\$47.70	
Lynam	Donna	General	97000	LTD	Planning	\$40.09	
Bohn	Paul	State Ed	66951	AD&D	State Ed	\$5.31	
Craney	Cinda	State Ed	66951	AD&D	State Ed	\$3.45	
Keenan	Daniel	State Ed	66951	AD&D	State Ed	\$3.45	
Piernicky	John	State Ed					
Prestito		Diato Eu	66951	AD&D	State Ed	\$3.54	
Prestito	Catherine	State Ed	66951	AD&D AD&D	State Ed	\$3.54	
ricanio				AD&D	State Ed		
Bohn	Catherine	State Ed	66951			\$3.54	
Bohn	Catherine Catherine Paul	State Ed State Ed State Ed	66951 66951 66951	AD&D FAMILY LTD	State Ed State Ed State Ed	\$3.54 \$66.61 \$27.99	
	Catherine Catherine	State Ed State Ed	66951 66951	AD&D FAMILY	State Ed State Ed	\$3.54 \$66.61	
Bohn Craney	Catherine Catherine Paul Cinda	State Ed State Ed State Ed State Ed	66951 66951 66951 66951	AD&D FAMILY LTD LTD	State Ed State Ed State Ed State Ed	\$3.54 \$66.61 \$27.99 \$22.22	
Bohn Craney Keenan	Catherine Catherine Paul Cinda Daniel John	State Ed State Ed State Ed State Ed State Ed State Ed State Ed	66951 66951 66951 68951 68951 66951	AD&D FAMILY LTD LTD LTD	State Ed State Ed State Ed State Ed State Ed	\$3.54 \$66.61 \$27.99 \$22.22 \$22.22	
Bohn Craney Keenan Piernicky	Catherine Catherine Paul Cinda Daniel	State Ed State Ed State Ed State Ed State Ed	66951 66951 66951 66951 66951 66951	AD&D FAMILY LTD LTD LTD LTD	State Ed State Ed State Ed State Ed State Ed State Ed	\$3.54 \$66.61 \$27.99 \$22.22 \$22.22 \$22.22 \$22.17	
Bohn Craney Keenan Piernicky Prestito	Catherine Catherine Paul Cinda Daniel John Catherine	State Ed State Ed State Ed State Ed State Ed State Ed State Ed State Ed	66951 66951 66951 66951 66951 66951 66951	AD&D FAMILY LTD LTD LTD LTD LTD	State Ed State Ed State Ed State Ed State Ed State Ed State Ed State Ed	\$3.54 \$66.61 \$27.99 \$22.22 \$22.22 \$25.17 \$22.77	
Bohn Craney Keenan Piernicky Prestito Bohn	Catherine Catherine Paul Cinda Daniel John Catherine Paul Cinda	State Ed State Ed State Ed State Ed State Ed State Ed State Ed State Ed State Ed State Ed	66951 66951 66951 66951 66951 66951 66951 66951 66951	AD&D FAMILY LTD LTD LTD LTD LTD SINGLE SINGLE	State Ed State Ed State Ed State Ed State Ed State Ed State Ed State Ed State Ed State Ed	\$3.54 \$66.61 \$27.99 \$22.22 \$22.22 \$25.17 \$22.77 \$34.26	
Bohn Craney Keenan Piernicky Prestito Bohn Craney	Catherine Catherine Paul Cinda Daniel John Catherine Paul	State Ed State Ed State Ed State Ed State Ed State Ed State Ed State Ed State Ed	66951 66951 66951 66951 66951 66951 66951 66951 97000	AD&D FAMILY LTD LTD LTD LTD LTD SINGLE SINGLE AD&D	State Ed State Ed	\$3.54 \$66.61 \$27.99 \$22.22 \$22.22 \$25.17 \$22.77 \$34.26 \$34.28 \$3.54	
Bohn Craney Keenan Piernicky Prestito Bohn Craney Marek	Catherine Catherine Paul Cinda Daniel John Catherine Paul Cinda Pamela	State Ed State Ed State Ed State Ed State Ed State Ed State Ed State Ed State Ed General General	66951 66951 66951 66951 66951 66951 66951 66951 97000 97000	AD&D FAMILY LTD LTD LTD LTD LTD SINGLE SINGLE AD&D FAMILY	State Ed State Ed State Ed State Ed State Ed State Ed State Ed State Ed State Ed State Ed STOP STOP	\$3.54 \$66.61 \$27.99 \$22.22 \$22.22 \$25.17 \$22.77 \$34.26 \$34.26 \$34.28 \$3.54 \$66.61	
Bohn Craney Keenan Piernicky Prestito Bohn Craney Marek Marek	Catherine Catherine Paul Cinda Daniel John Catherine Paul Cinda Pameta	State Ed State Ed State Ed State Ed State Ed State Ed State Ed State Ed State Ed General General General	66951 66951 66951 66951 66951 66951 66951 66951 97000	AD&D FAMILY LTD LTD LTD LTD LTD SINGLE SINGLE AD&D FAMILY LTD	State Ed State Ed State Ed State Ed State Ed State Ed State Ed State Ed State Ed State Ed STOP STOP	\$3.54 \$66.61 \$27.99 \$22.22 \$22.22 \$25.17 \$22.77 \$34.26 \$34.28 \$3.54	
Bohn Craney Keenan Piernicky Prestito Bohn Craney Marek Marek Marek Batt	Catherine Catherine Paul Cinda Daniel John Catherine Paul Cinda Pamela Pamela Pamela Mark	State Ed State Ed State Ed State Ed State Ed State Ed State Ed State Ed State Ed General General	66951 66951 66951 66951 66951 66951 66951 66951 97000 97000 97000 66200	AD&D FAMILY LTD LTD LTD LTD SINGLE SINGLE AD&D FAMILY LTD AD&D	State Ed State Ed State Ed State Ed State Ed State Ed State Ed State Ed State Ed STOP STOP STOP Vickie Raymond	\$3.54 \$66.61 \$27.99 \$22.22 \$22.22 \$25.17 \$22.77 \$34.26 \$34.26 \$34.28 \$3.54 \$66.61 \$22.77	
Bohn Craney Keenan Piernicky Prestito Bohn Craney Marek Marek Marek Batt Blankman	Catherine Catherine Paul Cinda Daniel John Catherine Paul Cinda Pamela Pamela Pamela Mark Mary	State Ed State Ed State Ed State Ed State Ed State Ed State Ed State Ed State Ed General General General Child Supp County Attorney Child Supp County Attorney	66951 66951 66951 66951 66951 66951 66951 66951 97000 97000 97000 66200 66200	AD&D FAMILY LTD LTD LTD LTD SINGLE SINGLE AD&D FAMILY LTD AD&D AD&D	State Ed State Ed State Ed State Ed State Ed State Ed State Ed State Ed State Ed STOP STOP STOP Vickie Raymond Vickie Raymond	\$3.54 \$66.61 \$27.99 \$22.22 \$22.22 \$25.17 \$22.77 \$34.26 \$34.26 \$34.28 \$3.54 \$66.61 \$22.77 \$3.54 \$3.54	
Bohn Craney Keenan Piernicky Prestito Bohn Craney Marek Marek Marek Batt	Catherine Catherine Paul Cinda Daniel John Catherine Paul Cinda Pamela Pamela Pamela Mark Mary Nicholas	State Ed State Ed State Ed State Ed State Ed State Ed State Ed State Ed State Ed General General General Child Supp County Attorney Child Supp County Attorney	66951 66951 66951 66951 66951 66951 66951 66951 97000 97000 97000 97000 66200 66200 66200	AD&D FAMILY LTD LTD LTD LTD SINGLE SINGLE AD&D FAMILY LTD AD&D AD&D AD&D	State Ed State Ed State Ed State Ed State Ed State Ed State Ed State Ed State Ed STOP STOP STOP Vickie Raymond Vickie Raymond	\$3.54 \$66.61 \$27.99 \$22.22 \$25.17 \$22.77 \$34.26 \$34.26 \$34.26 \$35.4 \$66.61 \$22.77 \$3.54 \$3.54 \$3.54	
Bohn Craney Keenan Piernicky Prestito Bohn Craney Marek Marek Marek Batt Blankman Burke	Catherine Catherine Paul Cinda Daniel John Catherine Paul Cinda Pamela Pamela Pamela Mark Mary Nicholas Theresa	State Ed State Ed State Ed State Ed State Ed State Ed State Ed State Ed State Ed General General General Child Supp County Attorney Child Supp County Attorney Child Supp County Attorney Child Supp County Attorney	66951 66951 66951 66951 66951 66951 66951 97000 97000 97000 66200 66200 66200 66200 66200 66200	AD&D FAMILY LTD LTD LTD LTD SINGLE SINGLE AD&D FAMILY LTD AD&D AD&D AD&D AD&D	State Ed State Ed State Ed State Ed State Ed State Ed State Ed State Ed State Ed STOP STOP STOP Vickie Raymond Vickie Raymond	\$3.54 \$66.61 \$27.99 \$22.22 \$22.22 \$25.17 \$22.77 \$34.26 \$34.26 \$3.54 \$66.61 \$22.77 \$3.54 \$3.54 \$3.54 \$3.54 \$3.54	
Bohn Craney Keenan Piernicky Prestito Bohn Craney Marek Marek Marek Batt Blankman Blankman Blankma Freese Gibbs	Catherine Catherine Paul Cinda Daniel John Catherine Paul Cinda Pamela Pamela Pamela Mark Mary Nicholas Theresa Carrie	State Ed State Ed State Ed State Ed State Ed State Ed State Ed State Ed State Ed General General General Child Supp County Attorney Child Supp County Attorney	66951 66951 66951 66951 66951 66951 66951 97000 97000 97000 97000 97000 66200 66200 66200 66200 66200 66200 66200 66200 66200 66200 66200 66200 66200 66200 66200 66200	AD&D FAMILY LTD LTD LTD LTD SINGLE SINGLE AD&D FAMILY LTD AD&D AD&D AD&D AD&D AD&D	State Ed State Ed State Ed State Ed State Ed State Ed State Ed State Ed State Ed State Ed STOP STOP Vickie Raymond Vickie Raymond Vickie Raymond	\$3.54 \$66.61 \$27.99 \$22.22 \$22.22 \$25.17 \$22.77 \$34.26 \$34.26 \$34.26 \$3.54 \$66.61 \$22.77 \$3.54 \$3.54 \$3.54 \$3.54 \$3.54	
Bohn Craney Keenan Piernicky Prestito Bohn Craney Marek Marek Marek Batt Blankman Blankman Blankma Blankman Blankma	Catherine Catherine Paul Cinda Daniel John Catherine Paul Cinda Pamela Pamela Pamela Mark Mark Mary Nicholas Theresa Carrie Lorraine	State Ed State Ed State Ed State Ed State Ed State Ed State Ed State Ed State Ed State Ed General General General Child Supp County Attorney Child Supp County Attorney	66951 66951 66951 66951 66951 66951 66951 97000 97000 97000 97000 66200 66200 66200 66200 66200 66200 66200 66200 66200 66200 66200 66200 66200 66200 66200 66200	AD&D FAMILY LTD LTD LTD LTD SINGLE SINGLE SINGLE AD&D FAMILY LTD AD&D AD&D AD&D AD&D AD&D AD&D	State Ed State Ed State Ed State Ed State Ed State Ed State Ed State Ed State Ed State Ed STOP STOP STOP Vickie Raymond Vickie Raymond Vickie Raymond Vickie Raymond	\$3.54 \$66.61 \$27.99 \$22.22 \$22.22 \$25.17 \$22.77 \$34.26 \$34.26 \$34.28 \$3.54 \$66.61 \$22.77 \$3.54 \$3.54 \$3.54 \$3.54 \$3.54 \$3.54	
Bohn Craney Keenan Piernicky Prestito Bohn Craney Marek Marek Marek Batt Blankman Blankman Blankman Blankma Gibbs Guilfoyle-Wissing Kimball	Catherine Catherine Paul Cinda Daniel John Catherine Paul Cinda Pamela Pamela Pamela Mark Mary Nicholas Theresa Carrie Lorraine Lynn	State Ed State Ed State Ed State Ed State Ed State Ed State Ed State Ed State Ed State Ed General General Child Supp County Attorney Child Supp County Attorney	66951 66951 66951 66951 66951 66951 66951 66951 66951 97000 97000 97000 97000 66200 66200 66200 66200 66200 66200 66200 66200 66200 66200 66200 66200 66200 66200	AD&D FAMILY LTD LTD LTD SINGLE SINGLE AD&D FAMILY LTD AD&D AD&D AD&D AD&D AD&D AD&D AD&D	State Ed State Ed State Ed State Ed State Ed State Ed State Ed Stale Ed Stale Ed STOP STOP Vickie Raymond Vickie Raymond Vickie Raymond Vickie Raymond Vickie Raymond	\$3.54 \$66.61 \$27.99 \$22.22 \$22.22 \$25.17 \$34.26 \$34.26 \$34.26 \$3.54 \$66.61 \$22.77 \$3.54 \$3.54 \$3.54 \$3.54 \$3.54 \$3.54 \$3.54 \$3.54	
Bohn Craney Keenan Piernicky Prestito Bohn Craney Marek Marek Marek Batt Blankman Burke Freese Gibbs Guilfoyle-Wissing Kimball Livingston	Catherine Catherine Paul Cinda Daniel John Catherine Paul Cinda Pamela Pamela Pamela Mark Mary Nicholas Theresa Carrie Lorraine Lynn Joshua	State Ed State Ed State Ed State Ed State Ed State Ed State Ed State Ed State Ed State Ed General General Child Supp County Attorney Child Supp County Attorney	66951 66951 66951 66951 66951 66951 66951 66951 97000 97000 97000 97000 97000 96200 66200 66200 66200 66200 66200 66200 66200 66200 66200 66200 66200 66200 66200 66200 66200 66200 66200	AD&D FAMILY LTD LTD LTD SINGLE SINGLE AD&D FAMILY LTD AD&D AD&D AD&D AD&D AD&D AD&D AD&D AD	State Ed State Ed State Ed State Ed State Ed State Ed State Ed Stale Ed Stale Ed STOP STOP Vickie Raymond Vickie Raymond Vickie Raymond Vickie Raymond Vickie Raymond Vickie Raymond	\$3.54 \$66.61 \$27.99 \$22.22 \$22.22 \$25.17 \$34.26 \$34.26 \$34.26 \$3.54 \$66.61 \$22.77 \$3.54 \$3.54 \$3.54 \$3.54 \$3.54 \$3.54 \$3.54 \$3.54 \$3.54 \$3.54 \$3.54 \$3.54 \$3.54 \$3.54	
Bohn Craney Keenan Piernicky Prestito Bohn Craney Marek Marek Marek Batt Blankman Burke Freese Gibbs Guilfoyle-Wissing Kimball Livingston Lockman	Catherine Catherine Paul Cinda Daniel John Catherine Paul Cinda Pamela Pamela Pamela Pamela Mark Mary Nicholas Theresa Carrie Lorraine Lynn Joshua Kathleen	State Ed State Ed General General General Child Supp County Attorney Child Supp County Attorney	66951 66951 66951 66951 66951 66951 66951 66951 66951 97000 97000 97000 97000 66200	AD&D FAMILY LTD LTD LTD SINGLE SINGLE SINGLE AD&D FAMILY LTD AD&D AD&D AD&D AD&D AD&D AD&D AD&D AD	State Ed State Ed State Ed State Ed State Ed State Ed State Ed State Ed Stale Ed STOP STOP Vickie Raymond Vickie Raymond Vickie Raymond Vickie Raymond Vickie Raymond Vickie Raymond	\$3.54 \$66.61 \$27.99 \$22.22 \$22.22 \$25.17 \$34.26 \$34.26 \$34.26 \$3.54 \$66.61 \$22.77 \$3.54	
Bohn Craney Keenan Piernicky Prestito Bohn Craney Marek Marek Marek Batt Blankman Burke Freese Gibbs Guilfoyle-Wissing Kimball Livingston Lockman Maddox	Catherine Catherine Paul Cinda Daniel John Catherine Paul Cinda Pamela Pamela Pamela Pamela Mark Mary Nicholas Theresa Carrie Lorraine Lynn Joshua Kathleen Shannon	State Ed State Ed General General General Child Supp County Attorney Child Supp County Attorney	66951 66951 66951 66951 66951 66951 66951 66951 66951 97000 97000 97000 97000 97000 96200 66200	AD&D FAMILY LTD LTD LTD SINGLE SINGLE SINGLE AD&D FAMILY LTD AD&D AD&D AD&D AD&D AD&D AD&D AD&D AD	State Ed State Ed State Ed State Ed State Ed State Ed State Ed State Ed Stale Ed Stale Ed STOP STOP Vickie Raymond Vickie Raymond Vickie Raymond Vickie Raymond Vickie Raymond Vickie Raymond Vickie Raymond	\$3.54 \$66.61 \$27.99 \$22.22 \$22.22 \$25.17 \$34.26 \$34.26 \$34.26 \$3.54 \$66.61 \$22.77 \$3.54 \$3.54 \$3.54 \$3.54 \$3.54 \$3.54 \$3.54 \$3.54 \$3.54 \$3.54 \$3.54 \$3.54 \$3.54 \$3.54	
Bohn Craney Keenan Piernicky Prestito Bohn Craney Marek Marek Marek Batt Blankman Burke Freese Gibbs Guilfoyle-Wissing Kimball Livingston Lockman Maddox Martin	Catherine Catherine Paul Cinda Daniel John Catherine Paul Cinda Pamela Pamela Pamela Mark Mark Mary Nicholas Theresa Carrie Lorraine Lynn Joshua Kathleen Shannon Gayella	State Ed State Ed General General General Child Supp County Attorney Child Supp County Attorney	66951 66951 66951 66951 66951 66951 66951 66951 97000 97000 97000 97000 97000 96200 66200	AD&D FAMILY LTD LTD LTD SINGLE SINGLE SINGLE AD&D FAMILY LTD AD&D AD&D AD&D AD&D AD&D AD&D AD&D AD	State Ed State Ed State Ed State Ed State Ed State Ed State Ed State Ed State Ed State Ed STOP STOP Vickie Raymond Vickie Raymond Vickie Raymond Vickie Raymond Vickie Raymond Vickie Raymond Vickie Raymond Vickie Raymond Vickie Raymond	\$3.54 \$66.61 \$27.99 \$22.22 \$22.22 \$25.17 \$34.26 \$34.26 \$3.54 \$66.61 \$22.77 \$3.54	
Bohn Craney Keenan Piernicky Prestito Bohn Craney Marek Marek Marek Batt Blankman Burke Freese Gibbs Guilfoyle-Wissing Kimball Livingston Lockman Maddox Martin	Catherine Catherine Paul Cinda Daniel John Catherine Paul Cinda Pamela Pamela Pamela Mark Mary Nicholas Theresa Carrie Lorraine Lynn Joshua Kathleen Shannon Gayelle Lysandra	State Ed State Ed General General General Child Supp County Attorney Child Supp County Attorney	66951 66951 66951 66951 66951 66951 66951 66951 97000 97000 97000 97000 97000 96200 66200	AD&D FAMILY LTD LTD LTD LTD SINGLE SINGLE AD&D FAMILY LTD AD&D AD&D AD&D AD&D AD&D AD&D AD&D AD	State Ed State Ed State Ed State Ed State Ed State Ed State Ed State Ed State Ed State Ed STOP STOP Vickie Raymond Vickie Raymond	\$3.54 \$66.61 \$27.99 \$22.22 \$22.22 \$25.17 \$34.26 \$34.26 \$3.54 \$66.61 \$22.77 \$3.54 \$66.61 \$22.77 \$3.54 \$3.54 \$3.54 \$3.54 \$3.54 \$3.54 \$3.54 \$3.54 \$3.54 \$3.54 \$3.54 \$3.54 \$3.54 \$3.54	
Bohn Craney Keenan Piernicky Prestito Bohn Craney Marek Marek Marek Batt Blankman Burke Freese Gibbs Guilfoyle-Wissing Kimball Livingston Lockman Maddox Martin	Catherine Catherine Paul Cinda Daniel John Catherine Paul Cinda Pamela Pamela Pamela Mark Mark Mary Nicholas Theresa Carrie Lorraine Lynn Joshua Kathleen Shannon Gayella	State Ed State Ed General General General Child Supp County Attorney Child Supp County Attorney	66951 66951 66951 66951 66951 66951 66951 66951 97000 97000 97000 97000 97000 96200 66200	AD&D FAMILY LTD LTD LTD SINGLE SINGLE SINGLE AD&D FAMILY LTD AD&D AD&D AD&D AD&D AD&D AD&D AD&D AD	State Ed State Ed State Ed State Ed State Ed State Ed State Ed State Ed State Ed State Ed STOP STOP Vickie Raymond Vickie Raymond Vickie Raymond Vickie Raymond Vickie Raymond Vickie Raymond Vickie Raymond Vickie Raymond Vickie Raymond	\$3.54 \$66.61 \$27.99 \$22.22 \$22.22 \$25.17 \$34.26 \$34.26 \$3.54 \$66.61 \$22.77 \$3.54	

MAPA

Subcontractor Payment Authorization

Contract Number:	19012700701
Contract Party:	Steve Jensen Consulting, LLC
Contract Description:	Heartland 2050 Consulting
Contract Approved by Executive Director:	January 24, 2019
Contract Amendment approved by Finance	Committee: June 19, 2019
Contact Amount:	\$4,800.00
Match Amount:	\$0.00
Contract Period:	February 1, 2019 - June 30, 2020
Payment # 3	
Billed to Date:	\$ 1,917.50
Less Previous Payments:	\$ 1,787.50
Amount Due:	<u>\$ 130.00</u>
Payment Recommended By:	Responsible Charge / MAPA Staff Member

Department Manager

MAPA Executive Director

Approved by MAPA Finance Committee:

Date

MAPA Treasurer/Finance Committee Member

September 30, 2019

Greg Youell, Executive Director Metropolitan Area Planning Agency 2222 Cuming Street Omaha, NE 68102-4328

Dear Greg,

Enclosed please find a revised invoice for my work with MAPA on the podcasts for the period from July 1st through September 30th, 2019. Karna and I produced one podcast during that time so this is a small invoice.

Let me know if you have any questions.

Sincerely,

Steven Jensen, Principal Steven Jensen Consulting 1516 Cuming Street Omaha, NE 68102-4409 <u>snjensen@cox.net</u> C = 402-676-9999

C: Amanda Morales, Karna Lowenstein

Invoice

Customer

Metropolitan Area Planning Agency c/o Greg Youell, Executive Director 2222 Cuming Street Omaha, Nebraska 68102-4328

Date	Invoice No.	P.O. Number	Terms	Project		
09/30/19	236	7/1/19-9/30/19				
ltem	Description			Quantity	Rate	Amount
Principal 2	Podcast reco	rding w/Karna		1	130.00	130.00

Invoice

9

Steven Jensen Consulting 5619 S. 169th St. Omaha, NE 68135

Customer: Metropolitan Area Planning Agency 2222 Cuming Street Omaha, NE 68102-4328

	2019					
	Feb Apr.	<u> May - June</u>	July - Sept.	<u>Oct Dec.</u>		
Current Billing	\$0.00	\$0.00	\$130.00	\$0.00		
Previous Billing	\$0	\$0.00	\$0.00	\$130.00		
Contract to Date	\$0.00	\$0.00	\$130.00	\$130.00		
		20	20			
,	Jan Mar.	20 Apr June	20 July - Sept.	Oct Dec.		
Current Billing	<u>Jan Mar.</u> \$0.00	1000-000 01 1400 mm		<u>Oct Dec.</u> \$0.00		
Current Billing Previous Billing		Apr June	July - Sept.			
Ű,	\$0.00	<u>Apr June</u> \$0.00	<u>July - Sept.</u> \$0.00	\$0.00		

MAPA Subcontractor Payment Authorization

Contract Number:	19013100004
Contract Party:	Wellness Council of the Midlands
Contract Description:	Air Quality Outreach Services
Contract Approved by Board of Directors:	December 6, 2018
Contact Amount:	\$14,001.76
Match Amount:	\$0.00
Contract Period:	January 1, 2019 - December 31, 2019

Payment # 6

Billed to Date:	\$	7,271.35
-----------------	----	----------

Less Previous Payments: \$ 6,235.24

Amount Due: <u>\$ 1,036.11</u>

Payment Recommended By:

Responsible Charge / MAPA Staff Member

Department Manager

MAPA Executive Director

Approved by MAPA Finance Committee:

Date

MAPA Treasurer/Finance Committee Member

WELLCOM

Community Engagement Center Room 219 University of Nebraska at Omaha 6001 Dodge Street Omaha, NE 68182-0874 (402) 934-5795 tnelson@elevatingwellness.org



BILL TO MAPA 2222 Cuming St Omaha, NE 68102



INVOICE # 4256 DATE 08/31/2019 DUE DATE 09/30/2019 TERMS Net 30

AMOUNT
924.00
10.56
94.19
7.36
0.00

BALANCE DUE

\$1,036.11

August 2019 Progress Report -- WELLCOM

Date: 9.9.19

1. Work Completed for Current Billing Period:

Task 1

Met with MAPA staff to provide updates on activities and attended the Little Steps, Big Impact meeting on 8/21.

Task 2

Emails with Megan Walker; meeting on 8/5 with Annie, Mike & Sue for graphic design, content of Active Commuting Toolkit; ongoing collaboration regarding communication plan. Met with B-cycle staff to discuss approach for email templates as well as other opportunities. Correspondence with NDOT regarding email templates. Revisions, editing and new copy done on all email templates and AC toolkit. Research and new content in AC toolkit. Completed drafts of email templates and AC toolkit sent to MAPA; WELLCOM awaiting further requests.

Task 3

Communication and research for walking map workflow, implementation and pricing. Communication with MAPA, SilverStone Group and Omaha Integrative Care regarding walking maps. WELLCOM facilitating development of maps and printing options.

2. Anticipated Work for Next Billing Period:

Revise communications plan or Active Commuting Toolkit as needed after hearing from MAPA. Continue facilitating walking maps with SSG and OIC; explore their interest in printing options, research pricing. Find organizations to host block talks. Explore WELLCOM members with interest in focus groups, surveys and policy development.

3. Percentage of Work Completed to Date:

49.4%

MAPA GRANT: MEGAN JOHNSON

Total Hours44 (\$21.00/hour) = \$924.00
Mileage	2 (\$0.58/mile) = \$10.56
August Total	\$934.56

Date:	Hours:	Work Activities	
8/5	2	Toolkit Updates, graphic design meeting; communication plan	
8/7	4	Reporting updates, email communication plan content - B Cycles	
8/8	5	Communication Plan edits, B-Cycle meeting & content, Toolkit edits	
8/13	3	Communication plan email template revisions	
8/14	3	Communication plan email template revisions, Active Commuting Toolkit	
8/15	2	Active Commuting Toolkit new content, revisions, layout	
8/19	4	Timekeeping, grant deliverable planning, walking maps research, email communication	
8/20	6	Progress reporting and grant tracking, Active Commuting, Coordination and Communication	
8/21	3	Little Steps, Big Impact Mtg; planning, correspondence and follow up work - task 2 planning	
8/23	2	Monthly reporting	
8/28	6.5	Employer Wellness Forum - promote services and active commuting; project management – reporting; Walking Maps; Block Talk planning, researching members and potential leads	
8/30	5	Walking maps research/emails; Block Talk planning ; PM Overhead	-1
		Total Hours: 44	2.455
MILEAGE			
Date:	Miles:	Work Activities	-
8/5	9.2	Active Commuting Toolkit Graphic Design meeting – MAPA	
8/21	9.0	Little Steps, Big Impact meeting for MAPA	-
		Total Miles: 18.2	-

INVOICE

THE UNIVERSITY OF NEBRASKA AT OMAHA ACCOUNTING SERVICES 60TH AND DODGE STREETS OMAHA, NE 68182-0002

ACCOUNTING SERVICES
UNIVERSITY DEPARTMENT
554-2320

DEPARTMENT TELEPHONE

BILLING TO: WELCOM CEC 219A

9/6/2019 DATE

ATTN: THERESA NELSON

BILLING INFORMATION

DESCRIPTION	AMOUNT
AUGUST 2019 CHARGES	
RENT MAILROOM POSTAGE	1,494.79 73.26
TELEPHONE CHARGES COPIER CHARGES BOOKSTORE CHARGES FOOD SERVICES CHARGES	77.08
	E \$1,645.13

PAYMENT PROCESSING INFORMATION

REMIT TO: UNO ACCOUNTING UNIVERSITY OF NEBRASKA AT OMAHA 60TH AND DODGE OMAHA NE 68182-0002

PLEASE RETURN YOUR PAYMENT ALONG WITH ONE COPY OF THIS FORM.

DEPOSIT TO:						
COST						
CENTER	4398290170					
ACCOUNT	490100					

ZFP_CO_REV_EXP_SUMMARY USBR: BATCH MAIL CODE: 9997 COST CENTER: 4398290170 WELCOM PLAN VERSION: 0 SUPPRESS PRINT:

University of Nebraska Cost Center: Revenue and Expense Summary For Periods: 1 - 02 / 2020

PAGE: 1,705 DATE: 08/31/2019 TIME: 19:41:22 SYS/CL: UNP 005 Conway; Rosemary

Revenue	Elements	Plan	Period 02	Cumulative Act.	Commitments	\$ Variance	% Uncol
+ + +	490100 Misc Cash Income 499999 Cfwd Príor Year FB Other Revenue & Additions Total Revenue & Other Additio	0.00 0.00 0.00 0.00 0.00	0.00 0.00 0.00 0.00 0.00	1,663.30- 1,663.30 0.00 0.00	0 - 0 0 0 - 0 0 0 - 0 0 0 - 0 0 0 - 0 0	1,663.30 1,663.30- 0.00 0.00	0 0 0 0
* ** ***	521100 Postage 521303 UPS 521500 Publish/Print/&Photo 524200 Rent of Buildings Operating Expenses/Services Total Operating & Supplies Total Non-Personal Services Total Direct Costs Total Expenditures & Other De	0.00 0.00 0.00 0.00 0.00 0.00 0.00 0.0	44.85 28.41 77.08 1,494.79 1,645.13 1,645.13 1,645.13 1,645.13 1,645.13	52.70 28.41 118.40 3,044.58 3,244.09 3,244.09 3,244.09 3,244.09 3,244.09 3,244.09	0.00 0.00 0.00 0.00 0.00 0.00 0.00 0.0	52.70- 28.41- 118.40- 3,044.58- 3,244.09- 3,244.09- 3,244.09- 3,244.09- 3,244.09- 3,244.09- 3,244.09-	0

Current Yr Rev (over)/under Exp	Plan	Period 02	Cumulative Act.	Commitments	\$ Variance	% Var.	
Current Yr Rev (over)/under Exp	0.00	1,645.13	3,244.09	0.00	3,244.09-	0	

*****COMMITMENTS REFLECT ALL OPEN ITEMS AS OF 08/31/2019

ZFR_SL_LINEITEM USER: BATCH Mail Code: 9997 Business Area: 4220 Cost Center: 4398290170 WF Suppress Print:		WELCOM	University of Ne Document Line Month Ending	Item Report 08/31/2019	PAGE: 1496B DATE: 08/31/2019 TIME: 19:27:42 SYS/CL: UNP 005 away;Rosemary	
DT Document	Acct	Allocation	PO	Amount	Document Header Text	Line Item Text
IB 17005138 IC 17003107 IC 17003181 IC 17003215 JE 14003574 JE 14003574 JE 14003668 Total Expense	521100 521303 521303 521303 521500 521500 521500 524200	0820190621 AUGUST 2019 AUGUST 2019 AUGUST 2019		44.85 8.41 6.35 13.65 69.72 7.36 1,494.79 1,645.13		Mail Service - Postage Ups Charges Ups Charges COPY 874 AUGUST 2019 COPY 877 AUGUST 2019 WELLCOM 0874 AUGUST 2019
Net revenue	(over)/un	der expense		1,645.13		

Task Name	Task Order Total	Feb/March Invoice	April Involce	May Invoice	June Invoice	July Involce	August Invoice	Billed to Date	Remaining Budget	Hours Available	Hours Completed	Completio n %	
Task 1: Little Steps, Big Impact Coordination	\$3,649.80												
Participate in (4) little steps, big impact stakeholder meetings, including													
workplan development	\$336.00	\$0.00	\$55.45	\$36.24	\$55.45	\$36.24	\$21.00	\$204.38	\$131.62	16	7	43.8%	
Provide updates to MAPA on employer-related activities throughout the													
year	\$315.00	\$76.84	\$55.45	\$36.24	\$19.21	\$19.21	\$0.00	\$206.95	· · · · · · · · · · · · · · · · · · ·	15	9	60.0%	
Project Management Overhead Cost	\$2,998.80	\$326,16	\$199.32	\$616.08	\$217_44	\$482.02	\$252.00	\$2,093.02	\$905.78	142.8	67.5	47.3%	
Task 2: Employer Communication Plan	\$4,998.00		_	_						_			
Coordination and on-going communication MAPA's communications staff													
on branding, approach and content of communications plan and templates	\$630.00	\$76.84	\$0.00	\$0.00		\$38.42	\$73.50	\$188.76	\$441.24	30	9.5	31.7%	
Oversight and development of outline for how communications plan will			·										
be incorporated into Active Commuting Toolkit	\$840.00	\$230.52	\$153.68	\$57.63	\$62.43	\$76.84	\$0:00	\$581.10	\$258.90	40	30.25	75.6%	
Development of email content, templates and schedule for up to three													
(3) transportation programs or service in coordination with MAPA's										~~~			
communications team	\$1,680.00	\$153.68	\$134.47	\$192.10	\$326.57	\$172.89	\$210.00	\$1,189.71	\$490.29	80	61	76.3%	
Update Active Commutting Toolkit - Revamp layout, formatting, and													
content	\$1,680.00	\$422.62	\$192.10	\$172.89	\$499.05	\$192.10	\$178.50	\$1,657.26	\$22.74	80	77.5	96.9%	
Participation in up to two (2) stakeholder meetings with transportation													
partner organizations	\$168.00	\$0.00	\$0.00	\$0.00	\$0.00	\$0.00	\$0.00	\$0.00	\$168.00	8	0	0.0%	
Task 3: Active Community Outreach Support	\$3,381.00	A.	-										
Provide input into RFP development and participate in MAPA's RFP													
selection committee for the Active Commuting consultation services	\$210.00	\$0.00	\$0.00	\$0.00	\$0.00	\$0.00	\$0.00	\$0.00	\$210.00	10	0	0.0%	
Support MAPA and consultant effort to identify employers and worksites													
interested in participating in employee surveys, focus groups, and/or policy													
development	\$315.00	\$0.00	\$0.00	\$0.00	\$0.00	\$0.00	\$0.00	\$0.00	\$315.00	15	0	0.0%	
Participate in up to four (4) coordination meetings between MAPA and													
the Active Commuting consulting services	\$336.00	\$0.00	\$0.00	\$0.00	\$0.00	\$0.00	\$0.00	\$0.00	\$336.00	16	0	0.0%	
Promote services at up to two (2) quarterly and/or WELLCOM events with								5	1211/223	22			
representatives from local employers	\$420.00	\$0.00	\$0.00	\$115.26	\$0.00	\$0.00	\$63.00	\$178.26	\$241.74	20	9	45.0%	
Identify up to two (2) employers to implement revised worksite walking							44.5 -	4000	40.00.5	<u>22</u>	40-5	24.00	
maps and destination directories	\$1,050.00	\$0.00	\$0.00	\$19.21	\$19_21	\$76.84	\$94.50	\$209.76	\$840.24	50	10.5	21.0%	
Identify up to two (2) employers for MAPA staff to conduct "block talks"												2.00(
or walk audits	\$1,050.00	\$0.00	\$0.00	\$0.00	\$0.00	\$0.00	\$31.50	\$31.50	\$1,018.50	50	1.5	3.0%	
Administrative Costs	\$1,972.88												
Office Supplies - (printing promotional flyers, walking maps, designation					4.5		4	4	é 400 - 1				
directories, general office supplies)	\$500.00		\$0,00	\$0.00	\$0.00	\$0.08		\$7.44					
Mileage (local travel of ~ 30 miles per month @\$0_58 per mile)	\$200.00		\$14.15	\$10.21	\$10.09	\$7.19		\$63.10	- 10 mil				
Indirect Costs at 10%	\$1,272.88		\$80.46	\$124.57	\$120.95	\$110.18	\$94.19	\$660.11			000 55	40.40	
Grand Total	\$14,001.68	\$1,427.32	\$885.08	\$1,380.43	\$1,330.40	\$1,212.01	\$1,036.11	\$7,271.35	\$6,730.33	572.8	282.75	49.4%	
							\mathcal{V}						

The New BLK 7914 W Dodge Road #244 Omaha, NE 68114 (402) 403-5619 eric@thenewblk.com



INVOICE

BILL TO MAPA Heartland 2050

INVOICE # 1073 DATE 10/11/2019 DUE DATE 10/26/2019 TERMS Net 15

SERVICE	QTY	RATE	AMOUNT
Agency Services — Tax exempt Development and Refinement of H2050 Brand, Identity, Message, and VoiceStrategy, copy, and design work completed between 8.14-9.31	2	125.00	250.00
Agency Services — Tax exempt Action Plan – Design & visual representation. Print version, Google Slides version, Strategy, copy, and design work completed between 8.14-9.31	10	125.00	1,250.00
Agency Services — Tax exempt Housing materials – Design & visual representation, Print and social shareables. First set of 3x topics. Strategy, copy, and design work completed between 8.14-9.31	10	125.00	1,250.00
Agency Services — Tax exempt Data Hub - naming and page layouts, placed on live server. Strategy, copy, and design work completed between 8.14-9.31	12 Communication Strategy Support	125.00	1,500.00
Agency Services — Tax exempt MAPA Mission - stakeholder interviews, findings report, mission statement draft Strategy, copy, and design work completed between 8.14-9.31	18 trategy support ? nent + Refiwiment	125.00	2,250.00

BALANCE DUE

\$6,500.00

On-Call Communications Services Task Order

		Inv. #				Billed to	
	Budgeted	1060	Inv. #1061	Inv # 1066	lnv # 1073	Date	Remaining Remaining
Category	Hours Budget	Hours Inv. # 1060	Hours Inv. # 1061	Hours Inv. # 1066	Hours Inv # 1073	Hours Billed to Date	Hours Budget
Project Understanding	20 \$ 2,500.00	20 \$ 2,500.00				20.00 \$ 2,500.00	0\$
Development and Refinementof H2050 Brand.Identity, Message & Voice	130 \$ 16,250.00	65 \$ 8,125.00	8 \$ 1,000.00	4.00 \$ 500.00	2.00 \$ 250.00	79.00 \$ 9,875.00	51 \$ 6,375.00
Communication Stategy Support	54 \$ 6,750.00	16 \$ 2,000.00	13 \$ 1,625.00	9.00 \$ 1,125.00	18.00 \$ 2,250.00	56.00 \$ 7,000.00	-2 \$ (250.00)
Design & Visual Representation	45 \$ 5,625.00		28 \$ 3,500.00	6.50 \$ 812.50	32.00 \$ 4,000.00	66.50 \$ 8,312.50	-21.5 \$ (2,687.50)
Total	249 \$ 31,125.00	101 \$ 12,625.00	49 \$ 6,125.00	\$ 19.50 \$ 2,437.50	\$ 52.00 \$ 6,500.00	221.5 \$ 27,687.50	27.5 \$ 3,437.50



Remittance address

929 Walnut Suite 700 | Kansas City Missouri 64106 phone: 816.756 5690 | www.BeVireo.com

Metropolitan Area I 2222 Cuming Stree Omaha, NE 68102	t			October (Invoice N		P19028 -	5		
Project	P19028	MAPA Nor	th 24th Stre	eet Corrid	or Study				
Professional Serv	vices from Septe	mber 01, 2019	to Septem	ber 30, 2	<u>019</u>				
Phase	01	Project Managem	ent						
Professional Pers	sonnel								
			н	ours	Rate	Α	mount		
Program Mana	ger					1			
Penelton,	Triveece			.50	33.65 🦯		16.83		
	Totals			.50			16.83		
	Total Labor								16.83
Additional Fees								1	
Overhead		1	153.70 % of	16.83			25.87	V	
Profit		1	10.00 % of	42.70			4.27		
	Total Addition	onal Fees					30.14		30.14
Billing Limits			Current		Prior	T	o-Date		
Labor			16.83		281.24		298.07		
Limit							573.97		
Remaining	3						275.90		
Additional Fee			30.14		503.61		533.75		
Limit						1	,027.81		
Remaining	3						494.06		
					Total th	nis Phase)		\$46.97
Phase	02	Public Outreach 8	 & Presentati	ons					
Professional Per	sonnel								
			E E	lours	Rate	4	Amount		
Program Mana	ager					1			
Penelton,	Triveece			1.50	33.65		50.48		
	Totals			1.50			50.48		
	Total Labor								50.48
Additional Fees									
Overhead			153.70 % c	of 50.48			77.59		
Profit			10.00 % of	128.07			12.81		
	Total Additi	ional Fees					90.40		90.40

roject P19028	MAPA North 24th Street Corrido	or Study	Invoice	5
illing Limits	Current	Prior	To-Date	
Labor	50.48	2,268.73	2 ,319.2 1	
Limit			3,583.55	
Remaining			1,264.34	
Additional Fees	90.40	4,062.62	4,153.02	
Limit			6,417.07	
Remaining			2,264.05	
-		Total this	-	\$140.88
hase 03	Conditions Inventory & Analysis			
rofessional Personnel				
	Hour	s Rate	Amount	
Program Manager		- 11460	T.I.I.WHILE	
Penelton, Triveece	4.0	0 33.65	134.60	
Total			134.60	
	l Labor	*	10 1100	134.60
dditional Fees				20 1100
Overhead	153.70 % of 134	1 60	206.88	
Profit	10.00 % of 341.		34.15	
	I Additional Fees	0	241.03	241.03
				241.03
illing Limits	Current	Prior	To-Date	
Labor	134.60	1,221.21	1,355.81	
Limit			1,737.52	
Remaining			381.71	
Additional Fees	241.03	2,186.83	2,427.86	
Limit			3,111.38	
Remaining			683.52	
		Total this	s Phase	\$375.63
Phase 04	Alts. Analysis & Development		er som find som find stat som sött som sött som som som som	
Professional Personnel				
	Hou	rs Rate	Amount	
Program Manager			/	/
Penelton, Triveece	11.5	50 33.65	386.98	
Senior Engineer			/	
Bentley, Tom	21.2	25 38.46	817.28	1
Engineer			/	0
Henrichs, Michael	3.0	28.85	86.55	
Pruett, Rebecca	5.5	50 19.23	105.77	
Wagner, Benjamin	9.7	75 28.85	281.29	/
* · ·		חר	1,677.87 🗸	
Tota	IS 51.V	JU	1,077.07	

Project	P19028	MAPA North 24	th Street Corridor S	Study	Invoice	5
Additional	Fees					
Overhe			153.70 % of 1,677.	.87	2,578.89	
Profit			10.00 % of 4,256.76		425.68	
,	Total Ade	ditional Fees			3,004.57	3,004.57
Billing Lim	nits		Current	Prior	To-Date	
Labor			1,677.87	76.93	1,754.80	
	nit		-,		3,217.87	
	emaining				1,463.07	
	onal Fees		3,004.57	137.76	3,142.33	
	nit		,		5,762.24	
	emaining				2,619.91	
				Total this	Phase	\$4,682.44
Phase	CONS	Consultants				
Consultar	nts					
Toole	Design Group, LLC				4,034.52	
	Total Co	nsultants			4,034.52	4,034.52
Billing Lin	nits		Current	Prior	To-Date	
Consu	ltants		4,034.52	51,169.99	55,204.51	
Li	mit				90,796.49	
Re	emaining				35,591.98	
				Total this	Phase	\$4,034.52
Phase	EXP	Expenses				
Reimburs	sable Expenses					
Meals					24.83	
	ental/Taxi/Bus Fare				134.00	450.00
Car R		eimbursables			158.83	158.83
Car R	Total Re					
			Current	Prior	To-Date	
Billing Li	mits		Current 158.83	Prior 920.27	To-Date 1,079.10	
Billing Li i Totai	mits Billings					
Billing Li i Totai Li	mits Billings imit				1,079.10	
Billing Li i Totai Li	mits Billings				1,079.10 2,284.50 1,205.40	\$158.83
Billing Li i Totai Li	mits Billings imit			920.27	1,079.10 2,284.50 1,205.40 s Phase	\$158.83 \$9,439.27
Billing Li i Totai Li	mits Billings imit Remaining		158.83	920.27 Total this Total this	1,079.10 2,284.50 1,205.40 s Phase	
Billing Li Total Li R	mits Billings imit Remaining	Current	158.83 Prior	920.27 Total this Total this Total	1,079.10 2,284.50 1,205.40 s Phase	
Billing Li Total Li R	mits Billings imit Remaining		158.83	920.27 Total this Total this	1,079.10 2,284.50 1,205.40 s Phase	

Project	P19028	MAPA North 24t	h Street Corridor	Study	Invoice	5
Expens Totals		158.83 9,439.27	920.27 62,829.19	1,079.10 72,268.46		
Outstandi	ng Invoices					
	Number	Date	Balance			
	3	8/5/2019	25,990.16			
	4	9/9/2019	23,551.09			
	Total		49,541.25			

EXPENSE REPORT

 Employee:
 Trivecce Penelton

 Project Name:
 MAPA - 24th Street Corridor Housing and Multimodal Transportation Study

 Project #
 P-19028

Date	Mileage @ .58/mile	Toll	Shuttle	Meals	Gas	Total Cost
2019-07-29 thru 31 - Community Design Workshop				24.83	8.12	32.95
						.0.00
						0.00
						0.00
						0.00
Totals	0.00	0.00	0.00	24.83	8.12	32.95

Expense Report Total

32.95

0.58

Mileage Calcular.

P-19821 212370

f19005

Go to www.mcdvoice.com within 7 days and tell us about your visit for a Buy One Get One Free Quarter Pounder w/Cheese or Egg McMuffin Validation Code:_ Expires 30 days after receipt date. Valid at participating US McDonald's. Survey Code: 10471-13570-72919-22317-00081-8 McDonald's Restaurant #10471 2001 PRAIRIE VIEW RD PLATTE CITY,MO 64079 TEL# 816 858 2100 KS# 13 07/29/2019 10:31 PM S1de1 Order 57 4.49 1 Filet-O-Fish 3.09 1 L French Fries Subtotal 7.58 0.60 Tax Take-Out Total 8,18 Cashless 8.18 Change 0.00 MER# 159921 CARD ISSUER ACCOUNT# Visa SALE **********7972 8.18 TRANSACTION AMOUNT CHIP READ AUTHORIZATION CODE - 008418

AID: A0000000980840 100% Committed to your Satisfaction

SEQ# 019324

Store Phone # (816): 858-2100 Satisfaction Phone # (913) 777-9992 E-Mail: satisfaction @ mcwagys.com

STARBUCKS Store #2 6234 W Barry Ro Kansas City, MO (816)	İ
CHK 708210 07/29/2019 07:53 2634751 Drawer: 1	PM Reg: 1
Vt Cold Brew Caramel Syrup With Soy Cinnamon Pwdr Nutmeg	3.75
Visa XXXXXXXXXXXX7972 Card Entry: QUICK CHIP Trans Type: PURCHASE Reference #: 00000149 App Label: VISA DEBIT Auth #: 015610 AID: A0000060031010 TVR: 8000008000 TSI: 6800	د.15
Subtotal Food & Beverage 10,6% Total Change Due	\$3.75 \$0.40 \$4.15 \$0.00
Choole Classed	

----- Check Closed 07/29/2019 07:53 PM

Join our loyalty program Starbucks Rewards[®] Sign up for promotional emails Visit Starbucks.com/rewards Or download our app At participating stores Some restrictions apply p/19125

Lighthouse Pizza and Fries 2 1170 Capitol Av Omene Ne 68102 (402) 504-1277

Ticket # 130 TO GO Order Placed 07-31-2019 08:51 PM Server: Molly

\$5.24

1 OUTLAN

.................

Subtotal:	\$5.24
	\$0.03
Entertainment :	\$0.52
Sales Tax :	\$5.79
Grand Total:	\$5.79
	0

Issuer: Visa	Card 1:****/9/2
	Approve1:024855
Type: PreAuth	\$5.79
Tendered:	63.15

Penelton Please Like us on Facebook



BUY ONE GET ONE FREE QUARTER POUNDER W/CHEESE OR EGG MCMUFFIN Go to www.mcdvoice.com within 7 days and tell us about your visit. Validation Code:______ Expires 30 days after receipt date. Valid at participating US McDonald's. Survey Code: 00458-13470-73019-07415-00037-1

> McDonald's Restaurant #458 2410 CUMING STREET 0MAHA,NE 68131 TEL# 4023421226

KS# 13	07/30/2019 07:41 AM
S1de1	Order 47
1 Egg McMuffin	3.39
Subtotal	3.39
Tax 1 (2,5%)	0.08
Tax 2 (7%)	0.24
Take-Out Total	3.71
Cashless	3. 71
Change	0. 00
MER# 446352 CARD ISSUER Visa SALE *** TRANSACTION AMOUN CHIP READ AUTHORIZATION COD SEQ# 072209 AID: A00000009808	T 3.71 E - 016238

McDonald's now available on UberEATS*

19028

WELCOME

*

TP31159826-C GREEN SUPER 901 N. 24TH OMAHA	STAR FUE

DATE 08/01/19 TIME 8:32 AM AUTH# 032689

VISA ACCOUNT NUMBER XXXX XXXX XXXX 7972 TRIVEECE J PENELTO

PUMP PRODUCT PPG 04 UNLD \$2.899

GALLONS FUEL TOTAL 2.802 \$8.12

> THANK YOU HAVE A NICE DAY

P-1908

Burge	r Theory
Date:	Jul30'19 09:29PM
Card Type:	Visa
Acct #:	XXXXXXXXXXXX7972
Card Entry:	SWIPED
Trans Type:	PURCHASE
Auth Code:	006083
Check:	5699
Server:	6004 Coffee P
Subtotal:	3.00
TIP:	
TOTAL:	



3636 GEORGIA AVENUE Suite 300 Silver Spring Mo 20210 191927 1920 FOOLEDESIGN COM 19028-PHASE CONS.

July 16, 2019

Triveece Penelton Vireo Planning & Design 929 Walnut Suite 700 Kansas City, MO 64106

RE: N. 24th Street Corridor Study – Progress Report Toole Design Project Number: 80068 Vireo Project No. 19028 MAPA Project No. 1950310006 Invoice No. 2

Dear Ms. Penelton,

Enclosed you will find Invoice No. 2 in the amount of \$3,019.97 for the period ending June 30, 2019 as described below. If you have questions, please do not hesitate to contact us.

Task	Description	Work Associated	%
			Completed
1	Project	Team coordination	46%
	Management and Administration	• QAQC	
2	Public Outreach and Presentations	• n/a	0%
3	- Existing	 Receive and inventory additional data 	77%
	Conditions	 Develop GIS base map 	
	Inventory and Analysis	 Review plans and studies and prepare summary memo 	
		 Assemble background data for August workshop 	
4	Alternatives Analysis and	• n/a	0%
	Development		
5	Recommendations and Plan	• n/a	0%

Thank you for the opportunity to work with you on this project. If you have any questions regarding this invoice, please contact <u>accounts.receivable@tooledesign.com</u>. If you have questions regarding our work, contact Adam Wood, Toole Design's project manager, at <u>awood@tooledesign.com</u> or 608-663-8082 ext 402.

Thank you,

lin lo

Alia Anderson Director of Planning, North America

Enclosures

Toole Design Group, LLC 8484 Georgia Ave Suite 800 Silver Spring, MD 20910 301-927-1900

.

TOOLE DESIGN

Vireo Triveece Penelton 929 Walnut Suite 700 Kansas City, MO 64106

Invoice number Date 80068_JUN02 07/16/2019

Project N 24TH STREET CORRIDOR HOUSING MARKET & MULTIMODAL TRANSPORTATION STUDY TDG Proj# 80068

Period: 6/1/2019 - 06/30/2019

1. Project Management and Administration

Services

			Hours	Cost Rate	Cost Amount	Billed Amount
Adam S. Wood	Project Plann	ier —	1.50	46.64	69.96	
	Subtotal		1.50		69,96	
		Rate	<u>Basis</u>	Markup	Amount	
	Overhead	163.31%	69.96	114.25	184.21	
	Profit	10.00%	184.21	18.42	202.63	
	FCCM	0.14%	202.63	0.29	202.92 •	202.92
			т	ask subtotal		202.92

3. Existing Conditions Inventory and Analysis

Services

			Hours	Cost Rate	Cost Amount	Billed Amount
Adam S. Wood	Project Plann	ier –	10.00	46.64	466.40	
Evan Moorman	Planner I		21.00	24.04	504.84	
	Subtotal		31.00		971.24 •	
		Rate	<u>Basis</u>	Markup	<u>Amount</u>	
	Overhead	163.31%	971.24	1,586.14	2,557.38	
	Profit	10.00%	2,557.38	255.71	2,813.09	
	FCCM	0.14%	2,813.09	3.96	2,817.05	2,817.05
				Task subtotal		2,817.05

r-------

Invoice total \$3,019.97

Invoice Summary						
Description	Contract Amount	Percent Spent	Total Billed	Prior Billed	Current Invoice	Remaining Percent
1. Project Management and Administration	2,510.40	46%	1,149.86	946.94	202.92	54%
2. Public Outreach and Presentations	6,727.73	0%	0.00	0.00	0.00	100%
 Existing Conditions Inventory and Analysis 	5,191.25	77%	3,999.17	1,182.12	2,817.05	23%

 Vireo Invoice number 80068_JUN02 Project N 24TH STREET CORRIDOR HOUSING MARKET & MULTIMODAL TRANSPORTATION STUDY 07/16/2019 Date Invoice Summary Contract Percent Total Prior Current Remaining Description Amount Spent Billed Billed Invoice Percent 4. Alternatives Analysis and Development 4,904.30 0% 0.00 0.00 0.00 100% 5. Recommendations and Plan 4,737.69 0% 0.00 0.00 0.00 100% **Direct Expenses** 931,00 0% 0.00 0.00 0.00 100% Total \$25,002.37 21% 5,149.03 2,129.06 79% \$3,019.97 Aging Summary Invoice Number Invoice Date Outstanding Current Over 30 Over 60 Over 90 Over 120 80068_MAY01 06/27/2019 2,129.06 2,129.06 80068_JUN02 07/16/2019 3,019.97 3,019.97 Total 5,149.03 5,149.03 0.00 0.00 0.00 0.00

Questions? Contact the Project Manager or Accounts.Receivable@tooledesign.com, Call 301-927-1900.

RETURN

Kansas 2 tyl MO

-1315-342-4700

Downtown Kansas Dity 11 Sec 2019

19028

RENTAL FOR SEP 10, 2019

Rental Agreement #: 70TJZQ

Customer Service: 855-287-4216

PICK-UP	1
---------	---

Cowntown Kansas City Kansas City MC - 1 316-342-4700

0 Sep 2019 5 39 PM

FINAL TOTAL (USD)

\$125.88

RENTAL CHARGES

VEHICLE		
TIME & DISTANCE	\$ 35.53 / day	\$ 71.06
EXTRAS		
FUEL SERVICE OPTION	\$ 36.00 / rental	\$ 36.00
TAXES & FEES		
SALES TAX		\$ 7.12
ARENA FEE	\$ 4.00 / day	\$ 8.00
VEHICLE LICENSE FEE RECOVERY	\$ 1.85 / day	\$ 3.70
TOTAL		A data da mandad da
total (USD)		\$ 125.88
Amount Charged to Patti Banks Associates		(\$ 125.88)

RENTER DETAILS

⁰0 27. цун

Name:	TRIVEECE PENELTON
Address On File:	···· N HIC····

Account Name	Patti Banks Associates

VEHICLE DETAILS

Class Driven:	FCAR	
Class Charged:	FCAR	
Make/Model:	NISN ALTI	
License Plate:	тв7Јзм	

DISTANCE

Odometer Start:	10709 Miles
Odometer End:	11093 Mites
Distance Driven:	384 Miles

Thank you for choosing Enterprise.

Enterprise Leasing Company Of Ks, Ltc + Downtown Kansas City + 600 Grand Blvd, Kansas City + 64106 M0, US

September 30, 2019

Mike Helgerson Transportation and Data Manager Omaha – Council Bluffs Metropolitan Area Planning Agency 2222 Cuming Street Omaha, NE 68102

RE: N. 24th Street Corridor Study -Progress Report Vireo Project No. 19028 MAPA Project No. 1950310006

Invoice No. 5

Dear Mike:

Enclosed you will find Invoice No. 5 in the amount of \$9,439.26 for the period ending September 30, 2019 as described below. If you have questions, please do not hesitate to contact us.

Task	Description	Work Associated	% Completed
31	Project Management and Administration	 Prep and attend conference call with City land use and preservation staff (concept, densities, and transect) Prep and attend consultant conference call (roadway cross-sections) 	52%
2	Public Outreach and Presentations	 Prep and attend Stakeholder Meeting No. 2 	65%
3	Existing Conditions Inventory and Analysis	 Review land use, typical roadway sections, and market findings 	78%
4	Alternatives Analysis and Development	 Develop future land use concept and transect (3D corridor model plus priority investment locations) Develop streetscaping approach based on typical sections and land use considerations 	55%
5	Recommendations and Plan	None	0%

Sincerely,

Tinda de Hon

Linda deFlon Financial Manager | Owner

BeVireo.com

Kansas City

त्र २०३० ४ ३०१२७ ४ ४०४ ४ २ २०२४ २ ७ जिल्लि

Omaha

n in new rice Service 14 - 3 - 1 Friend 14 - 3

Unaudited

Non-Project Operations

June 30,	2019		2019	2018
Investme	ent Earnings		\$ 34,241.86	\$ 2,808.97
Auto	Mileage Revenue Expenses	\$ 15,681.60 (7,595.70)	\$ 8,085.90	\$ 10,670.70
Copier	Meter Revenue Expenses	\$ 14,883.52 (12,066.03)	\$ 2,817.49	\$ 2,731.64
			\$ 45,145.25	\$ 16,211.31
	Officials Expense Fund			
Funds Re Recomr	ficials Fund Expense Fund FY 2019 emaining FY 2019 nended to Replenish Fund, FY 2020	\$ 15,000.00 (5,034.89)	\$ 9,965.11	\$ 13,873.07
Non-Proj	ject Operating Income		\$ 35,180.14	\$ 2,338.24

CONTRACT COVER PLATE

CONTRACT IDENTIFICATION

- 1. Contract Number:
- 2. Project: Council Bluffs 1st Avenue Transit Alternatives Analysis
- 3. Effective Date: October 31, 2019
- 4. Completion Date: December 31, 2020

CONTRACT PARTIES

5. Contractor Name and Address:

Toole Design Group, LLC 8484 Georgia Avenue Suite 800 Silver Spring, MD 20910

6. The Planning Agency:

The Omaha-Council Bluffs Metropolitan Area Planning Agency 2222 Cuming Street Omaha, Nebraska 68102

ACCOUNTING DATA

7. Contract – \$199,987.38.

Allotted - \$159,989.90 FHWA PL Funds, CFDA Number 20.205

DATES OF SIGNING AND MAPA BOARD APPROVAL

- 8. Date of MAPA Board Approval -
- 9. Date of Contractor Approval
- 10. Legal Review -

AGREEMENT

FOR PROFESSIONAL SERVICES

THIS AGREEMENT entered into this 31st day of October, 2019 by and between Toole Design Group, LLC, 8484 Georgia Avenue, Suite 800, Silver Spring, MD 20910(hereinafter referred to as "the Contractor") and the Omaha-Council Bluffs Metropolitan Area Planning Agency, 2222 Cuming Street, Omaha, Nebraska, 68102 (hereinafter referred to as "MAPA"), providing for professional services described herein and within the MAPA FY 2020 Unified Work Program (hereinafter referred to as the "FY 2020 Program").

NOW, THEREFORE, it is mutually understood and agreed by the parties hereto as follows:

1. EMPLOYMENT OF THE CONTRACTOR

The Contractor agrees to undertake certain transportation planning activities identified in Section 134 of Title 23 United States Code and 23 CFR Part 420, subpart A and Part 450, subpart C, and incorporated into MAPA's FY 2020 Program. This Agreement shall be subject to all required provisions of the Iowa Department of Transportation ("Iowa DOT").

2. AREA COVERED

The study area will include transit alternatives running from downtown Omaha, roughly at North 19th Street to downtown Council Bluffs, roughly at North Broadway. However, the focus of the analysis described in the scoping document is in Council Bluffs, roughly one quarter mile to the north and south of 1st Avenue (between Avenue C and 5th Avenue) from the Missouri River to North Broadway. The study area may be expanded on an ad hoc basis to accommodate locations of opportunity – for example, the City-owned golf course to the west of the study area. The study area may also be expanded to include key connections as part of the Multimodal Corridor Access Study portion of the project.

3. SCOPE OF SERVICES

- A. The Contractor shall do, perform, and carry out the duties stated herein and in accordance with the negotiated scope of work and fee proposals included as Exhibit I, entitled Council Bluffs 1st Avenue Transit Alternatives Analysis Scope of Work.
- B. MAPA staff shall be represented on any stakeholder committee assigned to this study.
- C. The Contractor shall develop progress reports documenting their work activities and studies undertaken under the terms of this Agreement. These reports shall be of a quality suitable for publication, but will not ordinarily be intended for wide distribution. The documents shall be written in a style and form suitable for a technical audience rather than the mass public. Such reports shall contain the following information:
 - 1. Activities completed in the quarter.

- 2. Percentage completion.
- 3. Number of hours completed by employee by activity for the quarter.
- 4. Activities to be completed next quarter.
- 5. Any existing or expected concerns about completed the activities included in the scope.
- D. The aforementioned reports shall be prepared for no less than the work activities specifically cited within Section 3, Scope of Services. The remaining work activities within the FY 2020 Program may be documented in a single report or additional reports as is mutually agreeable to MAPA and the Contractor.
- E. The Contractor will cooperate with MAPA in the preparation of information and reports to meet, in a timely manner, the requirements of Iowa DOT. MAPA will be provided a copy of data and reports developed as a result of this Agreement.

4. PERSONNEL

- A. The Contractor represents that it has, or will secure all personnel required in performing the services under this Agreement without exceeding the project budget. Such personnel will not have any other financial interest pertaining to work covered by this Agreement.
- B. All of the services required hereunder shall be performed by the Contractor or under its supervision and all personnel engaged in the work shall be fully qualified and authorized under state and local law to perform such services.
- C. All subcontracted services covered by this Agreement shall be reviewed and approved prior to contracting by MAPA and Iowa DOT.

5. TIME OF PERFORMANCE

The Contractor agrees to perform the services of this Agreement as outlined in the negotiated Scope of Services and stated herein, within the time of this Agreement. The agreement shall cover work performed beginning October 31, 2019, and ending no later than December 31, 2020.

6. COMPENSATION

Contingent upon receipt of Federal Highway Administration (FHWA) PL funds from Iowa DOT under Agreement Project No. 17239, MAPA agrees to pay for the services rendered by the Contractor under the terms of this Agreement, compensation on a cost reimbursement basis for costs incurred and to include direct costs not to exceed in any event \$199,987.38 less independent audit and inspection fees, unless acceptable compliance with 23CFR 200 can be substituted. (Exhibit I)

Payments for work under this agreement will be made based on actual costs up to a Maximum-Not-To-Exceed amount identified in the preceding paragraph. Actual costs include direct labor costs, direct non-labor costs, and overhead costs.

A. <u>Direct Labor Costs</u> are the earnings that individuals receive for the time they are working directly on the project.

a. <u>Hourly Rates:</u> For hourly employees, the hourly earnings rate shall be their employee's straight time hourly rate for the pay period in which the work was performed. If overtime hours are worked on this project, the premium pay portion of those hours is not allowable as a direct labor cost. For salaried employees, the hourly earnings rate shall be their actual hourly rate as recorded in the Contractor's accounting books of record.

b. <u>Time Reports</u>: The hours charged to the project must be supported by adequate time distribution records that clearly indicate the distribution of hours to all projects/activities on a daily basis for the entire pay period. Time reports must provide a clear identifying link to the projects: such as project description, project number, pertinent work phase, dates of service, and the individual's name and position. There must be an adequate system of internal controls in place to ensure that time charges are correct and have the appropriate supervisory approval.

B. <u>Direct Non-Labor Costs:</u> These costs include all necessary, actual, and allowable costs related to completing the work under the agreement, including but not limited to: meals, lodging, mileage, subject to the limitations outlined below; communication costs; reproduction and printing costs; special equipment and materials required for the project; special insurance premiums if required solely for this agreement; and such other allowable items. Purchases of such items must follow federal funding procurement process. Meal and lodging expenses shall not exceed IRS published per diem rates for the region. Alcoholic beverages are not considered to be an allowable expense and are not reimbursable.

A non-labor cost charged as a direct cost cannot be included in the Contractor's overhead rate. If for reasons of practicality, the consultant is treating a direct non-labor cost category, in its entirety, as an overhead cost, then costs from that category are not eligible to be billed to this project as a direct expense.

Contractor shall submit to the Planning Agency an invoice or billing itemizing all direct non-labor costs claimed for work under this agreement, and all supporting receipts or invoices.

7. ACCOUNTING RECORDS

- A. The Contractor shall establish and maintain accounts for the project in accordance with applicable provisions of 2 CFR, Subtitle A, Chapter 2, Part 200, Subpart F.
- B. Expenditures shall be in conformance with the standards for allowability of costs and the contract cost principles and procedures set forth in 2 CFR 200.
- C. The Contractor shall establish and maintain separate accounts for expenditures under Iowa DOT Agreement Project No. 17239.
- D. If necessary, the Federal award information needed for the SEFA includes:

Federal Grantor: US Department of Transportation - Federal Highway Administration **Pass-Through Grantor:** Omaha-Council Bluffs Metropolitan Area Planning Agency **Program Title:** Highway Planning and Construction (Federal-Aid Highway Program) **CFDA Number:** 20.205

Accounting Contract Number: 21292

- E. The Contractor shall maintain an accurate cost-keeping system as to all costs incurred in connection with the subject of this Agreement and shall produce for examination books of account, bills, invoices and other vouchers, or certified copies thereof if originals are lost, at such reasonable time and place as may be designated by MAPA, IDOT or a designated Federal representative and shall permit extracts and copies thereof to be made during the period and for three (3) years after the final Iowa DOT-MAPA audit is completed, resolved and closed.
- F. The Contractor shall at all times afford a representative of MAPA, Iowa DOT, FHWA, or any authorized representative of the Federal government, reasonable facilities for examination and audits of the cost account records, shall make such returns and reports to a representative as may be required, shall produce and exhibit such books, accounts, documents and property as the representative may desire to inspect, and shall in all things aid the representative in the performance of audit duties.
- G. If any amount paid by MAPA to the Contractor under this Agreement is found to be ineligible for reimbursement from the sponsoring federal agency, the Contractor shall pay such amount back to MAPA.

8. SUBMISSION OF VOUCHERS/INVOICES

- A. The Contractor may submit monthly, but no less than quarterly, documented invoices of costs incurred for the work elements and work activities that were previously identified in Sections 3A and 3E of this Agreement. Said reports shall account for the expenditure of Federal and the Contractor shares, shall indicate work program percentage completion, and shall contain a statement of the Contractor's estimate of the percentage of work completed and be signed by a responsible representative of the Contractor certifying that all of the items herein are true and correct for the work performed under the terms of this Agreement. Final payment shall be made upon determination by MAPA and Iowa DOT that all requirements hereunder have been completed, which determination shall not be unreasonably withheld. Promptly after receipt of the Contractor's invoices, and following receipt of funds from Iowa DOT under Agreement Project No. 17239, MAPA shall make payment thereon to the Contractor. MAPA may withhold ten percent (10%) of the total compensation pending a final audit of this Agreement, 120 days from the end date of this agreement.
- B. All invoices shall be taken from the books of account kept by the Contractor and the Contractor shall have available copies of payroll distribution, receipted bills or other documents reasonably required by MAPA. The Contractor shall use actual labor rates for billing purposes.

- C. The Contractor shall have available a listing of all the Contractor personnel positions that may be selected or assigned to the work contemplated herein. Said listing shall indicate the title or classification and salary range of each such position. It is agreed that employees of the Contractor, whose time is directly assignable to this FY 2020 Program, shall keep and sign a time record showing the work element and work activity of the FY 2020 Program, date and hours worked, and title of position.
- D. It is understood that reimbursement for out-of-state (other than Nebraska, Iowa and Kansas City) travel costs, will not be requested unless written prior approval for such travel has been given by MAPA and the State. The rate of reimbursement will be that allowed by the State for travel by its own employees.
- E. If the FHWA notifies MAPA that a cost item (as identified in the cost circulars and regulations identified herein) paid to the Contractor under this Agreement is not eligible for funding by the FHWA, then the Contractor shall reimburse to MAPA the amount of the ineligible cost item.

9. TERMINATION OF AGREEMENT FOR CAUSE

- A. If, through any cause, the Contractor shall fail to fulfill in a timely and proper manner its obligations under this Agreement, or if the Contractor shall violate any of the covenants, agreements, or stipulations of this Agreement, or refuse to accept changes required by Iowa DOT, MAPA shall thereupon have the right to terminate this Agreement by giving at least five (5) business days' prior written notice to the Contractor of such termination and specifying the effective date of such termination. In that event, all finished or unfinished documents, data, studies, surveys, drawings and reports prepared by the Contractor shall be made available to MAPA, and the Contractor shall be entitled to receive compensation for all expenses incurred or obligated on all work mutually agreed to be satisfactorily completed through the effective date of termination.
- B. The above also applies when the Agreement may be terminated because of circumstances beyond the control of MAPA or the Contractor.

10. CHANGES

The Contractor or MAPA may, from time to time, request changes in the Scope of Services set forth in this Agreement, which are to be performed by the Contractor. Such changes, including any increase or decrease in the amount of the Contractor's compensation, which are mutually agreed upon by and between MAPA and the Contractor, and subject to the approval of the Iowa DOT, shall be incorporated in written amendments to this Agreement and duly executed by authorized officials of the Parties.

11. PROHIBITED INTEREST

- A. No member of or delegate to the Congress of the United States shall be admitted to any share or part of this Agreement or to any benefit arising there from.
- B. No member, officer, or employee of MAPA or of a local governing public body during their tenure or one (1) year thereafter shall have any financial interest, direct or indirect, in this Agreement or the proceeds thereof.

12. ASSIGNABILITY

Neither the Contractor nor MAPA shall assign any interest in this Agreement, and shall not transfer any interest in the same (whether by assignment or novation), without prior written mutual consent.

13. CLAIMS

Both parties indemnify, save and hold harmless the other party, and all its agents and employees of and from any and all claims, demands, actions or causes of action of whatever nature or character to the extent arising out of, or by reason of, the work to be performed by either party. Each party further agrees to defend, at its own sole cost and expense, any action or proceeding commenced for the purpose of asserting any such claim of whatever character to the extent arising as a result of its actions. Parties shall not be required to provide legal defense to the other party for claims arising out of professional negligence. Each party agrees to cooperate in the defense or settlement negotiation of such claim, action, or proceeding. It is further agreed that any and all employees of either party while engaged in the performance of any work or service required or provided for herein to be performed by that party, shall not be considered employees of the other party, and that any and all claims that may or might arise under the Worker's Compensation Act of the State of Iowa or any other applicable workers' compensation law on behalf of said employees, while so engaged, and any and all claims made by any third parties as a consequence of any act or omission on the part of said employees, shall in no way be the obligation or responsibility of the other party.

14. INTEREST OF THE CONTRACTOR

The Contractor covenants that it presently has no interest and shall not acquire any interest, direct or indirect, which would conflict in any manner or degree with the performance or services required to be performed under this Agreement. The Contractor further covenants that in the performance of this Agreement, no person having any such interest shall be employed.

15. IDENTIFICATION OF DOCUMENTS

A. All reports, maps, and other documents completed as part of this Agreement, other than documents completed exclusively for internal use within MAPA, shall carry the following notation

on the front cover or a title page (or, in the case of maps in the same block) containing the name of MAPA, the Contractor and the following:

"The preparation of this report, document, etc. was financed in part through a Federal grant from the Department of Transportation under the Transportation Planning Program authorized under Section 134 of Title 23 United States Code."

Together with the date (month and year) the document was prepared.

B. Originals of all documents including computer tapes, tracings, drawings, estimates, specifications, field notes, investigations, studies, etc., as instruments of service under terms of this Agreement are to be the joint property of the political jurisdiction and governmental agencies participating in the transportation planning process. Copies of said documents will be made available to such participants upon request at costs of such reproduction.

16. PUBLICATION OR RELEASE OF INFORMATION

- A. Papers, interim reports, forms or other material which are a part of the work under this Agreement shall not be copyrighted without written approval of Iowa DOT and FHWA.
- B. Either party to the Agreement may initiate a request for publication of the final or interim reports, or any portions thereof.
- C. Publication by either party shall give credit to the other party and to the FHWA. However, if lowa DOT or FHWA does not wish to subscribe to the findings or conclusions of the study the following statement shall be included on the credit sheet: "The opinions, findings and conclusions expressed in this publication are those of the authors and not necessarily those of lowa DOT or the Federal Highway Administration."
- D. In the event of failure of agreement between Iowa DOT and the Contractor relative to the publication of any reports during the period of the Agreement, each party reserves the right to publish independently, in which event the nonoccurrence of the other party shall be set forth, if requested.
- E. Both written and oral releases are considered to be within the context of publication. However, there is no intention to limit discussion of the study with participants in the Transportation Planning Program, small technical groups or lectures to employees or students. Lectures to other groups which describe the plans are permissible.
- F. Neither party shall publish nor otherwise disclose, nor permit to be disclosed or published, the results of the investigation herein contemplated, during the period of the Agreement, without notifying the other party.
- G. When the scheduled time for presentation of a paper does not permit formal review and approval of a complete report, abstracts may be used for notification of intent to present a paper based on the study. Such presentation must protect the interest of the other party by the inclusion of a statement in the paper and in presentation to the effect that the paper had not been reviewed by the State.

17. NONDISCRIMINATION

- A. Both Parties agree that in accordance with the Nebraska Fair Employment Practice Act, Neb. Rev. Stat. § 48-1101 to 48-1126, they will not discriminate against any employee or applicant for employment, to be employed in the performance of this Agreement, with respect to hire, tenure, terms, conditions, or privileges of employment because of the age, race, color, religion, sex, disability, or national origin of the employee or applicant. None of the Parties shall, in the performance of this Agreement, discriminate or permit discrimination in violation of federal or state laws or local ordinances.
- B. The Contractor agrees to comply with the requirements of Title VI of the Civil Rights Act of 1964.
- C. The Contractor further agrees to comply with any and all requirements of the U. S. Department of Transportation and the Federal Highway Administration regarding equal employment opportunity and nondiscrimination.

18. MINORITY BUSINESS ENTERPRISE

In connection with the performance of this Agreement, the Contractor will cooperate with the project sponsor in meeting commitments and goals with regard to the maximum utilization of minority business enterprises and will use its best efforts to ensure that minority business enterprises shall have the maximum practicable opportunity to compete for subcontract work under this Agreement to the extent allowable by law.

19. RESIDENCY VERIFICATION

Pursuant to Neb. Rev. Stat. § 4-114 et seq., each party shall use a federal immigration verification system to determine the work eligibility status of new employees physically performing services within the State of Nebraska. A federal immigration verification system means the electronic verification of the work authorization program authorized by the illegal Immigration Reform and Immigrant Responsibility Act of 1996, 8 U.S.C. § 1324a, known as the E-Verify Program, or an equivalent federal program designated by the United States Department of Homeland Security or other federal agency authorized to verify the work eligibility status of a newly hired employee.

20. APPLICABLE LAW AND VENUE

Parties to this Agreement shall conform to all existing and applicable city ordinances, resolutions, state and local laws, federal laws, and all existing and applicable rules and regulations. Nebraska law will govern the terms and the performance under this Agreement.

21.ENTIRE AGREEMENT

This Agreement contains the entire agreement of the Parties. The provisions of this Agreement may not be explained, supplemented, or qualified through evidence of trade usage or prior course

of dealings. No representations were made or relied upon by either Party other than those that are expressly set forth herein. No agent, employee or other representative of either Party is empowered to alter any of the terms hereof except as provided herein.

22.DRUG FREEPOLICY

The Contractor shall have an acceptable and current drug-free workplace policy.

23. PUBLIC BENEFITS

With regard to Neb. Rev. Stat. §§ 4-108 – 113, neither Party is an individual or sole proprietorship. Therefore, neither Party is subject to the public benefits attestation and related requirements of Neb. Rev. Stat. §§ 4-108 – 113.

24. INDEPENDENT CONTRACTOR

It is agreed that nothing contained herein is intended or should be construed in any manner as creating or establishing a partnership or joint venture between the Parties. Any and all acts that either Party or its personnel, employees, agents, contractors, or servants, perform pursuant to the terms of this Agreement shall be undertaken as independent contractors and not as employees of the other. The Parties shall, except as provided herein, act in their individual capacities and not as agents, employees, partners, joint ventures or associates of the other. An employee or agent of one shall not be deemed or construed to be the employee or agent of the other for any purpose whatsoever. None of the Parties nor its personnel, employees, agents, contractors, or servants shall be entitled to any benefits of the other. The Parties shall not provide any insurance coverage to the other or their employees including, but not limited to, workers' compensation insurance. Each Party shall pay all wages, salaries and other amounts due its employees and shall be responsible for all reports, obligations, and payments pertaining to social security taxation, income tax withholding, workers' compensation, unemployment compensation, group insurance coverage, collective bargaining agreements or any other such similar matters. Neither Party shall have any authority to bind the other by or with any contract or agreement, nor to impose any liability upon the other. All acts and contracts of each shall be in its own name and not in the name of the other, unless otherwise provided herein.

25. COPELAND "ANTI-KICKBACK" ACT (18 U.S.C. 874 and 40 U.S.C. 276c)

The Contractor or subcontractor shall be prohibited from inducing, by any means, any person employed in the construction, completion, or repair of public work, to give up any part of the compensation to which he is otherwise entitled. The recipient shall report all suspected or reported violations to the Federal awarding agency.

26. DAVIS-BACON ACT, as amended (40 U.S.C. 276a to a-7)

The Contractor and subcontractors shall be required to pay wages to laborers and mechanics at a rate not less than the minimum wages specified in a wage determination made by the Secretary of Labor. In addition, contractors shall be required to pay wages not less than once a week. The recipient shall place a copy of the current prevailing wage determination issued by the Department of Labor in each solicitation and the award of a contract shall be conditioned upon the acceptance of the wage determination. The recipient shall report all suspected or reported violations to the Federal awarding agency.

27. CONTRACT WORK HOURS AND SAFETY STANDARDS ACT (40 U.S.C. 327-333)

The Contractor and subcontractors shall be required to compute the wages of every mechanic and laborer on the basis of a standard work week of 40 hours. Work in excess of the standard work week is permissible provided that the worker is compensated at a rate of not less than 11/2 times the basic rate of pay for all hours worked in excess of 40 hours in the work week. Section 107 of the Act is applicable to construction work and provides that no laborer or mechanic shall be required to work in surroundings or under working conditions which are unsanitary, hazardous or dangerous. These requirements do not apply to the purchases of supplies or materials or articles ordinarily available on the open market, or contracts for transportation or transmission of intelligence.

28. RIGHTS TO INVENTIONS MADE UNDER A CONTRACT OR AGEEMENT

Any performance of experimental, developmental, or research work shall provide for the rights of the Federal Government and the recipient in any resulting invention in accordance with 37 CFR part 401, "Rights to Inventions Made by Nonprofit Organizations and Small Business Firms Under Government Grants, Contracts and Cooperative Agreements," and any implementing regulations issued by the awarding agency.

29. DEBAREMENT AND SUSPENSION (E.O.s 12549 and 12689)

The Contractor and all subcontractors assert the organization or individuals are not listed on the government-wide Excluded Parties List System, in accordance with the OMB guidelines at 2 CFR part 180 that implement E.O.s 12549 (3 CFR, 1986 Comp., p. 189) and 12689 (3 CFR, 1989 Comp., p. 235), "Debarment and Suspension." The Excluded Parties List System contains the names of parties debarred, suspended, or otherwise excluded by agencies, as well as parties declared ineligible under statutory or regulatory authority other than E.O. 12549.[69 FR 26281, May 11, 2004, as amended at 70 FR 51879, Aug. 31, 2005]

IN WITNESS WHEREOF, the parties have hereto caused this Agreement to be executed by their proper officers and representatives.

	OMAHA-COUNCIL BLUFFS METROPOLITAN AREA PLANNING AGENCY		
Attest:	by	DATE:	
	TOOLE	DESIGN GROUP, LLC	
Attest:	by	DATE:	
	Authorized	d Official	
	Title of Au	thorized Official	
APPROVED AS TO LEGAL FORM			
DATE, 20			
Signed MAPA Legal Counsel			

Council Bluffs 1st Avenue Transit Alternatives Analysis

Scope of Work

September 27, 2019

Background

The Omaha-Council Bluffs Metropolitan Area Planning Agency (MAPA), in partnership with the City of Council Bluffs (The City), is interested in contracting with Toole Design and Cambridge Systematics (The Consultant) to study transit alternatives in the 1st Avenue Corridor. This document contains scope elements and budget estimates, developed in collaboration with MAPA and the City, that collectively form a project that meets study objectives and can be completed within budget.

Scope Emphasis

The alternatives to be analyzed include:

- Streetcar on First Avenue (no BRT);
- BRT on Broadway (no streetcar);
- BRT on Broadway and streetcar on First Avenue
- BRT on First Avenue (no streetcar);
- Do nothing/No build (multi-use trail in First Avenue corridor).

The scope emphasis for this study is on the following elements:

- Multimodal connectivity to the corridor and assessment of existing bike/pedestrian infrastructure along key routes;
- How land use might change to complement transit; and
- Economic impacts associated with various levels of growth and development.

Study area

Consistent with the proposed study area map included in the RFQ documents on MAPA's website, the study area will include transit alternatives running from downtown Omaha, roughly at North 19th Street to downtown Council Bluffs, roughly at North Broadway. However, the focus of the analysis described in this scoping document is in Council Bluffs, roughly one quarter mile to the north and south of 1st Avenue (between Avenue C and 5th Avenue). The study area may be expanded on an ad hoc basis to accommodate locations of opportunity – for example, the City-owned golf course to the west of the study area. The study area may also be expanded to include key connections as part of the Multimodal Corridor Access Study portion of the project.

Budget

The calculated budget for the scope described on the following pages, including direct expenses, is \$199,987.38.

Scope of Work

Task 1: Project Management and Stakeholder Engagement

1.1 Detailed Workplan & Kickoff

The Consultant will prepare a detailed workplan that includes:

- 1. A refined project schedule that depicts the order of each task in this scope of work, internal deadlines and review periods, and preliminary dates or time periods for stakeholder and public engagement activities
- 2. An overview of Toole Design's data maintenance and file management structure and protocol
- 3. A Quality Assurance/Quality Control (QA/QC) plan outlining the timing and method for reviewing major deliverables before submission

The Consultant will host a conference call kickoff meeting with MAPA and City staff to review the workplan and seek feedback. This meeting will provide an opportunity for participants to identify opportunities and challenges and confirm the ultimate objectives of the project; agree on a process for handling communication and data transfer; and discuss the composition and objectives of the stakeholder committee.

1.2 Reporting and Project Management Team Coordination

The Consultant will prepare and submit monthly progress updates to MAPA and the City's Project Manager and will identify any potential issues or obstacles to completing tasks. Progress reports and invoices will be submitted via email each month.

This task will include time for general project administration including coordination with MAPA, the City, and other stakeholders. In addition, the Consultant will schedule a monthly conference call with MAPA and the City to provide updates on the project's status, discuss any outstanding project needs, and solicit feedback on the project. The Consultant will prepare brief agendas before each call and summary notes, next steps, and/or to-do lists afterwards. The Consultant anticipates that unscheduled calls may also be necessary to resolve unforeseen issues.

1.3 Project Information Content Generation

The Consultant will periodically prepare content at three key points during the project to coincide with the Multimodal Corridor Access Study, Transportation and Land Use Scenario Development, and Alternatives Analysis. The Consultant anticipates each status report being developed as PDF documents with simple but attractive formatting and containing four to eight pages of charts, infographics, text, and maps.

1.4 Online Interactive Map

The Consultant will prepare an online map to display existing conditions data, analysis output layers, alternatives, and bicycle and pedestrian infrastructure recommendations. This map will be updated at two or three key points during the project to display additional layers and remove outdated layers. In addition to displaying GIS layers, the map can also include images, charts, or descriptive text in a sidebar. Development of this supplementary descriptive content will occur as part of other tasks and will be determined by the budget for each of those tasks.

If desired, the map can be set up to collect stakeholder or broader public comments. This can be achieved by allowing people to vote or comment on features (e.g., lines representing priority bikeway projects) or provide opportunities to draw points or lines and assign a category or comment. Comments received will be collected and provided to MAPA and the City for further analysis and response.

1.5 Stakeholder Committee Meetings

To conserve project resources, the Consultant proposes three in-person meetings with stakeholders aligning with key milestones in the project (one of these to occur as part of the field review described below). In addition, the Consultant will participate in up to three additional stakeholder meetings via phone or web conference. The City will lead the stakeholder committee meetings, but the Consultant will prepare and give PowerPoint presentations, participate in discussions, and answer questions.

Task 2: Existing Context

2.1 Data Collection and Inventory of Existing Conditions

The Consultant will quickly and efficiently compile data on existing conditions in the study area. This effort will rely upon data that is readily available, including:

- From Urban Footprint
 - Existing land use, density, and development patterns
 - Employment and building area by type
 - Demographic data (age, race, income, etc.)
 - Building and property values
- From MAPA / The City / Metro Transit
 - Street data in GIS, including traffic volume, speed, street configuration, bikeway presence and type
 - o Sidewalk inventory data in GIS
 - Utility locations
 - o Existing transit ridership data
 - Existing trip origin and destination for auto and transit trips
 - Existing trip travel time data for auto and transit trips

The Consultant will prepare a map series within Urban Footprint's map template that summarizes this information. Additionally, the Consultant will compile relevant plans and studies, including the Comprehensive Plan, West Broadway Corridor Plan, West Broadway Urban Renewal Plan, and City Capital Improvement Program.

The Consultant will provide analysis of travel data and travel patterns. MAPA and Metro can provide local perspective and support to this analysis.

2.2 Field Review/Corridor Tour

The primary purposes of this work task are to acclimate the Consultant team to the nuances of the existing context, engage with select stakeholders, and collect information in support of the Multimodal Corridor Access Study work task.

A two-day Consultant visit to Council Bluffs to meet with City staff to discuss known challenges and opportunities, whether as part of in-person meetings or a staff-led corridor tour. During this visit, the Consultant will also participate in a stakeholder-focused walking tour (to be planned and organized by

MAPA or the City). The Consultant will perform a high-level assessment of key barriers to walking and biking within the corridor, likely focusing on street intersections along Broadway. In this approach, the Consultant will largely rely on existing data and sidewalk gap data being developed by the City and MAPA. This approach will lead to the identification of key issues and opportunities, but not a comprehensive inventory of field conditions. This visit will be scheduled to coincide with a stakeholder committee meeting, during which the Consultant will be able to introduce the project.

In order to complete the sidewalk assessment component of Priority Connections element within the Multimodal Corridor Access Study, it will likely be necessary for Consultant to perform additional field work as part of a later trip to the study area (to coincide with a stakeholder committee meeting).

Task 3: Multimodal Corridor Access Study

The Consultant understands that the City's priorities for this task include identifying and prioritizing the key barriers and opportunities for increasing walking and bicycling access to the 1st Avenue corridor and making connections to existing and planned multi-use trails. As such, the City is looking for priority connections to the corridor and an assessment of the suitability of existing infrastructure.

3.1 Multimodal Network Analysis

Since the study area has a gridded street network and a relatively complete sidewalk system, the focus on the analysis is on the impact of motor vehicle traffic on safety and comfort of people biking and walking. The key elements of this task include:

- Existing Conditions Destination Analysis Using open-source GIS data and data collected earlier in the project to identify priority areas where people are most likely to walk and bike based on *current* population characteristics and destinations (this is sometimes referred to as a demand analysis). This analysis can include numerous factors, such as population density, employment density, proximity to transit, entertainment and service destinations, and elements of the regional trail system. This will inform investments that may occur as part of a "no build" scenario, or prior to major transit investments along the corridor.
- Level of Traffic Stress The Consultant will begin by calculating the bicycling Level of Traffic Stress (LTS) for all streets within the study area to identify streets that are barriers to biking. This analysis uses motor vehicle speed, average daily traffic (ADT) volume, roadway configuration, and other variables to score a street as high or low stress for people biking. While designed to identify barriers to biking, this information can also be used to identify streets that are stressful to cross and therefore may be barriers to walking.
- **Crash Analysis** Relatively few bicycle and pedestrian crashes have occurred within the corridor. However, the Consultant will receive and map crash data and perform a high-level review to identify correlations with LTS and intersection ratings.
- Intersection and Crossing Analysis The key challenge to people walking to/from the 1st Avenue corridor will be crossing streets. The Consultant will use the LTS analysis results and field work to identify potentially-challenging intersections within a one-quarter mile radius of the corridor. The Consultant will develop a tailored rating system for key pedestrian crossings that accounts for the presence and suitability of marked crosswalks, curb ramps, signals, crossing distances, and pedestrian delay (based on data collected in Task 3.1). This rating system will reflect the values and priorities of stakeholders. The Consultant will then rate key intersections within this focus area.

• **Bike Access Analysis** – The Consultant will calculate a bikeshed for the 1st Avenue corridor based on the low-stress street and bikeway network identified through the LTS analysis. The Consultant will re-run this analysis with priority projects to show improvements to the bikeshed that can result.

The selection of factors and degree of detail for each of the layers of analysis described above is dependent on the quality of available data and will be determined in consideration of the available budget for the task.

The culmination of this analysis will be illustrative maps that highlight the strengths and weaknesses of the existing pedestrian and bicycling network and highlight barriers to access and usage.

3.2 Priority Connections

Building upon the Multimodal Network Analysis and Alternatives Analysis, the Consultant will illustrate low-walkability/high-demand streets and intersections in order to identify priority connections for walkability and biking improvements that will improve access to the 1st Avenue corridor. Before finalizing connections, the Consultant will work with the City to establish a framework for bicycle and pedestrian access (e.g., an ideal spacing of high-comfort street crossings). For each priority connection, the Consultant will highlight gaps in the pedestrian and bicycling network, record the pavement condition and width for sidewalks (based on the MAPA/City sidewalk inventory GIS and data recorded in the field), assess the suitability of current infrastructure, and provide recommendations for linear and spot improvements. For key recommendations, the Consultant will provide high-level order of magnitude cost estimates.

Task 4: Transportation and Land Use Scenario Development

These scope elements directly address the City's core objectives. They focus on facilitating a discussion about the transportation and land use relationship through a scenario planning approach. More specifically, the Consultant can explore how changes to density, intensity and urban form can influence demand for high capacity transit and how changes in transit service can influence access to housing and employment and promote economic development.

4.1 Station Locations

Building on the existing conditions and preliminary analysis work and in consultation with MAPA and the City, the Consultant will identify potential station locations for each transit alternative. Station locations and spacing patterns will correspond to different technologies (BRT vs streetcar). This effort is intended to be very cursory and qualitative in nature.

4.2 Placetypes (Development Palette)

To facilitate the dialogue on different approaches to land use and urban form, this scope element focuses on "placetypes." Placetypes describe the growth potential or "DNA" of a place, including density, intensity, land use mix, and other attributes.

Urban Footprint includes a library of pre-existing placetypes for a variety of places (suburban residential, strip commercial, TOD, etc.). In consultation with the City and other stakeholders, the Consultant will select a palette of up to 12 placetypes to replicate both trend development patterns as well as more aspirational growth patterns. This effort will rely upon existing pre-existing placetypes within Urban Footprint's library, with modifications to density (dwelling units per acre) and intensity (floor area ratio).

Additional customization (new placetypes, changes to land use mix or other attributes) will occur at additional cost.

4.3 Complementary Land Use Scenarios

The Consultant will build land use scenarios to complement each transit alternative using the station locations and placetypes developed in preceding tasks. Land use scenarios will vary by the type and location of placetypes assigned within the study area. The Consultant will develop one land use scenario for each transit alternative for a total of five scenarios.

Task 5: Alternatives Analysis

5.1 Growth and Development Impact

The Consultant will analyze and summarize metrics on the growth potential associated with each alternative based on outputs from Urban Footprint, including:

- Population
- Dwelling units by type (single family, multi-family)
- Employment by type
- Floor area by type (non-residential and residential)

As part of this analysis, the Consultant can develop information about development within the study area relative to the City and region as a whole to provide a very cursory market reality check.

5.2 Transit Demand and Use

The Consultant will analyze transit demand in the corridor for each of five transit alternatives and associated land use scenarios. Current and potential future demand for premium transit service (streetcar, BRT) along this corridor shall be assessed. This assessment shall include analysis of trip patterns, travel time savings, costs, and future development impacts.

As part of this task, the Consultant will modify and update the existing STOPS model for the region.

The existing STOPS model was built using version 2.01 of stops, it used GTFS files for 2017 to build the transit network, 2006-2010 Census journey-to-work data for trip flows, and on-board survey data from 2012 and transit boarding data from 2016 to calibrate the model. The Consultant will perform the following tasks to update the model.

- The Consultant will update the STOPS model from version 2.01 to the latest version 2.5;
- The Consultant will check that the Census journey-to-work data used by the model is up to date, and if it is not, the Consultant will update using the latest Census data; and
- The Consultant will recalibrate the model using the recent 2017 on-board survey data and any recent transit boarding counts that have been performed.

Using the updated STOPS model, the Consultant will model ridership for the five transit alternatives, including the development of operating characteristics (frequency and hours of operation) and complementary land use scenarios. Outputs of the model will be summarized in tabular and graphical formats for ease in interpreting the results.

5.3 Economic Impact

This task will help the city understand the potential for value capture in the study area associated with various levels of growth and development. Using data on existing and proposed square footage (derived from the placetype development characteristics) and historic occupancy rates and property and building values, the Consultant will provide estimates of economic value generated by each scenario.

Economic value is defined as the dollar value of new investment in the study area, which can be used to draw inferences about the potential for value capture. This could be an iterative process, by which the City can determine the optimal levels of density and intensity to make value capture a viable strategy.

5.4 Cost Estimates

This scope addresses cost estimates associated with each alternative. Using the operating assumptions developed in the ridership modeling task, the Consultant will develop conceptual, planning level cost estimates based on unit cost data for systems with comparable technologies, including alignments, stations, rolling stock and operation. Consideration of funding requirements and capacity to fund capital and operating expenses of alternatives shall be considered as part of the analysis.

5.5 Other

In addition to the specific performance measures described above, the Consultant will produce additional performance measures that are "built-in" to Urban Footprint's standard analysis modules, including:

- Land consumption
- Energy consumption
- Water use
- Transit and walk accessibility
- Transportation demand (trips, VMT, mode share)
- Household and transportation costs
- Resilience (new growth susceptible to flooding, etc.)

The Consultant will report these measures, as-is, from Urban Footprint. Any customization or synthesis of these measures, or measures beyond these, will entail additional cost.

5.6 Recommendations

This scope element synthesizes the results of the preceding work into a set of recommendations that will help the City, MAPA and other stakeholders make informed decisions. This could include:

- Scenario performance: Which scenarios performed most favorably based on the performance measures.
- Growth and development: Desired land uses, density and intensity to support transit investment in the corridor.
- Multimodal network: Priority investments in walk, bike and bus service/infrastructure to support high capacity transit.
- Other considerations: Local context, preferences, appetite for proposed alternative, capacity for funding of capital and operating costs.

Task 6: Draft and Final Report

6.1 Draft Report

Based on feedback from MAPA, City staff, stakeholder committee members, and other stakeholders as identified in previous tasks, the Consultant will summarize the work performed under all of the above tasks into a draft report document. The Consultant envisions this report organized in three parts:

- 1. A graphic-rich executive summary that serves as the primary public-facing document and Is largely based on reusing and updating the material developed in the Project Information Content Generation task
- 2. A technical report that includes details and supporting content, intended more for internal use by MAPA and the City

The draft report will be shared with MAPA and City staff for a first round of revisions, then shared with the stakeholder committee for input. The Consultant will work with MAPA and City staff to receive, inventory, and respond to stakeholder comments. The Consultant will prepare a revised draft report for public comment. At this stage, the Consultant will provide a presentation in Microsoft PowerPoint for the public meeting; this presentation can also be used by staff members to discuss the project in the future.

6.2 Final Report

After the public meeting, the Consultant will incorporate feedback on the revised draft report into the final report. The final plan document will be delivered in both PDF and an editable format (Microsoft Word or Adobe InDesign). The Consultant will provide hard copies as negotiated, although the Consultant finds that having our clients be responsible for printing is an easy way to conserve project resources. All graphic content will also be made available in PDF format as well as native format (Adobe Illustrator, Photoshop, or InDesign).

Finally, the Consultant will package and deliver to MAPA all data generated, analyzed, or refined over the course of this project. GIS data will be delivered in file geodatabase or shapefile format. The Consultant will provide editable map documents, preferably in QGIS format. QGIS is a free, open-source GIS platform.



Project N	ame: Council Bluffs	Council Bluffs 1st Avenue Transit Alts Consultant: Toole Design Prepared By: Adam Wood, Toole Design				
Project N	umber:					
Control N	umber:	Date: 9/6/2019				
<u>Weight</u>	<u>Factor</u>					
35	Relative Difficulty -	The extent to which the Consultant applies knowledge, experience, technical skills, and independent judgment				
	<u>Fee</u>	Qualifier				
	0.10	Standard process and solutions				
] 0.11					
	0.12					
	0.13					
	0.14					
	1	Unique process and solutions				
25	Size of Contract -	The larger the contract maximum compensation, the smaller the net fee percentage				
	<u>Fee</u>	Qualifier				
	0.10	More than \$1,000,000				
	0.11 0.12	Less than \$1,000,000				
	0.12	Less than \$750,000 Less than \$500,000				
		Less than \$300,000				
	0.15	Less than \$100,000				
]					
15		ce • the longer the contract duration, the smaller the net fee percentage				
	<u>Fee</u>	<u>Qualifier</u>				
	0.10	More than 24 months				
	0.11	18-24 months 12-18 months				
✓	0.12	9-12 months				
	0.13	6-9 months				
	0.15	Less than 6 months				
15]	view by MAPA Staff - the increased number of deliverables and reviews, the smaller the net fee percentage				
	<u>Fee</u>	Qualifier				
	0.10	Requires close review and assistance by MAPA				
	0.11					
	0.12					
	0.13					
	0.14					
] 0.15	Limited review and assistance needed by MAPA				
10	Subcontracting -	the more work subcontracted, the smaller the net fee percentage				
	<u>Fee</u>	Qualifier				
1	0.10	More than 30% of job				
	0.11	Less than 25% of job				
	0.12	Less than 20% of job				
	0.13	Less than 15% of job				
	0.14	Less than 10% of job				
	0.15	Less than 5% of job				
	Fixed Fee Total =	13.30				

Study

Project Name: 1st Avenue Corridor Study

Consultant: Cambridge Systematics

Consultant PM: Kevin Tilbury, 321-438-3229, ktilbury@camsys.com LPA RC:

NDOT PC:


Date: September 18, 2019

#	Code	Classification	#	Code	Classification	Overhead Rate ^[1]
1	PR	Principal	6	DES	Designer	219.00%
2	PM	Program Manager	7	TECH	Technician	Fee for Profit Rate ^[2]
3	SENG	Sr. Engineer	8	ADM	Administrative	13.00%
4	ENG	Engineer	9	UD1	Senior Planner / Modeler	FCCM (if applicable)
5	SDES	Sr. Designer	10	UD2	Project Controller	%

Ex: Jane Smith, 402-479-0001, jane.smith@nebraska.gov

BLENDED RATES TABLE

Template: T-WB-Generic (rev 06-11-2019) CPFF Job Title & **Current Actual** Certifications^[3] **Employee Name** Salary Rate/Hr^[4] % Assigned Principal Paula Dowell Principal \$109.04 80% Kimon Proussaloglou Principal \$115.48 20% **Blended Rate:** \$110.33 Program Manager Kevin Tilbury \$70.19 Senior Associate 75% Jason Lemp Senior Associate \$56.54 25% Blended Rate: \$66.78 Sr. Engineer **Blended Rate:** Engineer **Blended Rate:**



ead Rate^[1]

BLENDED RATES TABLE		Template: T-WB-Generic (rev 06-11-2019) C						
	Job Title &		Current Actual					
Employee Name	Certifications ^[3]		Salary Rate/Hr ^[4]	% Assigned				
Sr. Designer								
Will McKee	Creative Services Manager		\$46.35	100%				
·								
				·				
	· · · · · · · · · · · · · · · · · · ·							
	· · · · · · · · · · · · · · · · · · ·							
	· · · · · · · · · · · · · · · · · · ·							
		Blended Rate:	\$46.35					
Designer		Diended Nate.	ψ+0.35					
Angela Valenti	Designer		\$39.66	100%				
	Designer		ψ39.00	100 //				
	· · · · · · · · · · · · · · · · · · ·							
	· · · · · · · · · · · · · · · · · · ·							
		Blended Rate:	\$39.66					
Technician								
				,,				
				,ı				
		Blended Rate:						
Administrative								
	·							
		Blended Rate:						
Senior Planner / Modeler			•					
Sara Steinberger	Associate		\$37.50	50%				
Haiyun Lin	Senior Professional		\$40.10	50%				
				·				
	·							
	· · · · · · · · · · · · · · · · · · ·							
	·	Blended Rate:	\$38.80					
Project Controller			ψυσιου					
Project Controller								
	·			·				

Study

Project Name: 1st Avenue Corridor Study

Consultant: Cambridge Systematics

Consultant PM: Kevin Tilbury, 321-438-3229, ktilbury@camsys.com LPA RC:

NDOT PC:


Date: September 18, 2019

#	Code	Classification	#	Code	Classification	Overhead Rate ^[1]
1	PR	Principal	6	DES	Designer	219.00%
2	PM	Program Manager	7	TECH	Technician	Fee for Profit Rate ^[2]
3	SENG	Sr. Engineer	8	ADM	Administrative	13.00%
4	ENG	Engineer	9	UD1	Senior Planner / Modeler	FCCM (if applicable)
5	SDES	Sr. Designer	10	UD2	Project Controller	%

Ex: Jane Smith, 402-479-0001, jane.smith@nebraska.gov

BLENDED RATES TABLE

Template: T-WB-Generic (rev 06-11-2019) CPFF Job Title & **Current Actual** Certifications^[3] **Employee Name** Salary Rate/Hr^[4] % Assigned Principal Paula Dowell Principal \$109.04 80% Kimon Proussaloglou Principal \$115.48 20% **Blended Rate:** \$110.33 Program Manager Kevin Tilbury \$70.19 Senior Associate 75% Jason Lemp Senior Associate \$56.54 25% Blended Rate: \$66.78 Sr. Engineer **Blended Rate:** Engineer **Blended Rate:**



ead Rate^[1]

BLENDED RATES TABLE		Template: T-WB-Generic (rev 06-11-2019) C						
	Job Title &		Current Actual					
Employee Name	Certifications ^[3]		Salary Rate/Hr ^[4]	% Assigned				
Sr. Designer								
Will McKee	Creative Services Manager		\$46.35	100%				
·								
				·				
	· · · · · · · · · · · · · · · · · · ·							
	· · · · · · · · · · · · · · · · · · ·							
	· · · · · · · · · · · · · · · · · · ·							
		Blended Rate:	\$46.35					
Designer		Diended Nate.	ψ+0.35					
Angela Valenti	Designer		\$39.66	100%				
	Designer		ψ39.00	10078				
	· · · · · · · · · · · · · · · · · · ·							
	· · · · · · · · · · · · · · · · · · ·							
		Blended Rate:	\$39.66					
Technician								
				,,				
				,ı				
		Blended Rate:						
Administrative								
	·							
		Blended Rate:						
Senior Planner / Modeler			•					
Sara Steinberger	Associate		\$37.50	50%				
Haiyun Lin	Senior Professional		\$40.10	50%				
				·				
	·							
	· · · · · · · · · · · · · · · · · · ·							
	·	Blended Rate:	\$38.80					
Project Controller			ψυσιου					
Project Controller								
	·			·				

BLENDED RATES TABLE			B-Generic (rev 06-11-2019) CPFF	
	Job Title &		Current Actual	
Employee Name	Certifications ^[3]		Salary Rate/Hr ^[4]	% Assigned
		Blended Rate:		

BLENDED RATES TABLE			B-Generic (rev 06-11-2019) CPFF	
	Job Title &		Current Actual	
Employee Name	Certifications ^[3]		Salary Rate/Hr ^[4]	% Assigned
		Blended Rate:		

Consultant's Estimate of Hours

Project Name: 1st Avenue Corridor Study

Consultant: Cambridge Systematics

Consultant PM: Kevin Tilbury, 321-438-3229, ktilbury@camsys.com

NDOT PC:

Date: September 18, 2019

TASKS	PERSONNEL CLASSIFICATIONS										
		РМ	SENG	ENG	SDES	DES	TECH	ADM	UD1	UD2	Total
1. Project Mgmt & Stakeholder Engagement		24									24
1. Detailed Workplan & Kickoff											
2. Reporting and PMT Coordination		8									8
3. Project Information Content Generation											
4. Online Interactive Map											
5. Stakeholder Committee Meetings		16									16
2. Existing Context		20							16		36
1. Data Collection and Inventory of Existing Conditions		8							16		24
2. Field Review / Corridor Tour		12									12
3. Multimodal Corridor Access Study											
1. Multimodal Network Analysis											
2. Priority Connections											
4. Trans and Land Use Scenario Development		34							66		100
1. Station Locations		4									
2. Placetypes (Development Palette)									4		8
3. Complementary Land Use Scenarios		14 16							22 40		36 56
5. Alternatives Analysis	48	148							256		452
1. Growth and Development Impact	-10	12							12		24
2. Transit Demand and Use	12	48							100		160
3. Economic Impact	36	52							100		188
4. Cost Estimates		12							24		36
5. Other		8							12		20
6. Recommendations		16							8		24
		10							Ŭ		24
6. Draft and Final Report		8							8		16
1. Draft Report		6							6		12
2. Final Report		2							2		4
Total Days	6	29.3							43		79
Total Hours	48	29.3 234							43 346		<u>628.0</u>

Study

Direct Expenses

Study

Project Name: 1st Avenue Corridor Study

Consultant: Cambridge Systematics

Consultant PM: Kevin Tilbury, 321-438-3229, ktilbury@camsys.com

NDOT PC:

Date: September 18, 2019

Subconsultants:			Amount
		Subtotal	
Printing and Reproduction:	Qty	Unit Cost	Amount
	QLY		Amount
		Subtotal	
Mileage/Travel:	Qty	Unit Cost	Amount
Mileage/Travel: Roundtrip from Kansas City	360	\$0.580	\$208.80
Airfare: Nashville to Omaha	3	\$550.000	\$1,650.00
Rental Car & Fuel:		\$90.000	
	·	Subtotal	\$1,858.80
Lodging/Meals:	Qty	Unit Cost	Amount
Motel - Standard Rate \$94+tax		\$110.00	
Motel - Omaha/Douglas Co. \$109+tax	4	\$125.00	\$500.00
Meals & Incidentals (Standard Rate)		\$55.00	
Meals & Incidentals (Omaha/Douglas Co.)	4	\$61.00	\$244.00
		Subtotal	\$744.00
Other Miscellaneous Costs:	Qty	Unit Cost	Amount
		Subtotal	
FOTAL DIRECT EXPENSES			\$2,602.80

Study

Project Name: 1st Avenue Corridor Study

Consultant: Cambridge Systematics

Consultant PM: Kevin Tilbury, 321-438-3229, ktilbury@camsys.com LPA RC:

NDOT PC:


Date: September 18, 2019

#	Code	Classification	#	Code	Classification	Overhead Rate ^[1]
1	PR	Principal	6	DES	Designer	219.00%
2	PM	Program Manager	7	TECH	Technician	Fee for Profit Rate ^[2]
3	SENG	Sr. Engineer	8	ADM	Administrative	13.00%
4	ENG	Engineer	9	UD1	Senior Planner / Modeler	FCCM (if applicable)
5	SDES	Sr. Designer	10	UD2	Project Controller	%

Ex: Jane Smith, 402-479-0001, jane.smith@nebraska.gov

BLENDED RATES TABLE

Template: T-WB-Generic (rev 06-11-2019) CPFF Job Title & **Current Actual** Certifications^[3] **Employee Name** Salary Rate/Hr^[4] % Assigned Principal Paula Dowell Principal \$109.04 80% Kimon Proussaloglou Principal \$115.48 20% **Blended Rate:** \$110.33 Program Manager Kevin Tilbury \$70.19 Senior Associate 75% Jason Lemp Senior Associate \$56.54 25% Blended Rate: \$66.78 Sr. Engineer **Blended Rate:** Engineer **Blended Rate:**



ead Rate^[1]

BLENDED RATES TABLE		Template: T-WB-Generic (rev 06-11-2019) C						
	Job Title &		Current Actual					
Employee Name	Certifications ^[3]		Salary Rate/Hr ^[4]	% Assigned				
Sr. Designer								
Will McKee	Creative Services Manager		\$46.35	100%				
·								
				·				
	· · · · · · · · · · · · · · · · · · ·							
	· · · · · · · · · · · · · · · · · · ·							
	· · · · · · · · · · · · · · · · · · ·							
		Blended Rate:	\$46.35					
Designer		Diended Nate.	ψ+0.35					
Angela Valenti	Designer		\$39.66	100%				
	Designer		ψ39.00	10078				
	· · · · · · · · · · · · · · · · · · ·							
	· · · · · · · · · · · · · · · · · · ·							
		Blended Rate:	\$39.66					
Technician								
				,,				
				,ı				
		Blended Rate:						
Administrative								
	·							
		Blended Rate:						
Senior Planner / Modeler			•					
Sara Steinberger	Associate		\$37.50	50%				
Haiyun Lin	Senior Professional		\$40.10	50%				
				·				
	·							
	· · · · · · · · · · · · · · · · · · ·							
	·	Blended Rate:	\$38.80					
Project Controller			ψυσιου					
Project Controller								
	·			·				

Study

Project Name: 1st Avenue Corridor Study

Consultant: Cambridge Systematics

Consultant PM: Kevin Tilbury, 321-438-3229, ktilbury@camsys.com LPA RC:

NDOT PC:


Date: September 18, 2019

#	Code	Classification	#	Code	Classification	Overhead Rate ^[1]
1	PR	Principal	6	DES	Designer	219.00%
2	PM	Program Manager	7	TECH	Technician	Fee for Profit Rate ^[2]
3	SENG	Sr. Engineer	8	ADM	Administrative	13.00%
4	ENG	Engineer	9	UD1	Senior Planner / Modeler	FCCM (if applicable)
5	SDES	Sr. Designer	10	UD2	Project Controller	%

Ex: Jane Smith, 402-479-0001, jane.smith@nebraska.gov

BLENDED RATES TABLE

Template: T-WB-Generic (rev 06-11-2019) CPFF Job Title & **Current Actual** Certifications^[3] **Employee Name** Salary Rate/Hr^[4] % Assigned Principal Paula Dowell Principal \$109.04 80% Kimon Proussaloglou Principal \$115.48 20% **Blended Rate:** \$110.33 Program Manager Kevin Tilbury \$70.19 Senior Associate 75% Jason Lemp Senior Associate \$56.54 25% Blended Rate: \$66.78 Sr. Engineer **Blended Rate:** Engineer **Blended Rate:**



ead Rate^[1]

BLENDED RATES TABLE		Template: T-WB-Generic (rev 06-11-2019) C						
	Job Title &		Current Actual					
Employee Name	Certifications ^[3]		Salary Rate/Hr ^[4]	% Assigned				
Sr. Designer								
Will McKee	Creative Services Manager		\$46.35	100%				
·								
				·				
	· · · · · · · · · · · · · · · · · · ·							
	· · · · · · · · · · · · · · · · · · ·							
	· · · · · · · · · · · · · · · · · · ·							
		Blended Rate:	\$46.35					
Designer		Diended Nate.	ψ+0.35					
Angela Valenti	Designer		\$39.66	100%				
	Designer		ψ39.00	10078				
	· · · · · · · · · · · · · · · · · · ·							
	· · · · · · · · · · · · · · · · · · ·							
		Blended Rate:	\$39.66					
Technician								
				,,				
				,ı				
		Blended Rate:						
Administrative								
	·							
		Blended Rate:						
Senior Planner / Modeler			•					
Sara Steinberger	Associate		\$37.50	50%				
Haiyun Lin	Senior Professional	<u> </u>	\$40.10	50%				
				·				
	·							
	· · · · · · · · · · · · · · · · · · ·							
	·	Blended Rate:	\$38.80					
Project Controller			ψυσιου					
Project Controller								
	·			·				

BLENDED RATES TABLE			Template: T-WI	B-Generic (rev 06-11-2019) CPFF
	Job Title &		Current Actual	
Employee Name	Certifications ^[3]		Salary Rate/Hr ^[4]	% Assigned
		Blended Rate:		

BLENDED RATES TABLE			Template: T-WI	B-Generic (rev 06-11-2019) CPFF
	Job Title &		Current Actual	
Employee Name	Certifications ^[3]		Salary Rate/Hr ^[4]	% Assigned
		Blended Rate:		

Consultant's Estimate of Hours

Project Name: 1st Avenue Corridor Study

Consultant: Cambridge Systematics

Consultant PM: Kevin Tilbury, 321-438-3229, ktilbury@camsys.com

NDOT PC:

Date: September 18, 2019

TASKS	PERSONNEL CLASSIFICATIONS										
TASKS	PR	РМ	SENG	ENG	SDES	DES	TECH	ADM	UD1	UD2	Total
1. Project Mgmt & Stakeholder Engagement		24									24
1. Detailed Workplan & Kickoff											
2. Reporting and PMT Coordination		8									8
3. Project Information Content Generation											
4. Online Interactive Map											
5. Stakeholder Committee Meetings		16									16
2. Existing Context		20							16		36
1. Data Collection and Inventory of Existing Conditions		8							16		24
2. Field Review / Corridor Tour		12									12
3. Multimodal Corridor Access Study											
1. Multimodal Network Analysis											
2. Priority Connections											
4. Trans and Land Use Scenario Development		34							66		100
1. Station Locations		4									
2. Placetypes (Development Palette)									4		8
3. Complementary Land Use Scenarios		14 16							22 40		36 56
5. Alternatives Analysis	48	148							256		452
1. Growth and Development Impact	-10	12							12		24
2. Transit Demand and Use	12	48							100		160
3. Economic Impact	36	52							100		188
4. Cost Estimates		12							24		36
5. Other		8							12		20
6. Recommendations		16							8		24
		10							Ŭ		24
6. Draft and Final Report		8							8		16
1. Draft Report		6							6		12
2. Final Report		2							2		4
Total Days	6	29.3							43		79
Total Hours	48	29.3 234							43 346		<u>628.0</u>

Study

Direct Expenses

Study

Project Name: 1st Avenue Corridor Study

Consultant: Cambridge Systematics

Consultant PM: Kevin Tilbury, 321-438-3229, ktilbury@camsys.com

NDOT PC:

Date: September 18, 2019

Subconsultants:			Amount
		Subtotal	
Printing and Reproduction:	Qty	Unit Cost	Amount
	QLY		Amount
		Subtotal	
Mileage/Travel:	Qty	Unit Cost	Amount
Mileage/Travel: Roundtrip from Kansas City	360	\$0.580	\$208.80
Airfare: Nashville to Omaha	3	\$550.000	\$1,650.00
Rental Car & Fuel:		\$90.000	
	·	Subtotal	\$1,858.80
Lodging/Meals:	Qty	Unit Cost	Amount
Motel - Standard Rate \$94+tax		\$110.00	
Motel - Omaha/Douglas Co. \$109+tax	4	\$125.00	\$500.00
Meals & Incidentals (Standard Rate)		\$55.00	
Meals & Incidentals (Omaha/Douglas Co.)	4	\$61.00	\$244.00
		Subtotal	\$744.00
Other Miscellaneous Costs:	Qty	Unit Cost	Amount
		Subtotal	
FOTAL DIRECT EXPENSES			\$2,602.80

Notes & Assumptions

Project Name:	1st Avenue Corridor Study Cambridge Systematics	Project Number: Control Number:
	Computer Systematics	
	Kevin Tilbury, 321-438-3229, ktilbury@camsys.com	
LPA RC:		
NDOT PC:		
Date:	September 18, 2019	
Notes & Assumption	tions	

Study

Notes & Assumptions

Project Name:	1st Avenue Corridor Study Cambridge Systematics	Project Number: Control Number:
	Computer Systematics	
	Kevin Tilbury, 321-438-3229, ktilbury@camsys.com	
LPA RC:		
NDOT PC:		
Date:	September 18, 2019	
Notes & Assumption	tions	

Study

Project Cost & Breakdown

Project Name: 1st Avenue Corridor Study

Consultant: Cambridge Systematics

Consultant PM: Kevin Tilbury, 321-438-3229, ktilbury@camsys.com

NDOT PC:

Date: September 18, 2019

DIRECT LABOR COSTS					
Classification	Hours	Rate	Amount		
Principal	48	\$110.33	\$5,295.84		
Program Manager	234	\$66.78	\$15,626.52		
Sr. Engineer					
Engineer					
Sr. Designer		\$46.35			
Designer		\$39.66			
Technician					
Administrative					
Senior Planner / Modeler	346	\$38.80	\$13,424.80		
Project Controller					
	628	Subtotal	\$34,347.16		

DIRECT EXPENSES	Amount
Subconsultants:	
Printing And Reproduction:	
Mileage/Travel:	\$1,858.80
Lodging/Meals:	\$744.00
Other Miscellaneous Costs:	
Subtotal	\$2,602.80

TOTAL PROJECT COSTS		Amount
Direct Labor Costs		\$34,347.16
Overhead @ 219.00%		\$75,220.28
Facility Capital Cost of Money (FCCM) @	(direct labor cost x FCCM%)	
Direct Expenses		\$2,602.80
Fee for Profit Rate @ 13.00%		\$14,243.77
	TOTAL COST	\$126,414,01

LABOR COST BY MAJOR TASKS	Direct Labor	Overhead	Profit	Amount
1. Project Mgmt & Stakeholder Engagement	\$1,602.72	\$3,509.96	\$664.65	\$5,777.33
2. Existing Context	\$1,956.40	\$4,284.52	\$811.32	\$7,052.24
3. Multimodal Corridor Access Study				
4. Trans and Land Use Scenario Development	\$4,831.32	\$10,580.59	\$2,003.55	\$17,415.46
5. Alternatives Analysis	\$25,112.08	\$54,995.46	\$10,413.98	\$90,521.52
6. Draft and Final Report	\$844.64	\$1,849.76	\$350.27	\$3,044.67

Study

\$34,347.16	\$75,220.29	\$14,243.77	\$123,811.22

Study

Project Name: 1st Avenue Corridor Study

Consultant: Cambridge Systematics

Consultant PM: Kevin Tilbury, 321-438-3229, ktilbury@camsys.com LPA RC:

NDOT PC:


Date: September 18, 2019

#	Code	Classification	#	Code	Classification	Overhead Rate ^[1]
1	PR	Principal	6	DES	Designer	219.00%
2	PM	Program Manager	7	TECH	Technician	Fee for Profit Rate ^[2]
3	SENG	Sr. Engineer	8	ADM	Administrative	13.00%
4	ENG	Engineer	9	UD1	Senior Planner / Modeler	FCCM (if applicable)
5	SDES	Sr. Designer	10	UD2	Project Controller	%

Ex: Jane Smith, 402-479-0001, jane.smith@nebraska.gov

BLENDED RATES TABLE

Template: T-WB-Generic (rev 06-11-2019) CPFF Job Title & **Current Actual** Certifications^[3] **Employee Name** Salary Rate/Hr^[4] % Assigned Principal Paula Dowell Principal \$109.04 80% Kimon Proussaloglou Principal \$115.48 20% **Blended Rate:** \$110.33 Program Manager Kevin Tilbury \$70.19 Senior Associate 75% Jason Lemp Senior Associate \$56.54 25% Blended Rate: \$66.78 Sr. Engineer **Blended Rate:** Engineer **Blended Rate:**



ead Rate^[1]

BLENDED RATES TABLE				B-Generic (rev 06-11-2019) CPF
	Job Title &		Current Actual	
Employee Name	Certifications ^[3]		Salary Rate/Hr ^[4]	% Assigned
Sr. Designer				
Will McKee	Creative Services Manager		\$46.35	100%
·				
				·
	· · · · · · · · · · · · · · · · · · ·			
	· · · · · · · · · · · · · · · · · · ·			
	· · · · · · · · · · · · · · · · · · ·			
		Blended Rate:	\$46.35	
Designer		Diended Nate.	ψ+0.35	
Angela Valenti	Designer		\$39.66	100%
	Designer		ψ39.00	10078
	· · · · · · · · · · · · · · · · · · ·			
	· · · · · · · · · · · · · · · · · · ·			
		Blended Rate:	\$39.66	
Technician				
				,,
				,ı
		Blended Rate:		
Administrative				
	·			
		Blended Rate:		
Senior Planner / Modeler			•	
Sara Steinberger	Associate		\$37.50	50%
Haiyun Lin	Senior Professional		\$40.10	50%
				·
	·			
	· · · · · · · · · · · · · · · · · · ·			
	·	Blended Rate:	\$38.80	
Project Controller			ψυσιου	
Project Controller				
	·			·

BLENDED RATES TABLE			Template: T-WI	B-Generic (rev 06-11-2019) CPFF
	Job Title &		Current Actual	
Employee Name	Certifications ^[3]		Salary Rate/Hr ^[4]	% Assigned
	·			
		Blended Rate:		

\$34,347.16	\$75,220.29	\$14,243.77	\$123,811.22

Study

Project Number:

Control Number:

Project Name: Council Bluffs 1st Avenue Transit Alts Analysis

Consultant: Toole Design Group, LLC

Consultant PM: Adam Wood, 608-663-8082 x402, awood@tooledesign.com LPA RC:

NDOT PC: Ex: Jane Smith, 402-479-0001, jane.smith@nebraska.gov Date: September 18, 2019

NEBRASK/ Good Life. Great Journey.

DEPARTMENT OF TRANSPORTATION

Template: T-WB-Generic (rev 06-11-2019) CPFF

#	Code	Classification	#	Code	e Classification		Overhead Rate ^[1]
1	PR	Principal	6	ANL	Analyst		163.31%
2	PM	Project Manager	7	GDES	Graphic Designer		Fee for Profit Rate [2]
3	SPLN	Sr. Planner	8	ADM	Administrative		13.30%
4	PLN	Planner	9	UD1	User Defined 1		FCCM (if applicable)
5	SANL	Sr. Analyst	10	UD2	User Defined 2		0.14%

BLENDED RATES TABLE

Job Title & **Current Actual** Certifications^[3] **Employee Name** Salary Rate/Hr^[4] % Assigned Principal Ciara Schlichting Director of Operations Midwestern US; AICP 10% \$73.62 Kevin Luecke Madison Office Director \$53.53 90% **Blended Rate:** \$55.54 Project Manager Adam Wood Senior Planner; AICP \$48.58 100% Blended Rate: \$48.58 Sr. Planner Jessica Schoner Senior Planner; PhD \$45.97 50% Trung Vo Senior Planner; AICP \$46.83 50% **Blended Rate:** \$46.40 Planner Sonia Haeckel **Project Planner** \$38.60 40% Evan Moorman Planner \$26.55 60% **Blended Rate:** \$31.37

BLENDED RATES TABLE				B-Generic (rev 06-11-2019) CPFI
	Job Title &		Current Actual	
Employee Name	Certifications ^[3]		Salary Rate/Hr ^[4]	% Assigned
Sr. Analyst				
Tom Lin	Senior Data Analyst		\$40.32	50%
Spencer Gardner	Project Planner; AICP		\$41.22	50%
		<u> </u>		
		<u> </u>		
		Blended Rate:	\$40.77	
Analyst		Dichaca Nate.	ψ+0.77	
Daniel Patterson	GIS Analyst		\$27.55	80%
Laura Krull	Planner; GIS Analyst		\$39.44	20%
			<i>\</i>	2070
		Blended Rate:	\$29.93	
Graphic Designer				
Shailah Handy	Senior Graphic Designer		\$33.81	20%
Megan Seib	Graphic Designer		\$26.03	80%
		Blended Rate:	\$27.59	
Administrative		Dienueu Kale.	φ21.39	
Aummstrative				
		Blended Rate:		
User Defined 1				
		Blended Rate:		
User Defined 2				

BLENDED RATES TABLE			Template: T-WI	B-Generic (rev 06-11-2019) CPFF
	Job Title &		Current Actual	
Employee Name	Certifications ^[3]		Salary Rate/Hr ^[4]	% Assigned
	·			
		Blended Rate:		

Consultant's Estimate of Hours

Project Name: Council Bluffs 1st Avenue Transit Alts Analysis Consultant: Toole Design Group, LLC

Consultant PM: Adam Wood, 608-663-8082 x402, awood@tooledesign.com

NDOT PC:

Date: September 18, 2019

TASKS	PERSONNEL CLASSIFICATIONS										
		РМ	SPLN	PLN	SANL	ANL	GDES	ADM	UD1	UD2	Total
1. Project Mgmt & Stakeholder Engagement	4	80		4	6	30	48				172
1. Detailed Workplan & Kickoff		12									12
2. Reporting and PMT Coordination	4	24									28
3. Project Information Content Generation		6				6	48				60
4. Online Interactive Map		2			6	24					32
5. Stakeholder Committee Meetings											
a) In-Person		24		4							28
b) Web Meetings		12									12
2. Existing Context		24		4		14					42
1. Data Collection and Inventory of Existing Conditions				4							
· · ·		2				10					12
2. Field Review / Corridor Tour	_	22		4		4					30
3. Multimodal Corridor Access Study	5	40	28	40		56					169
1. Multimodal Network Analysis											
a) Existing Conditions Destination Analysis		4	4			16					24
b) Level of Traffic Stress		4	2			12					18
c) Crash Analysis		4	2	12		8					26
d) Intersection and Crossing Analysis		6	4	12							22
e) Bike Access Analysis	2	4	2			16					24
2. Priority Connections											
a) Connection Framework		4	2								6
b) Connection Identification		4	2	4		2					12
c) Connection Gaps and Recommendations	2	6	2	12		2					24
d) Cost Estimates	1	4	8								13
4. Trans and Land Use Scenario Development	2	16									18
1. Station Locations		2									2
2. Placetypes (Development Palette)		4									4
3. Complementary Land Use Scenarios	2	10									12
5. Alternatives Analysis	3	46	8								57
1. Growth and Development Impact		4									4
2. Transit Demand and Use	1	12	4								17
3. Economic Impact	2	16	4								22
4. Cost Estimates		4									4
5. Other		4									4
6. Recommendations		6									6
6. Draft and Final Report	6	28		56			56				146

Study

Project Number:

Control Number:

TASKS	PERSONNEL CLASSIFICATIONS										
	PR	РМ	SPLN	PLN	SANL	ANL	GDES	ADM	UD1	UD2	Total
1. Draft Report	4	16		40			40				100
2. Final Report	2	12		16			16				46
Total Days	2.5	29.3	4.5	13	0.75	12.5	13				76
Total Hours	20	234	36	104	6	100	104				604.0

Direct Expenses

Study

 Project Name:
 Council Bluffs 1st Avenue Transit Alts Analysis

 Consultant:
 Toole Design Group, LLC

Project Number: Control Number:

Consultant PM: Adam Wood, 608-663-8082 x402, awood@tooledesign.com

NDOT PC:

Date: September 18, 2019

Subconsultants:			Amount
Cambridge Systematics			\$126,414.01
		Subtotal	\$126,414.01
Printing and Reproduction:	Qty	Unit Cost	Amount
		Subtotal	
Mileage/Travel:	Qty	Unit Cost	Amount
Mileage/Travel:		\$0.580	• · • • • • • •
Airfare: Madison to Omaha	3	\$545.000	\$1,635.00
Rental Car & Fuel:	7	\$90.000	\$630.00
	-	Subtotal	\$2,265.00
Lodging/Meals:	Qty	Unit Cost	Amount
Motel - Standard Rate \$94+tax		\$110.00	
Motel - Omaha/Douglas Co. \$109+tax	5	\$125.00	\$625.00
Meals & Incidentals (Standard Rate)		\$55.00	
Meals & Incidentals (Omaha/Douglas Co.)	8	\$61.00	\$488.00
		Subtotal	\$1,113.00
Other Miscellaneous Costs:	Qty	Unit Cost	Amount
		+ +	
		Subtotal	
TOTAL DIRECT EXPENSES			\$129,792.01

Notes & Assumptions

Consultant: Consultant PM:	Council Bluffs 1st Avenue Transit Alts Analysis Toole Design Group, LLC Adam Wood, 608-663-8082 x402, awood@tooledesign.com	Project Number: Control Number:
NDOT PC:	September 18, 2019	
Notes & Assumpt	ions	

Study

Project Cost & Breakdown

Study

Project Name: Council Bluffs 1st Avenue Transit Alts Analysis

Consultant: Toole Design Group, LLC

Consultant PM: Adam Wood, 608-663-8082 x402, awood@tooledesign.com

NDOT PC:

Date: September 18, 2019

DIRECT LABOR COSTS								
Classification	Hours	Rate	Amount					
Principal	20	\$55.54	\$1,110.80					
Project Manager	234	\$48.58	\$11,367.72					
Sr. Planner	36	\$46.40	\$1,670.40					
Planner	104	\$31.37	\$3,262.48					
Sr. Analyst	6	\$40.77	\$244.62					
Analyst	100	\$29.93	\$2,993.00					
Graphic Designer	104	\$27.59	\$2,869.36					
Administrative								
User Defined 1								
User Defined 2								
	604	Subtotal	\$23,518.38					

DIRECT EXPENSES	Amount
Subconsultants:	\$126,414.01
Printing And Reproduction:	
Mileage/Travel:	\$2,265.00
Lodging/Meals:	\$1,113.00
Other Miscellaneous Costs:	
Subtotal	\$129,792.01

TOTAL PROJECT COSTS		Amount
Direct Labor Costs		\$23,518.38
Overhead @ 163.31%		\$38,407.87
Facility Capital Cost of Money (FCCM) @ 0.140%	(direct labor cost x FCCM%)	\$32.93
Direct Expenses		\$129,792.01
Fee for Profit Rate @ 13.30%		\$8,236.19
	TOTAL COST	\$199,987.38

LABOR COST BY MAJOR TASKS	Direct Labor	Overhead	Profit	Amount
1. Project Mgmt & Stakeholder Engagement	\$6,700.88	\$10,943.21	\$2,346.66	\$19,990.75
2. Existing Context	\$1,710.42	\$2,793.29	\$598.99	\$5,102.70
3. Multimodal Corridor Access Study	\$6,450.98	\$10,535.10	\$2,259.15	\$19,245.23
4. Trans and Land Use Scenario Development	\$888.36	\$1,450.78	\$311.11	\$2,650.25
5. Alternatives Analysis	\$2,772.50	\$4,527.77	\$970.94	\$8,271.21
6. Draft and Final Report	\$4,995.24	\$8,157.73	\$1,749.35	\$14,902.32

\$23,518.38	\$38,407.88	\$8,236.20	\$70,162.46

Nebraska-Iowa Regional Orthophotography Consortium (NI-ROC)

FY2020 Memorandum of Understanding (MOU) Overview

Agency	Current MOU	Update Needed	FY2020 MOU Overview
Sarpy County	2018	Yes	Adding 2020 and 2022 flights
Douglas County	2018	Yes	Adding 2020 flights, adding new products
Omaha	2018	Yes	Adding 2020 flights, adding new products
Pottawattamie County	2018, 2020, 2022	No	
Lancaster County	2018, 2020, 2022	Yes	Adding new products
Washington County		Yes	Adding 2020 flights
Blair		Yes	Adding 2020 flights
Papio NRD	2018	Yes	Possible 2020 Participant
OMA Airport	2018	Yes	Confirmed 2020 Participant
MUD	2018	Yes	Possible 2020 Participant

AN AGREEMENT BETWEEN THE OMAHA-COUNCIL BLUFFS METROPOLITAN AREA PLANNING AGENCY, AND SARPY COUNTY TO OBTAIN DIGITAL MAP PRODUCTS FOR THE REGION

THIS AGREEMENT made and entered into this day of , 2019 by and between the Omaha-Council Bluffs Metropolitan Area Planning Agency (hereinafter called MAPA), and Sarpy County.

WITNESSETH:

WHEREAS, a group of agencies from Eastern Nebraska and Western Iowa the Nebraska-Iowa Regional Orthophotography Consortium (hereinafter called the NI-ROC) and MAPA officials have mutually agreed the NI-ROC area will benefit from the mapping products to be obtained and have determined that such products can be acquired at a lower cost through a joint mapping effort than if acquired by individual agencies.

WHEREAS, the NI-ROC and MAPA officials have further determined that the mutual sharing of all products obtained under this Agreement, as well as other non-proprietary digital data already owned by NI-ROC members, benefits all NI-ROC agencies

NOW, THEREFORE, the parties do agree that:

I. PURPOSE

The purpose of this Agreement is to provide for the funding and administration of a Mapping Project (hereinafter called the Project), the scope of which is outlined in Section III below. The project shall be undertaken by the firm of Pictometry, Inc.

П.

STEERING COMMITTEE

A Steering Committee shall be formed, which shall be made up of at least five representatives of the NI-ROC members, and which shall be responsible for guiding the conduct of the Project, and deciding whether to accept the finished products of the Project Contractor. The Steering Committee shall select a Project Manager from the MAPA staff who will be the point of contact between the Steering Committee and Pictometry, Inc. The Steering Committee will provide general direction relating to Project contract administration; such direction will be carried out by the Project Manager. The Steering Committee will provide staff resources necessary to review the Mapping Products and to distribute and install the products for NI-ROC members.

III.

SCOPE OF SERVICES

The scope of services to be performed or procured pursuant to this Agreement shall include obtaining aerial photography for portions of Douglas, Lancaster, Sarpy and Washington Counties in Nebraska and Pottawattamie County in Iowa. The Contractor will produce digital orthophotos, oblique imaging and other digital mapping products, as further specified in the Contract between MAPA and Pictometry, Inc., within the mapping area. Specific deliverables to Sarpy County shall include: 3 inch color orthophoto tiles (countywide), 3 inch color orthophoto mosaic (MrSID), and Pictometry Connect (100 users).

IV. METHODS AND PROCEDURE

The work program developed by the Steering Committee shall be performed by Pictometry, Inc., who is recognized to have expertise in the field of this endeavor. MAPA shall enter into a contract with Pictometry, Inc. for completion of the contemplated work and consistent with the terms of this Agreement. MAPA's contract with Pictometry, Inc. will be reviewed and revised after MAPA and the NI-ROC members have executed respective Agreements. After completion of the Project by Pictometry, Inc. each party to this Agreement shall receive a copy of the Digital Mapping Products which may be used for whatever purpose they desire.

V. FEES, RECORDS, PAYMENT

MAPA shall make payment in response to the billings by Pictometry, Inc.

Pictometry, Inc. shall provide regular progress reports which shall be available to all NI-ROC members via the internet. An account of Project billings and payments by MAPA shall be made available to NI-ROC members upon request.

Sarpy County shall pay MAPA a total amount of \$221,208.00 in NI-ROC funding. Payments will be made in four equal annual installments of on or before July 1 of each of the years 2020,2021, 2022, and 2023 or by an accelerated method as mutually agreed upon by both parties. Payment will be made within 30 days of receipt of bill. Sarpy County shall be permitted to seek separate Interlocal Agreements with its cities for reimbursement of a portion of its total payment amount to MAPA. Should other agencies determine that they will benefit from the Project and wish to share in the use of any of the products obtained under this Agreement, the payment amount required for Sarpy County shall be reduced proportionately in relation to the payments of such outside agencies.

VI.

FUTURE PROJECTS

MAPA, on behalf of the jurisdictions of NI-ROC, has entered into a multi-year agreement with Pictometry, Inc for the purpose of obtaining fixed pricing for up to 3 flights scheduled in 2018, 2020 and 2022. Sarpy County shall participate in this project and not procure aerial photography services, including digital orthophotos, oblique imaging, and other digital mapping products, outside of this agreement for the years 2020 and 2022. In the event that Sarpy County is unable to participate in such future projects in 2020 and 2022 due to lack of budgetary resources, Sarpy County shall communicate such inability in writing to the Project Manager prior to image capture.

VII.

ADMINISTRATION

Administration of the Project shall be the responsibility of MAPA. The Steering Committee shall review payment decisions made by MAPA before payment is made to Pictometry, Inc. Payment may be withheld if, in the opinion of the Steering Committee, Pictometry, Inc. has not properly performed or documented the services for which the billing has been made, or if said services are not within the approved scope of services.

VIII.

DURATION

This Agreement shall remain in full force and effective until which time the payment schedule in Section V has been fulfilled.

IX. NON-DISCRIMINATION

The parties to this Agreement shall not, in the performance of this Agreement discriminate or permit discrimination in violation of federal or state laws or local ordinances because of race, color, sex, age, disability, political or religious opinions, affiliations or national origin.

Х.

APPLICABLE LAW

Parties to this Agreement shall conform with all existing and applicable local ordinances, resolutions, state and local laws, federal laws, and all existing and applicable rules and regulations. Nebraska law will govern the terms and the performance under this Agreement.

XI.

STRICT COMPLIANCE

All provisions of this Agreement and each and every document that shall be attached shall be strictly complied with as written, and no substitution or change shall be made except upon written direction from an authorized representative.

XII.

MERGER

This Agreement shall not be merged into any other oral or written contract, lease or deed of any type. This is the complete and full agreement of the parties.

XIII.

MODIFICATION

This Agreement contains the entire agreement of the parties. No representations were made or relied upon by either party other than those that are expressly set forth herein. No agent, employee or other representative of either party is empowered to alter any of the terms hereof unless done in writing and signed by an authorized officer of the respective parties.

IX.

SAVINGS CLAUSE

It is understood and agreed by all parties hereto that if any part, term, condition, or provision of this Agreement is held to be illegal or in conflict with any law of the State of Nebraska or of the United States, the validity of the remaining parts, terms conditions, or provisions shall not be affected, and the rights and obligations of the parties shall be construed and enforced as if the Agreement did not contain the particular part, term, condition, or provisions held to invalid.

In WITNESSETH WHEREOF, the parties hereto have caused this instrument to be signed and sealed by their duly authorized representative.

OMAHA-COUNCIL BLUFFS METROPOLITAN AREA PLANNING AGENCY	ATTEST:
BY:Executive Director Date	BY:Date
PRINT NAME	_ PRINT NAME
SARPY COUNTY	ATTEST:
BY:Date	BY:Date
Position	_
PRINT NAME	_ PRINT NAME

Person Traveling :		MAPA	Board	Member #1		
Dates of Travel:		February 9 - 12, 2020				
Departure Time:	6:00 a.r	n. Ret	urn Tir	ne:	10:00 p.m.	
Traveling to :		Wc	ishing	ton, D.C.		
Purpose:		NARC Nation	al Cor	nference of Re	gions	
Coding:		28000-01 19NDOT02				
Block Rate Deadline:		Unknown				
# Traveling:			6	6		
Estimated Travel Expens	ses:					
	\$600.00	Transp. Fares	\$10	0.00	Parking \$50.00	
	\$350.00	Auto Rental	1 -		Other \$50.00	
MAPA Vehicle Mile	es 10	Personal Veh	icle N	1iles		
MAPA Vehicle Milec	ige \$5.45	Personal Vehic	le Mil	eage \$0.00	D Rate \$0.545	
Per Diem: Start Do	ау	Between Days	х	# of days	End Day	
Day's Max. \$57.00	C	\$76.00			\$57.00	
Breakfast \$13.50)	\$18.00	х	2	\$13.50	
Lunch \$14.23	5	\$19.00	х	2	\$14.25	
Dinner \$25.50)	\$34.00	х	2	\$25.50	
Incidental \$3.75	i	\$5.00	х	2	\$3.75	
Meals &						
Incidental	2	*- / 00		0	457.00	
Total \$57.00		\$76.00	Х	2	\$57.00	
Lodging \$249.0	0	\$249.00	х	2		
Taxes &						
Fees on	2	¢ (0,00		0		
Lodging \$49.80	J	\$49.80	Х	2		
Deduc	tion for Meals P	rovided at Confere	ences			
Total Lodging \$89	96.40	Total Meals an	id Inci	identals	\$266.00	
· · · · · · · · · · · · · · · · · · ·						
Total Estimated Travel B	Expenses:			\$2,317.85		
Date Submitted:	by					
		Employee Travelin	g			
Date Approved:	by		-			
		Department Direct	tor			
Date Approved:	by					
		Executive Director				
Date Approved:	by					
		Finance Committe	e Ch	air/Member ((if amount is over \$1000)	
Date Approved:	by					
		Board of Directors	Chair	/Member (if	f amount is over \$2000)	

- * If travel is outside the MAPA five-county region Travel Authorizations are to be approved in advance.
- * Attach meeting/conference information to this form prior to submission.
- * Receipts and the Travel Reconciliation Form are to be submitted upon your return along with a copy of the approved Travel Authorization form. If you need reimbursed you will also need to fill out and include the Expense Reimbursement Form.
- * Detailed meal receipts itemizing all food and drink must be obtained from vendor. A credit card receipt alone is not sufficient documentation.
- * Seat upgrade fees are not an allowable expense and will be at your own expense.
- * Meals provided at conferences need to be deducted from per diem table.
- * Alcohol is not allowable and will be at your own expense.
- * Tip Maximum is 20% of <u>before tax</u> subtotal.
- * Lodging & Registration that exceed the discounted rate for block conference may be at your own expense if request was made after the deadline.
- * Breakfast is allowable if you are required to leave before 6:30 AM or on overnight travel (stayed away previous night).
- * Lunch is allowable on overnight travel, if you are required to leave before 11:00 AM or return after 2:00 PM.
- * Dinner is allowable on overnight travel, if you are required to leave before 5:00 PM or return after 7:00 PM.
- * Meals are not reimbursable if the employee eats within 20 miles of Omaha, unless during training or a business meeting is taking place during the meal.
- * Personal Mileage is eligible for reimbursement if MAPA vehicles are not available. If a vehicle is not available for each trip, staff members are responsible to ensure that agency vehicles are used for the longest trips.

Person Tra	veling :		MAPA	Boarc	Member #2		
Dates of	f Travel:	February 9 - 12, 2020					
Departur	re Time: 6	5:00 a.i	m. Ret	urn Tii	me:	10:00 p.m.	
Trave	ling to :		Wc	ishing	gton, D.C.		
P	urpose:		NARC Nationa	al Coi	nference of Re	gions	
	Coding:	28000-01 19NDOT02					
Block Rate De	eadline:			Unkr	nown		
# Tro	aveling:	6					
	ivel Expenses: stration \$600.00		Transp. Fares	\$10	0.00	Parking \$50.00	
Kegi	Flights \$350.00	-	Auto Rental	ψιC		Other \$50.00	
MAPA V	ehicle Miles	10	Personal Veh	icle N	Ailes		
		5.45	Personal Vehic			0 Rate \$0.545	
Per Diem:	Start Day		Between Days	х	# of days	End Day	
Day's Max.	\$57.00		\$76.00			\$57.00	
Breakfast	\$13.50	-	\$18.00	х	2	\$13.50	
Lunch	\$14.25	-	\$19.00	х	2	\$14.25	
Dinner	\$25.50	-	\$34.00	х	2	\$25.50	
Incidental	\$3.75	-	\$5.00	х	2	\$3.75	
Meals & Incidental Total	\$57.00		\$76.00	x	2	\$57.00	
Lodging	\$249.00		\$249.00	х	2		
Taxes & Fees on Lodging	\$49.80		\$49.80	х	2		
	Deduction for N	1eals F	Provided at Confere	ences			
Total Lodgin	g\$896.40		Total Meals an	id Inc	identals	\$266.00	
Total Estimat	ed Travel Expenses:				\$2,317.85		
Date Submitted:		by					
Date Approved:		by	Employee Travelin	<u> </u>			
Date Approved:		by	Department Direct				
Date Approved:		by	Executive Director			/// \$1000	
Date Approved:		by				(if amount is over \$1000)	
			Board of Directors	Chai	r/Member (it	f amount is over \$2000)	

- * If travel is outside the MAPA five-county region Travel Authorizations are to be approved in advance.
- * Attach meeting/conference information to this form prior to submission.
- * Receipts and the Travel Reconciliation Form are to be submitted upon your return along with a copy of the approved Travel Authorization form. If you need reimbursed you will also need to fill out and include the Expense Reimbursement Form.
- * Detailed meal receipts itemizing all food and drink must be obtained from vendor. A credit card receipt alone is not sufficient documentation.
- * Seat upgrade fees are not an allowable expense and will be at your own expense.
- * Meals provided at conferences need to be deducted from per diem table.
- * Alcohol is not allowable and will be at your own expense.
- * Tip Maximum is 20% of <u>before tax</u> subtotal.
- * Lodging & Registration that exceed the discounted rate for block conference may be at your own expense if request was made after the deadline.
- * Breakfast is allowable if you are required to leave before 6:30 AM or on overnight travel (stayed away previous night).
- * Lunch is allowable on overnight travel, if you are required to leave before 11:00 AM or return after 2:00 PM.
- * Dinner is allowable on overnight travel, if you are required to leave before 5:00 PM or return after 7:00 PM.
- * Meals are not reimbursable if the employee eats within 20 miles of Omaha, unless during training or a business meeting is taking place during the meal.
- * Personal Mileage is eligible for reimbursement if MAPA vehicles are not available. If a vehicle is not available for each trip, staff members are responsible to ensure that agency vehicles are used for the longest trips.

Person Tro	aveling :		MAPA	Boarc	d Member #3	
Dates o	f Travel:		Febr	uary 9	9 - 12, 2020	
Departu	re Time: d	5:00 a.	m. Ret	Jrn Tii	me:	10:00 p.m.
Trave	eling to :		Wc	Ishing	gton, D.C.	
P	Purpose:	NARC National Conference of Regions				
	Coding:	28000-01 19NDOT02				
Block Rate De	eadline:			Unkr	nown	
# Tro	aveling:				6	
	avel Expenses: istration \$600.00		Transp. Fares	\$10	0.00	Parking \$50.00
0	Flights \$350.00	_	Auto Rental			Other \$50.00
MAPA V	ehicle Miles	10	Personal Veh	icle M	Ailes	
		5.45	Personal Vehic			0 Rate \$0.545
			_			
Per Diem:	Start Day	_	Between Days	х	# of days	End Day
Day's Max.	\$57.00	_	\$76.00			\$57.00
Breakfast	\$13.50	_	\$18.00	х	2	\$13.50
Lunch	\$14.25	_	\$19.00	Х	2	\$14.25
Dinner	\$25.50	_	\$34.00	х	2	\$25.50
Incidental	\$3.75		\$5.00	х	2	\$3.75
Meals & Incidental						
Total	\$57.00	_	\$76.00	Х	2	\$57.00
Lodging	\$249.00	_	\$249.00	Х	2	
Taxes & Fees on						
Lodging	\$49.80	_	\$49.80	х	2	
	Deduction for N	Aeals F	Provided at Confere	nces		
Total Lodgin	9 \$896.40		Total Meals an	d Inc	identals	\$266.00
Total Estimat	ted Travel Expenses	:			\$2,317.85	
Date Submitted	:	by				
Date Approved	:	by	Employee Travelin	g		
Date Approved	:	Department Director by				
Date Approved	:	by	Executive Director			
Date Approved		by				(if amount is over \$1000)
Board of Directors Chair/Member (if amount is over \$2000)					r/Member (it	f amount is over \$2000)

- * If travel is outside the MAPA five-county region Travel Authorizations are to be approved in advance.
- * Attach meeting/conference information to this form prior to submission.
- * Receipts and the Travel Reconciliation Form are to be submitted upon your return along with a copy of the approved Travel Authorization form. If you need reimbursed you will also need to fill out and include the Expense Reimbursement Form.
- * Detailed meal receipts itemizing all food and drink must be obtained from vendor. A credit card receipt alone is not sufficient documentation.
- * Seat upgrade fees are not an allowable expense and will be at your own expense.
- * Meals provided at conferences need to be deducted from per diem table.
- * Alcohol is not allowable and will be at your own expense.
- * Tip Maximum is 20% of <u>before tax</u> subtotal.
- * Lodging & Registration that exceed the discounted rate for block conference may be at your own expense if request was made after the deadline.
- * Breakfast is allowable if you are required to leave before 6:30 AM or on overnight travel (stayed away previous night).
- * Lunch is allowable on overnight travel, if you are required to leave before 11:00 AM or return after 2:00 PM.
- * Dinner is allowable on overnight travel, if you are required to leave before 5:00 PM or return after 7:00 PM.
- * Meals are not reimbursable if the employee eats within 20 miles of Omaha, unless during training or a business meeting is taking place during the meal.
- * Personal Mileage is eligible for reimbursement if MAPA vehicles are not available. If a vehicle is not available for each trip, staff members are responsible to ensure that agency vehicles are used for the longest trips.

Person Traveling :		MAPA	Board	Member #4		
Dates of Travel:		February 9 - 12, 2020				
Departure Time:	6:00 a.r	m. Ret	urn Tir	ne:	10:00 p.m.	
Traveling to :		Wc	ashing	ton, D.C.		
Purpose:		NARC Nation	al Cor	nference of Re	gions	
Coding:		28000-01 19NDOT02				
Block Rate Deadline:		Unknown				
# Traveling:			e	6		
Estimated Travel Expens	ses:					
	\$600.00	Transp. Fares	\$10	0.00	Parking \$50.	00
	\$350.00	Auto Rental			Other \$50.	
MAPA Vehicle Mile	es 10	Personal Veh	icle N	1iles		
MAPA Vehicle Milec	ige \$5.45	Personal Vehic	le Mil	eage \$0.00	0 Rate	\$0.545
Per Diem: Start Do	ау	Between Days	х	# of days	End [Day
Day's Max. \$57.00		\$76.00	-	,	\$57.	
Breakfast \$13.50)	\$18.00	х	2	\$13.	50
Lunch \$14.2		\$19.00	х	2	\$14.	25
Dinner \$25.50		\$34.00	х	2	\$25.	50
Incidental \$3.75		\$5.00	х	2	\$3.7	75
Meals &						
Incidental						
Total \$57.00	C	\$76.00	х	2	\$57.	00
Lodging \$249.0	0	\$249.00	х	2		
Taxes &						
Fees on						
Lodging \$49.80	C	\$49.80	х	2		
Deduc	tion for Meals P	rovided at Confere	ences			
Total Lodging \$89	96.40	Total Meals ar	nd Inci	identals	\$266.00	
••••••••••••••••••••••••••••••••••••••					4200100	
Total Estimated Travel E	Expenses:			\$2,317.85		
Date Submitted:	by					
		Employee Travelin	g			
Date Approved:	by		-			
		Department Direc	tor			
Date Approved:	by					
		Executive Director				
Date Approved:	by					
		Finance Committe	e Cho	air/Member ((if amount is over	\$1000)
Date Approved:	by					
		Board of Directors	Chair	/Member (i	f amount is over \$	2000)

- * If travel is outside the MAPA five-county region Travel Authorizations are to be approved in advance.
- * Attach meeting/conference information to this form prior to submission.
- * Receipts and the Travel Reconciliation Form are to be submitted upon your return along with a copy of the approved Travel Authorization form. If you need reimbursed you will also need to fill out and include the Expense Reimbursement Form.
- * Detailed meal receipts itemizing all food and drink must be obtained from vendor. A credit card receipt alone is not sufficient documentation.
- * Seat upgrade fees are not an allowable expense and will be at your own expense.
- * Meals provided at conferences need to be deducted from per diem table.
- * Alcohol is not allowable and will be at your own expense.
- * Tip Maximum is 20% of <u>before tax</u> subtotal.
- * Lodging & Registration that exceed the discounted rate for block conference may be at your own expense if request was made after the deadline.
- * Breakfast is allowable if you are required to leave before 6:30 AM or on overnight travel (stayed away previous night).
- * Lunch is allowable on overnight travel, if you are required to leave before 11:00 AM or return after 2:00 PM.
- * Dinner is allowable on overnight travel, if you are required to leave before 5:00 PM or return after 7:00 PM.
- * Meals are not reimbursable if the employee eats within 20 miles of Omaha, unless during training or a business meeting is taking place during the meal.
- * Personal Mileage is eligible for reimbursement if MAPA vehicles are not available. If a vehicle is not available for each trip, staff members are responsible to ensure that agency vehicles are used for the longest trips.

Person Trav	veling :			Greg	Youell	
Dates of	Travel:	February 9 - 12, 2020				
Departure	e Time:	6:00 a.	m. Ret	urn Tii	me:	10:00 p.m.
Travel	ing to :		Wo	ashing	iton, D.C.	
Pu	Jrpose:	NARC National Conference of Regions				
C	Coding:	28000-01 19NDOT02				
Block Rate De	adline:	Unknown				
# Tra	iveling:				6	
Estimated Trav	vel Expenses:					
	stration \$600.00		Transp. Fares	\$10	0.00	Parking \$50.00
-	Flights \$350.00	_	Auto Rental			Other \$50.00
MAPA Ve	ehicle Miles	10	Personal Veh	icle N	Ailes	
MAPA Veh	nicle Mileage \$	5.45	Personal Vehic	cle Mi	leage \$0.0	0 Rate \$0.545
Per Diem:	Start Day		Between Days	х	# of days	End Day
Day's Max.	\$57.00	-	\$76.00			\$57.00
Breakfast	\$13.50		\$18.00	х	2	\$13.50
Lunch	\$14.25	_	\$19.00	х	2	\$14.25
Dinner	\$25.50	_	\$34.00	х	2	\$25.50
Incidental	\$3.75	_	\$5.00	х	2	\$3.75
Meals &						
Incidental Total	\$57.00		\$76.00	х	2	\$57.00
Lodging	\$249.00		\$249.00	x	2	407.00
Taxes &	φ217.00	-	φ2 17.00	~	2	
Fees on						
Lodging	\$49.80		\$49.80	х	2	
	Deduction for <i>I</i>	– Neals F	Provided at Confere	ences		
Total Lodging	g \$896.40		Total Meals ar	nd Inc	identals	\$266.00
Total Loaging	φ <u></u> φυνοι.το					\$200.00
Total Estimate	ed Travel Expenses	:			\$2,317.85	
Date Submitted:		by				
Date Approved:		by	Employee Travelin	g		
2 310 7 00100.		_ ~,	Department Direc	tor		
Date Approved:		by				
			Executive Director			
Date Approved:		by				
			Finance Committe	e Ch	air/Member	(if amount is over \$1000)
Date Approved:		by		<u>.</u>		
			Board of Directors	Chai	r/Member (i	f amount is over \$2000)

- * If travel is outside the MAPA five-county region Travel Authorizations are to be approved in advance.
- * Attach meeting/conference information to this form prior to submission.
- * Receipts and the Travel Reconciliation Form are to be submitted upon your return along with a copy of the approved Travel Authorization form. If you need reimbursed you will also need to fill out and include the Expense Reimbursement Form.
- * Detailed meal receipts itemizing all food and drink must be obtained from vendor. A credit card receipt alone is not sufficient documentation.
- * Seat upgrade fees are not an allowable expense and will be at your own expense.
- * Meals provided at conferences need to be deducted from per diem table.
- * Alcohol is not allowable and will be at your own expense.
- * Tip Maximum is 20% of <u>before tax</u> subtotal.
- * Lodging & Registration that exceed the discounted rate for block conference may be at your own expense if request was made after the deadline.
- * Breakfast is allowable if you are required to leave before 6:30 AM or on overnight travel (stayed away previous night).
- * Lunch is allowable on overnight travel, if you are required to leave before 11:00 AM or return after 2:00 PM.
- * Dinner is allowable on overnight travel, if you are required to leave before 5:00 PM or return after 7:00 PM.
- * Meals are not reimbursable if the employee eats within 20 miles of Omaha, unless during training or a business meeting is taking place during the meal.
- * Personal Mileage is eligible for reimbursement if MAPA vehicles are not available. If a vehicle is not available for each trip, staff members are responsible to ensure that agency vehicles are used for the longest trips.

Person Tra	veling :		MAPA	Staff	Member #2	
Dates of	f Travel:	February 9 - 12, 2020				
Departur	re Time: d	5:00 a.i	m. Ret	urn Tii	me:	10:00 p.m.
Trave	ling to :		Wc	ishing	gton, D.C.	
P	urpose:	NARC National Conference of Regions				
	Coding:	28000-01 19NDOT02				
Block Rate De				Unkr	nown	
# Tro	aveling:				6	
Estimated Tra Regi	ivel Expenses: stration \$600.00		Transp. Fares	\$1C	0.00	Parking \$50.00
-	Flights \$350.00	-	Auto Rental			Other \$50.00
		-	-			
MAPA Ve	ehicle Miles	10	Personal Veh	icle N	Ailes	
MAPA Veł	nicle Mileage \$	5.45	Personal Vehic	le Mi	leage \$0.00	0 Rate \$0.545
Per Diem:	Start Day		Between Days	х	# of days	End Day
Day's Max.	\$57.00		\$76.00			\$57.00
Breakfast	\$13.50		\$18.00	х	2	\$13.50
Lunch	\$14.25		\$19.00	х	2	\$14.25
Dinner	\$25.50		\$34.00	х	2	\$25.50
Incidental	\$3.75	-	\$5.00	х	2	\$3.75
Meals & Incidental Total	\$57.00		\$76.00	x	2	\$57.00
Lodging	\$249.00	_	\$249.00	х	2	
Taxes & Fees on Lodging	\$49.80		\$49.80	х	2	
Lodging	ψ+7.00	-	ψτ7.00	~	2	
	Deduction for N	Aeals F	Provided at Confere	ences		
Total Lodging	g \$896.40		Total Meals an	id Inc	identals	\$266.00
Total Estimat	ed Travel Expenses	:			\$2,317.85	
Date Submitted:		by				
Date Approved:		by	Employee Travelin	<u> </u>		
Date Approved:		by	Department Direc			
Date Approved:		by	Executive Director			
Date Approved:		by				(if amount is over \$1000)
			Board of Directors	Chai	r/Member (it	f amount is over \$2000)

- * If travel is outside the MAPA five-county region Travel Authorizations are to be approved in advance.
- * Attach meeting/conference information to this form prior to submission.
- * Receipts and the Travel Reconciliation Form are to be submitted upon your return along with a copy of the approved Travel Authorization form. If you need reimbursed you will also need to fill out and include the Expense Reimbursement Form.
- * Detailed meal receipts itemizing all food and drink must be obtained from vendor. A credit card receipt alone is not sufficient documentation.
- * Seat upgrade fees are not an allowable expense and will be at your own expense.
- * Meals provided at conferences need to be deducted from per diem table.
- * Alcohol is not allowable and will be at your own expense.
- * Tip Maximum is 20% of <u>before tax</u> subtotal.
- * Lodging & Registration that exceed the discounted rate for block conference may be at your own expense if request was made after the deadline.
- * Breakfast is allowable if you are required to leave before 6:30 AM or on overnight travel (stayed away previous night).
- * Lunch is allowable on overnight travel, if you are required to leave before 11:00 AM or return after 2:00 PM.
- * Dinner is allowable on overnight travel, if you are required to leave before 5:00 PM or return after 7:00 PM.
- * Meals are not reimbursable if the employee eats within 20 miles of Omaha, unless during training or a business meeting is taking place during the meal.
- * Personal Mileage is eligible for reimbursement if MAPA vehicles are not available. If a vehicle is not available for each trip, staff members are responsible to ensure that agency vehicles are used for the longest trips.

Person Tro	aveling :		MAPA	Staff	Member #3	
Dates c	of Travel:	February 9 - 12, 2020				
Departu	ıre Time:	6:00 a.	m. Ret	urn Ti	me:	10:00 p.m.
Trave	eling to :		Wo	ishing	gton, D.C.	
F	Purpose:	NARC National Conference of Regions				
	Coding:	28000-01 19NDOT02				
Block Rate D				Unkı	nown	
# Tr	aveling:				6	
	avel Expenses: jistration \$600.00		Transp. Fares	\$1C	0.00	Parking \$50.00
-	Flights \$350.00	_	Auto Rental			Other \$50.00
		_	-			
MAPA V	/ehicle Miles	10	Personal Veh	icle M	Ailes	
MAPA Ve	ehicle Mileage \$	5.45	Personal Vehic	le Mi	leage \$0.0	0 Rate \$0.545
Per Diem:	Start Day		Between Days	х	# of days	End Day
Day's Max.	\$57.00		\$76.00			\$57.00
Breakfast	\$13.50		\$18.00	х	2	\$13.50
Lunch	\$14.25		\$19.00	х	2	\$14.25
Dinner	\$25.50		\$34.00	х	2	\$25.50
Incidental	\$3.75		\$5.00	х	2	\$3.75
Meals & Incidental Total	\$57.00		\$76.00	x	2	\$57.00
Lodging	\$249.00	_	\$249.00	х	2	
Taxes & Fees on						
Lodging	\$49.80	_	\$49.80	х	2	
	Deduction for N	Meals F	Provided at Confere	ences		
Total Lodgir	ng \$896.40	-	Total Meals ar	id Inc	identals	\$266.00
Total Estima	ted Travel Expenses	:			\$2,317.85	
Date Submitted	1:	_ by				
Date Approvec	1:	by	Employee Travelin	<u> </u>		
Date Approvec	1:	by	Department Direc	tor		
Date Approvec	l:	by	Executive Director			
Date Approved	l:	by				(if amount is over \$1000)
			Board of Directors	Cnai	r/memper (i	f amount is over \$2000)

- * If travel is outside the MAPA five-county region Travel Authorizations are to be approved in advance.
- * Attach meeting/conference information to this form prior to submission.
- * Receipts and the Travel Reconciliation Form are to be submitted upon your return along with a copy of the approved Travel Authorization form. If you need reimbursed you will also need to fill out and include the Expense Reimbursement Form.
- * Detailed meal receipts itemizing all food and drink must be obtained from vendor. A credit card receipt alone is not sufficient documentation.
- * Seat upgrade fees are not an allowable expense and will be at your own expense.
- * Meals provided at conferences need to be deducted from per diem table.
- * Alcohol is not allowable and will be at your own expense.
- * Tip Maximum is 20% of <u>before tax</u> subtotal.
- * Lodging & Registration that exceed the discounted rate for block conference may be at your own expense if request was made after the deadline.
- * Breakfast is allowable if you are required to leave before 6:30 AM or on overnight travel (stayed away previous night).
- * Lunch is allowable on overnight travel, if you are required to leave before 11:00 AM or return after 2:00 PM.
- * Dinner is allowable on overnight travel, if you are required to leave before 5:00 PM or return after 7:00 PM.
- * Meals are not reimbursable if the employee eats within 20 miles of Omaha, unless during training or a business meeting is taking place during the meal.
- * Personal Mileage is eligible for reimbursement if MAPA vehicles are not available. If a vehicle is not available for each trip, staff members are responsible to ensure that agency vehicles are used for the longest trips.

CALENDAR MEETING DATES – 2020

Board of Directors (Thursdays - 1:30 p.m.)

Finance Committee (Wednesdays - 8:30 a.m.)

January 23 February 27 March 26 April 23 May 28 June 25 July 23 August 27 September 24 October 22 November - No Meeting December 10

TTAC (Fridays - 10:00 a.m.)

January 17 February 21 March 20 April 17 May 15 June 19 July 17 August 21 September 18 October 16 November - No Meeting December 4

<u>Holidays</u>

New Year's Day Martin Luther King Birthday President's Day Memorial Day Independence Day Labor Day Columbus Day Veteran's Day Thanksgiving Day Friday after Thanksgiving Christmas Eve Christmas Day Floating Holiday

January 1 January 20 February 17 May 25 July 4 September 7 October 12 November 11 November 26 November 27 December 24 – close at noon December 25 with Approval of Supervisor

January 15 February 19 March 18 April 15 May 20 June 17 July 15 August 19 September 16 October 21 November – No Meeting December 2

Council of Officials (Wednesdays)

March 11 June 18 October 7 Annual Meeting - Cass December 10

RPA (Wednesdays - 11:00 a.m.)

January 8 February 12 March 11 April 8 May 13 June 10 July 8 August 12 September 9 October 14 November 18 December 9

Coordinated Transit Committee

(Wednesdays - 10:30 a.m.)

January 15 February 19 March 18 April 15 May 20 June 17 July 15 August 19 September 16 October 21 November 18 December – No Meeting

<u>**RPAC</u>** (1st Friday – 10:00 a.m.)</u>

February 7 April 3 June 5 August 7 October 2 December 3 *Thursday instead of Friday due to conflicting TTAC meeting

MAPA TIP Fee Report

Federal Fiscal Years 2019 & 2020

FY2019 TIP Fee Totals

Lead Agency	STBG/TAP Programmed	TIP Fee Collected
Bellevue	\$8,284,440	\$82,844
Bennington	\$113,000	\$1,130
Council Bluffs	\$3,225,400	\$32,254
Douglas	\$2,688,000	\$26,880
La Vista	\$172,760	\$1,727
Omaha	\$9,577,280	\$95,772
Total	\$24,820,880	\$240,607

FY2020 TIP Fee Projections

Lead Agency	STBG/TAP Programmed	TIP Fee Estimate
Bellevue	\$13,117,340	\$117,970
Bennington	\$3,304,000	\$33,040
Council Bluffs	\$2,765,000	\$27,650
Douglas	\$29,144,000	\$195,720
Gretna	\$150,920	\$1,510
La Vista	\$40,000	\$400
Omaha	\$6,835,000	\$68,350
PMRNRD	\$180,000	\$1,800
Pottawattamie	\$238,700	\$2,390
Total	\$55,774,960	\$448,830